Randomized Sampling-based Motion Planning Methods

Jan Faigl

Department of Computer Science Faculty of Electrical Engineering Czech Technical University in Prague

Lecture 08

Robotic Exploration and Data Collection Planning



Jan Faigl, 2022

Overview of the Lecture

■ Part 1 - Randomized Sampling-based Motion Planning Methods

■ Part 2 – Optimal Sampling-based Motion Planning Methods

Sampling-Based Methods Probabilistic Road Map (PRM)

Optimal Motion Planners

Multi-Goal Motion Planning

Rapidly Exploring Random Tree (RRT)

 Rapidly-exploring Random Graph (RRG) Informed Sampling-based Methods

Part 3 – Multi-Goal Motion Planning (MGMP)

Physical Orienteering Problem (POP)

Characteristics

Probabilistic Road Map (PRM)

Sampling-Based Methods

(Randomized) Sampling-based Motion Planning

- It uses an explicit representation of the obstacles in *C-space*.
- A "black-box" function is used to evaluate if a configuration q is a collision-free using geometrical models of the objects (robot and environment).
- 2D or 3D shapes of the robot and environment can be represented as sets of triangles - tesselated models.
- Collision test is then a test of for the intersection of the triangles.
- Collision free configurations form a discrete representation of C_{free}



A collision test library RAPID http://gamma.cs.unc.edu/OBB/

- Configurations in C_{free} can be sampled randomly and connected to a (**probabilistic**) roadmap.
- Rather than the full completeness they provide probabilistic completeness or resolution com-It is probabilisticaly complete if for increasing number of samples, an admissible solution would be found (if exists).



Sampling-Based Methods

Probabilistic Road Map (PRM)

Rapidly Exploring Random Tree (RRT)

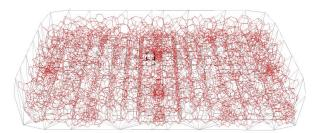
Part I

Part 1 – Sampling-based Motion Planning

Probabilistic Roadmaps

A discrete representation of the continuous C-space generated by randomly sampled configurations in C_{free} that are connected into a graph.

- Nodes of the graph represent admissible configurations of the robot.
- Edges represent a feasible path (trajectory) between the particular configurations.



Having the graph, the final path (trajectory) can be found by a graph search technique.



6 / 72 Jan Faigl, 2022

Sampling-Based Methods

Jan Faigl, 2022

Probabilistic Road Map (PRM)

Rapidly Exploring Random Tree (RRT)

Probabilistic Roadmap Strategies

Multi-Query strategy is to create a roadmap that can be used for several queries.

- Generate a single roadmap that is then used for repeated planning queries.
- An representative technique is Probabilistic RoadMap (PRM).

Kavraki, L., Svestka, P., Latombe, J.-C., Overmars, M. H.B: Probabilistic Roadmaps for Path Planning in sional Configuration Spaces, IEEE Transactions on Robotics, 12(4):566-580, 1996.

Hsu, D., Latombe, J.-C., Kurniawati, H.: On the Probabilistic Foundations of Probabilistic Roadmap Plai The International Journal of Robotics Research, 25(7):627-643, 2006

Single-Query strategy is an incremental approach.

- For each planning problem, it constructs a new roadmap to characterize the subspace of C-space that is relevant to the problem.
 - Rapidly-exploring Random Tree RRT;

LaValle, 1998

Expansive-Space Tree – EST;

Hsu et al., 1997

Sampling-based Roadmap of Trees – SRT.

A combination of multiple-query and single-query approaches.



Incremental Sampling and Searching

- Single query sampling-based algorithms incrementally create a search graph (roadmap).
 - 1. Initialization G(V, E) an undirected search graph, V may contain q_{start} , q_{goal} and/or other points in \mathcal{C}_{free} .
 - 2. Vertex selection method choose a vertex $q_{cur} \in V$ for the expansion.
 - 3. Local planning method for some $q_{new} \in \mathcal{C}_{free}$, attempt to construct a path $\tau: [0,1] \to$ \mathcal{C}_{free} such that $\tau(0)=q_{cur}$ and $\tau(1)=q_{new}$, τ must be checked to ensure it is collision free
 - If τ is not a collision-free, go to Step 2.
 - 4. Insert an edge in the graph Insert τ into E as an edge from q_{cur} to q_{new} and insert q_{new} to V if $q_{new} \notin V$.
 - 5. Check for a solution Determine if G encodes a solution by using a single search tree or graph search technique.
 - 6. Repeat Step 2 iterate unless a solution has been found or a termination condition is satisfied.

LaValle, S. M.: Planning Algorithms (2006), Chapter 5.4



REDCP - Lecture 08: Sampling-based Motion Plan

Rapidly Exploring Random Tree (RRT

Sampling-Based Methods

Probabilistic Road Map (PRM)

Multi-Query Strategy

Build a roadmap (graph) representing the environment.

- 1. Learning phase
 - 1.1 Sample *n* points in C_{free} .
 - 1.2 Connect the random configurations using a local planner.
- 2. Query phase
 - 2.1 Connect start and goal configurations with the PRM.
 - t Using a local planner.
 - 2.2 Use the graph search to find the path.



Jan Faigl, 2022

Probabilistic Roadmaps for Path Planning in High Dimensional Configuration Spaces Lydia E. Kavraki and Petr Svestka and Jean-Claude Latombe and Mark H. Overmars, IEEE Transactions on Robotics and Automation, 12(4):566-580, 1996.

First planner that demonstrates ability to solve general planning problems in more than 4-5 dimensions.



Jan Faigl, 2022

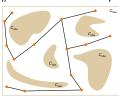
REDCP - Lecture 08: Sampling-based Motion Planning

PRM Construction

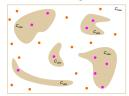
#1 Given problem domain



#4 Connected roadmap



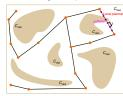
#2 Random configuration



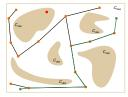
#5 Query configurations



#3 Connecting samples



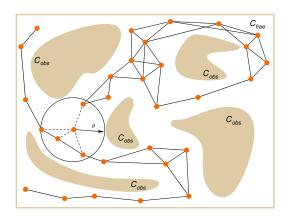
#6 Final found path





Practical PRM

- Incremental construction.
- Connect nodes in a radius r.
- Local planner tests collisions up to selected resolution δ .
- Path can be found by Diikstra's algorithm.



What are the properties of the PRM algorithm?



We need a couple of more formalisms.

Jan Faigl, 2022

Probabilistic Road Map (PRM)

REDCP - Lecture 08: Sampling-based Motion Planning

Rapidly Exploring Random Tree (RRT)

Jan Faigl, 2022 Sampling-Based Methods

Probabilistic Road Map (PRM)

Characteristics

REDCP - Lecture 08: Sampling-based Motion Planning

Rapidly Exploring Random Tree (RRT)

Path Planning Problem Formulation

Path planning problem can be defined by a triplet

$$\mathcal{P} = (\mathcal{C}_{free}, q_{init}, \mathcal{Q}_{goal}), \text{ where }$$

• $C_{free} = cl(C \setminus C_{obs}), C = (0, 1)^d, \text{ for } d \in \mathbb{N}, d \geq 2;$

(scaling)

- $q_{init} \in \mathcal{C}_{free}$ is the initial configuration (condition);
- Q_{goal} is the goal region defined as an open subspace of C_{free} .
- Function $\pi: [0,1] \to \mathbb{R}^d$ of bounded variation is called:
 - path if it is continuous;
 - **collision-free path** if it is a path and $\pi(\tau) \in \mathcal{C}_{free}$ for $\tau \in [0,1]$;
 - feasible if it is a collision-free path, and $\pi(0) = q_{init}$ and $\pi(1) \in cl(\mathcal{Q}_{goal})$.
- A function π with total variation $\mathsf{TV}(\pi) < \infty$ is said to have bounded variation, where $\mathsf{TV}(\pi)$ is the total variation

$$\mathsf{TV}(\pi) = \sup_{\{n \in \mathbb{N}, 0 = \tau_0 < \tau_1 < \dots < \tau_n = s\}} \sum_{i=1}^n |\pi(\tau_i) - \pi(\tau_{i-1})|.$$

• Total variation $TV(\pi)$ is de facto a path length.



Path Planning Problem

■ Feasible path planning

For a path planning problem (C_{free} , q_{init} , Q_{goal}):

- Find a feasible path $\pi:[0,1]\to\mathcal{C}_{free}$ such that $\pi(0)=q_{init}$ and $\pi(1)\in \operatorname{cl}(\mathcal{Q}_{goal})$, if such path exists:
- Report failure if no such path exists.

Optimal path planning

The optimality problem asks for a feasible path with the minimum cost.

For $(C_{free}, q_{init}, \mathcal{Q}_{goal})$ and a cost function $c : \Sigma \to \mathbb{R}_{\geq 0}$:

- Find a feasible path π^* such that $c(\pi^*) = \min\{c(\pi) : \pi \text{ is feasible}\};$
- Report failure if no such path exists.

The cost function is assumed to be monotonic and bounded. There exists k_c such that $c(\pi) < k_c \text{ TV}(\pi)$

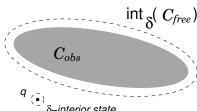


Jan Faigl, 2022

First, we need robustly feasible path planning problem (\mathcal{C}_{free} , q_{init} , \mathcal{Q}_{goal}).

- $q \in \mathcal{C}_{free}$ is δ -interior state of \mathcal{C}_{free} if the closed ball of radius δ centered at g lies entirely inside \mathcal{C}_{free} .
- δ -interior of \mathcal{C}_{free} is $\operatorname{int}_{\delta}(\mathcal{C}_{free}) = \{q \in \mathcal{C}_{free} | \mathcal{B}_{/\delta} \subseteq \mathcal{B}_{\delta}\}$ A collection of all δ -interior states.
- A collision free path π has strong δ -clearance. if π lies entirely inside int_{δ}(\mathcal{C}_{free}).





• $(C_{free}, q_{init}, Q_{goal})$ is robustly feasible if a solution exists and it is a feasible path with strong δ -clearance, for $\delta > 0$.



Jan Faigl, 2022

Jan Faigl, 2022

Probabilistic Road Map (PRM) Rapidly Exploring Random Tree (RRT)

Asymptotic Optimality 1/4 – Homotopy

Asymptotic optimality relies on a notion of weak δ -clearance.

Notice, we use strong δ -clearance for probabilistic completeness.

- We need to describe possibly improving paths (during the planning).
- Function $\psi:[0,1]\to\mathcal{C}_{free}$ is called homotopy, if $\psi(0)=\pi_1$ and $\psi(1)=\pi_2$ and $\psi(\tau)$ is collision-free path for all $\tau \in [0, 1]$.
- A collision-free path π_1 is homotopic to π_2 if there exists homotopy function ψ .

A path homotopic to π can be continuously transformed to π through \mathcal{C}_{free}



Sampling-Based Methods

Probabilistic Road Map (PRM)

Characteristics

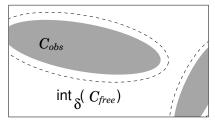
Rapidly Exploring Random Tree (RRT)

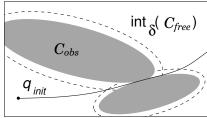
Probabilistic Completeness 2/2

An algorithm ALG is probabilistically complete if, for any robustly feasible path planning problem $\mathcal{P} = (\mathcal{C}_{free}, q_{init}, \mathcal{Q}_{goal}),$

 $\lim_{n\to\infty} \Pr(\mathcal{ALG} \text{ returns a solution to } \mathcal{P}) = 1.$

- It is a "relaxed" notion of the completeness.
- Applicable only to problems with a robust solution.





We need some space where random configurations can be sampled.

Probabilistic Road Map (PRM)

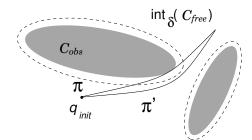
Characteristics

REDCP - Lecture 08: Sampling-based Motion Planning

Asymptotic Optimality 2/4 – Weak δ -clearance

• A collision-free path $\pi:[0,s]\to\mathcal{C}_{free}$ has weak δ -clearance if there exists a path π' that has strong δ -clearance and homotopy ψ with $\psi(0) = \pi$, $\psi(1) = \pi'$, and for all $\alpha \in (0,1]$ there exists $\delta_{\alpha} > 0$ such that $\psi(\alpha)$ has strong δ -clearance.

> Weak δ -clearance does not require points along a path to be at least a distance δ away from obstacles.



- A path π with a weak δ -clearance.
- π' lies in $\operatorname{int}_{\delta}(\mathcal{C}_{free})$ and it is the same homotopy

We need the strong δ -clearance to find π' (by randomized sampling). Then, such a path can be (localy) improved (shorten) class (passing obstacles at the same way as the optimal path π) to guarantee such a path π can be the optimal path.



Probabilistic Road Map (PRM)

Characteristics

Rapidly Exploring Random Tree (RRT)

Sampling-Based Methods

Probabilistic Road Map (PRM)

Characteristics

Rapidly Exploring Random Tree (RRT)

Asymptotic Optimality 3/4 – Robust Optimal Solution

- Asymptotic optimality is applicable with a robust optimal solution that can be obtained as a limit of robust (non-optimal) solutions.
- A collision-free path π^* is robust optimal solution if it has weak δ -clearance and for any sequence of collision free paths $\{\pi_n\}_{n\in\mathbb{N}}$, $\pi_n\in\mathcal{C}_{free}$ such that $\lim_{n\to\infty}\pi_n=\pi^*$,

$$\lim_{n\to\infty}c(\pi_n)=c(\pi^*).$$

There exists a path with strong δ -clearance, and π^* is homotopic to such path and π^* is of the lowest cost.

• Weak δ -clearance implies an existence of the strong δ -clearance path within the some homotopy, and thus robustly feasible solution problem.

Thus, it implies the probabilistic completeness.



Jan Faigl, 2022

Sampling-Based Methods

Probabilistic Road Map (PRM)

REDCP - Lecture 08: Sampling-based Motion Plant Characteristics

Rapidly Exploring Random Tree (RRT)

Properties of the PRM Algorithm

- Completeness for the standard PRM has not been provided when it was introduced.
- A simplified version of the PRM (called sPRM) has been most studied.
- sPRM is probabilistically complete.

What are the differences between PRM and sPRM?

Asymptotic Optimality 4/4 – Asymptotically Optimal Algorithm

An algorithm \mathcal{ALG} is asymptotically optimal if, for any path planning problem $\mathcal{P} =$ $(C_{free}, q_{init}, Q_{goal})$ and cost function c that admits a robust optimal solution with the finite cost c* such that

$$Pr\left(\left\{\lim_{i\to\infty}Y_i^{\mathcal{ALG}}=c^*
ight\}
ight)=1.$$

• Y_i^{ALG} is the extended random variable corresponding to the minimum-cost solution included in the graph returned by \mathcal{ALG} at the end of the iteration i.



Jan Faigl, 2022

return G = (V, E)

Probabilistic Road Map (PRM)

Characteristics

Rapidly Exploring Random Tree (RRT

PRM vs. simplified PRM (sPRM)

```
Algorithm 1: PRM
```

```
Input: q_{init}, the number of samples n, and radius
Output: PRM – G = (V, E)
V \leftarrow \emptyset; E \leftarrow \emptyset;
for i = 0, \ldots, n do
      q_{rand} \leftarrow \mathsf{SampleFree};
      U \leftarrow \text{Near}(G = (V, E), q_{rand}, r);
      V \leftarrow V \cup \{q_{rand}\};
      foreach u \in U with increasing ||u - q_r|| do
            if q<sub>rand</sub> and u are not in the same
              connected component of G = (V, E)
                  if CollisionFree(q_{rand}, u) then
                        E \leftarrow E \cup \{(q_{rand}, u), (u, q_{rand})\};
```

Algorithm 2: sPRM

```
Input: q_{init}, the number of samples n, and
         radius r
Output: PRM – G = (V, E)
V \leftarrow \{q_{init}\} \cup \{\mathsf{SampleFree}_i\}_{i=1,\ldots,n-1}; E \leftarrow \emptyset;
foreach v \in V do
      U \leftarrow \text{Near}(G = (V, E), v, r) \setminus \{v\};
     foreach u \in U do
           if CollisionFree(v, u) then
                E \leftarrow E \cup \{(v,u),(u,v)\};
return G = (V, E):
```

- Connections between vertices in the same connected component are allowed.
- The radius r is fixed and can be relatively long; thus sPRM can be very demanding.

Several ways for the set U of vertices to connect them can improved the performance, such as k-nearest neighbors to v; or variable connection radius r as a function of n at the cost of lost of asymptotical optimality or even probabilistic completeness.





22 / 72

Probabilistic Road Map (PRM)

Characteristics

Rapidly Exploring Random Tree (RRT)

PRM - Properties

- sPRM (simplified PRM):
 - Probabilistically complete and asymptotically optimal.
 - Processing complexity can be bounded by $O(n^2)$.
 - Query complexity can be bounded by $O(n^2)$.
 - Space complexity can be bounded by $O(n^2)$.
- Heuristics practically used are not necessarily probabilistic complete and asymptotically optimal.
 - k-nearest sPRM is not probabilistically complete for k = 1.
 - Variable radius sPRM is not probabilistically complete; with the radius $r(n) = \gamma n^{-\frac{1}{d}}$.

See Karaman and Frazzoli: Sampling-based Algorithms for Optimal Motion Planning, IJRR 2011.

PRM algorithm

- + It has very simple implementation.
- + It provides completeness (for sPRM).
- Differential constraints (car-like vehicles) are not straightforward (but possible).



Sampling-Based Methods

Jan Faigl, 2022

REDCP - Lecture 08: Sampling-based Motion Planning Probabilistic Road Map (PRM)

Rapidly Exploring Random Tree (RRT)


Comments about Random Sampling 2/2

A solution can be found using only a few samples.


Using the Oraculum

 Sampling strategies are important: Near obstacles; Narrow passages; Grid-based; Uniform sampling must be carefully considered.

> James J. Kuffner (2004): Effective Sampling and Distance Metrics for 3D Rigid Body Path Planning, ICRA, 2004.



Naïve sampling



Uniform sampling of SO(3) using Euler angles

Jan Faigl, 2022


Characteristics

Rapidly Exploring Random Tree (RRT)


Comments about Random Sampling 1/2


Different sampling strategies (distributions) may be applied.

Probabilistic Road Map (PRM)



Sampling-Based Methods





- Notice, one of the main issues of the randomized sampling-based approaches is the narrow passage.
- Several modifications of sampling-based strategies have been proposed in the last decades.



Jan Faigl, 2022

Rapidly Exploring Random Tree (RRT

Rapidly Exploring Random Tree (RRT)

Single-Query algorithm.

It incrementally builds a graph (tree) towards the goal area.

Probabilistic Road Map (PRM)

It does not guarantee precise path to the goal configuration.

- 1. Start with the initial configuration q_0 , which is a root of the constructed graph (tree).
- 2. Generate a new random configuration q_{new} in C_{free} .
- 3. Find the closest node q_{near} to q_{new} in the tree.

KD-tree implementation like ANN or FLANN libraries can be utilized.

4. Extend q_{near} towards q_{new} .

Extend the tree by a small step or using a direct control $u \in \mathcal{U}$ that will move the robot to the position closest to q_{new} applied for δt .

5. Go to Step 2 until the tree is within a sufficient distance from the goal configuration.

Or terminates after dedicated running time.



Jan Faigl, 2022

REDCP - Lecture 08: Sampling-based Motion Planning

Probabilistic Road Map (PRM)

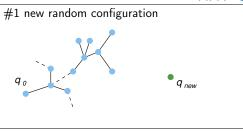
Rapidly Exploring Random Tree (RRT)

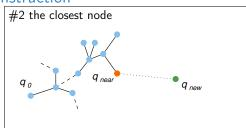
Sampling-Based Methods

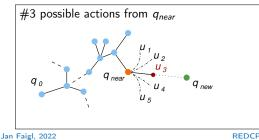
Probabilistic Road Map (PRM)

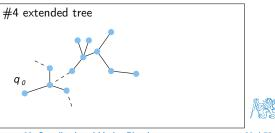
Rapidly Exploring Random Tree (RRT)

RRT Construction









REDCP - Lecture 08: Sampling-based Motion Planning

29 / 72

REDCP - Lecture 08: Sampling-based Motion Planning

Sampling-Based Methods

Probabilistic Road Map (PRM)

Rapidly Exploring Random Tree (RRT)

Properties of RRT Algorithms

■ The RRT algorithm rapidly explores the space.

q_{new} will more likely be generated in large, not yet covered parts (voroni bias).

- Allows considering kinodynamic/dynamic constraints (during the expansion).
- Can provide trajectory or a sequence of direct control commands for robot controllers.
- A collision detection test is usually used as a "black-box."

RAPID, Bullet libraries.

- Similarly to PRM, RRT algorithms have poor performance in narrow passage problems.
- RRT algorithms provide feasible paths.

It can be relatively far from an optimal solution; according to the length of the path.

Many variants of the RRT have been proposed in the literature.



RRT Algorithm

- Motivation is a single query and control-based path finding.
- It incrementally builds a graph (tree) towards the goal area.

```
Algorithm 3: Rapidly Exploring Random Tree (RRT)
```

```
Output: Roadmap G = (V, E)
V \leftarrow \{q_{init}\}; E \leftarrow \emptyset;
for i = 1, \ldots, n do
       q_{rand} \leftarrow \mathsf{SampleFree};
       q_{nearest} \leftarrow \text{Nearest}(G = (V, E), q_{rand});
       q_{new} \leftarrow \mathsf{Steer}(q_{nearest}, q_{rand});
      if CollisionFree(q_{nearest}, q_{new}) then
             V \leftarrow V \cup \{x_{new}\}; E \leftarrow E \cup \{(x_{nearest}, x_{new})\};
return G = (V, E);
```

Input: q_{init} , number of samples n

Sampling-Based Methods

Rapidly-exploring random trees: A new tool for path planning

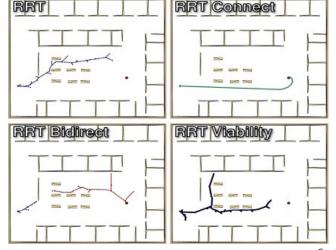
Technical Report 98-11, Computer Science Dept., Iowa State University, 1998.

Jan Faigl, 2022

Probabilistic Road Map (PRM)

Rapidly Exploring Random Tree (RRT)

Examples 1/4 – Variants of RRT algorithms





Courtesy of P. Vaněk. REDCP - Lecture 08: Sampling-based Motion Planning

REDCP - Lecture 08: Sampling-based Motion Planning

31 / 72

Probabilistic Road Map (PRM)

Rapidly Exploring Random Tree (RRT)

Sampling-Based Methods

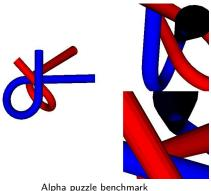
Probabilistic Road Map (PRM)

Characteristics

Examples 3/4 – Planning on Terrain Considering Frictions

Rapidly Exploring Random Tree (RRT)

Examples 2/4 – Motion Planning Benchmarks





Bugtrap benchmark

Courtesy of V. Vonásek.



Planning on a 3D surface

Planning with dynamics (friction forces)

Courtesy of V. Vonásek

Jan Faigl, 2022 Sampling-Based Methods

Probabilistic Road Map (PRM)

Rapidly Exploring Random Tree (RRT)

Jan Faigl, 2022

Sampling-Based Methods

Configuration

Controls

System equation

Probabilistic Road Map (PRM)

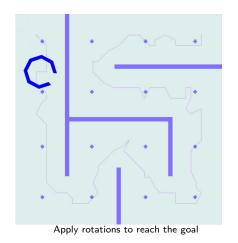
position and orientation.

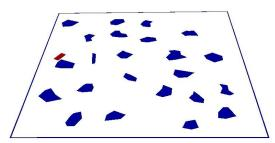
forward velocity, steering angle.

REDCP - Lecture 08: Sampling-based Motion Planning

Rapidly Exploring Random Tree (RRT)

Examples 4/4 – Motion Planning for Complex Shape and Car-like Robot





Planning for a car-like robot Courtesy of V. Vonásek and P. Vaněk



Kinematic constraints $\dim(\overrightarrow{u}) < \dim(\overrightarrow{x})$.

Differential constraints on possible q:

 $\dot{x}\sin(\phi) - \dot{y}\cos(\phi) = 0.$

Jan Faigl, 2022

REDCP - Lecture 08: Sampling-based Motion Planning

REDCP - Lecture 08: Sampling-based Motion Planning

35 / 72 Jan Faigl, 2022

Car-like Robot

ICC (Instantaneous Centre of Curvature)

REDCP - Lecture 08: Sampling-based Motion Planni

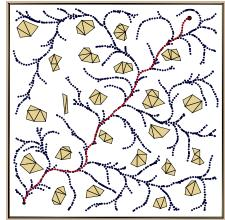
Control-Based Sampling

- Select a configuration q from the tree T of the current configurations.
- Pick a control input $\overrightarrow{\boldsymbol{u}} = (v, \varphi)$ and the integrate system (motion) equation over a short period Δt :

$$\begin{pmatrix} \Delta x \\ \Delta y \\ \Delta \phi \end{pmatrix} = \int_{t}^{t+\Delta t} \begin{pmatrix} v\cos\phi \\ v\sin\phi \\ \frac{v}{L}\tan\varphi \end{pmatrix} dt.$$

■ If the motion is collision-free, add the endpoint to the tree.

Considering k configurations for $k\delta t = dt$.



Part II

Part 2 – Optimal Sampling-based Motion Planning Methods



Jan Faigl, 2022

Optimal Motion Planners

Jan Faigl, 2022

Rapidly-exploring Random Graph (RRG)

Informed Sampling-based Methods

Optimal Motion Planners

Informed Sampling-based Method

Sampling-Based Motion Planning

- PRM and RRT are theoretically probabilistic complete.
- They provide a feasible solution without quality guarantee.

However, they are successfully used in many practical applications.

- In 2011, a systematical study of the asymptotic behavior of randomized sampling-based planners has been published. It shows, that in some cases, they converge to a non-optimal value with a probability 1. It builds on properties of Random Geometric Graphs (RGG) introduced by Gilbert (1961) and further studied by Penrose (1999).
- Based on the study, new algorithms have been proposed: RRG and optimal RRT (RRT*). Karaman, S., Frazzoli, E.: Sampling-based algorithms for optimal motion planning, IJRR, 30(7):846-894, 2011.





RRT and Quality of Solution 1/2

• Let Y_i^{RRT} be the cost of the best path in the RRT at the end of the iteration i.

Rapidly-exploring Random Graph (RRG)

 Y_i^{RRT} converges to a random variable

$$\lim_{i\to\infty}Y_i^{RRT}=Y_{\infty}^{RRT}.$$

• The random variable Y_{∞}^{RRT} is sampled from a distribution with zero mass at the optimum, and

$$Pr[Y_{\infty}^{RRT} > c^*] = 1.$$

Karaman and Frazzoli, 2011

The best path in the RRT converges to a sub-optimal solution almost surely.



REDCP - Lecture 08: Sampling-based Motion Planning

RRT and Quality of Solution 2/2

- RRT does not satisfy a necessary condition for the asymptotic optimality.
 - For $0 < R < \inf_{q \in \mathcal{Q}_{soal}} ||q q_{init}||$, the event $\{\lim_{n \to \infty} Y_n^{RTT} = c^*\}$ occurs only if the k-th branch of the RRT contains vertices outside the R-ball centered at ainit for infinitely many k.

See Appendix B in Karaman and Frazzoli. 2011.

It is required the root node will have infinitely many subtrees that extend at least a distance ϵ away from q_{init} .

The sub-optimality is caused by disallowing new better paths to be discovered.



Jan Faigl, 2022

Optimal Motion Planners

REDCP - Lecture 08: Sampling-based Motion Plann

REDCP - Lecture 08: Sampling-based Motion Planning

Rapidly-exploring Random Graph (RRG)

Informed Sampling-based Methods

RRG Expansions

- At each iteration, RRG tries to connect new sample to all vertices in the r_n ball centered at it.
- The ball of radius

$$r(\mathsf{card}(V)) = \min \left\{ \gamma_{RRG} \left(\frac{\log (\mathsf{card}(V))}{\mathsf{card}(V)} \right)^{1/d}, \eta \right\},$$

where

- \bullet η is the constant of the local steering function;
- $\gamma_{RRG} > \gamma_{RRG}^* = 2(1+1/d)^{1/d} (\mu(\mathcal{C}_{free})/\zeta_d)^{1/d};$
 - d dimension of the space;
 - $\mu(C_{free})$ Lebesgue measure of the obstacle-free space:
 - ζ_d volume of the unit ball in d-dimensional Euclidean space.
- The connection radius decreases with n.
- \blacksquare The rate of decay \approx the average number of connections attempted is proportional to $\log(n)$.



Rapidly-exploring Random Graph (RRG)

```
Algorithm 4: Rapidly-exploring Random Graph (RRG)
Input: q_{init}, the number of samples n
Output: G = (V, E)
V \leftarrow \emptyset : E \leftarrow \emptyset
for i = 0, \ldots, n do
     q_{rand} \leftarrow \mathsf{SampleFree}
     q_{nearest} \leftarrow \text{Nearest}(G = (V, E), q_{rand})
     q_{new} \leftarrow \text{Steer}(q_{nearest}, q_{rand})
     if CollisionFree(q_{nearest}, q_{new}) then
           Q_{near} \leftarrow \text{Near}(G = (V, E), q_{new}, \min\{\gamma_{RRG}(\log(\text{card}(V)) / \text{card}(V))^{1/d}, \eta\})
           V \leftarrow V \cup \{q_{new}\}; E \leftarrow E \cup \{(q_{nearest}, q_{new}), (q_{new}, q_{nearest})\}
           foreach q_{near} \in \mathcal{Q}_{near} do
               if CollisionFree(q_{near}, q_{new}) then
                    E \leftarrow E \cup \{(q_{near}, q_{new}), (q_{new}, q_{near})\} // Connect Q_{near} with q_{new}
```

Proposed by Karaman and Frazzoli (2011). Theoretical results are related to properties of Random Geometric Graphs (RGG) introduced by Gilbert (1961) and further studied by Penrose (1999).

return G = (V, E)

Rapidly-exploring Random Graph (RRG)

RRG Properties

- Probabilistically complete:
- Asymptotically optimal;
- Complexity is O(log n).

(per one sample)

- Computational efficiency and optimality:
 - It attempts a connection to $\Theta(\log n)$ nodes at each iteration;

In average

- Reduce volume of the "connection" ball as $\log(n)/n$;
- Increase the number of connections as log(n).



Jan Faigl, 2022

REDCP - Lecture 08: Sampling-based Motion Planning

Jan Faigl, 2022

Optimal Motion Planners

Other Variants of the Optimal Motion Planning

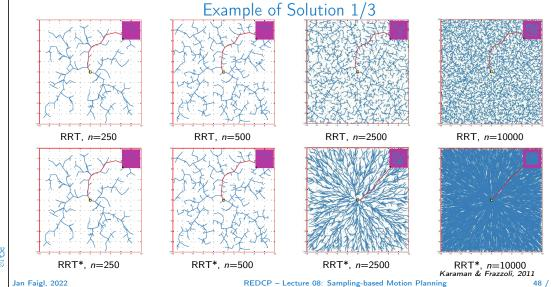
■ PRM* follows the standard PRM algorithm where connections are attempted between roadmap vertices that are the within connection radius r as the function of n:

$$r(n) = \gamma_{PRM} (\log(n)/n)^{1/d}.$$

• RRT* is a modification of the RRG, where cycles are avoided.

It is a tree version of the RRG.

- A tree roadmap allows considering non-holonomic dynamics and kinodynamic constraints.
- It is basically the RRG with "rerouting" the tree when a better path is discovered.



Jan Faigl, 2022 REDCP - Lecture 08: Sampling-based Motion Plannin Rapidly-exploring Random Graph (RRG)

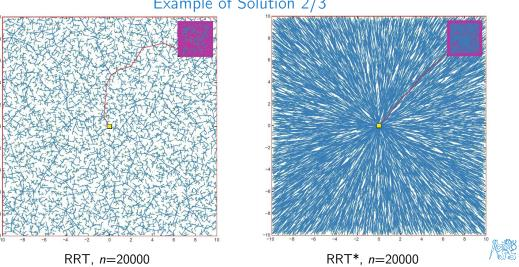
47 / 72

Informed Sampling-based Methods

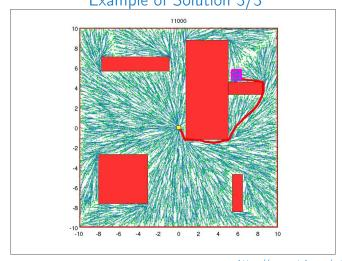
Rapidly-exploring Random Graph (RRG)

Informed Sampling-based Methods

Example of Solution 2/3



Example of Solution 3/3



https://www.youtube.com/watch?v=YKiQTJpPFkA

Jan Faigl, 2022

REDCP - Lecture 08: Sampling-based Motion Planning

Jan Faigl, 2022

Overview of Randomized Sampling-based Algorithms

Algorithm	Probabilistic Completeness	Asymptotic Optimality	
PRM	✓	X	
sPRM	✓	✓	
k-nearest sPRM	×	X	
RRT	✓	X	
RRG	✓	~	
PRM*	✓	✓	
RRT*	✓	✓	

sPRM with connection radius r as a function of n; $r(n) = \gamma_{PRM}(\log(n)/n)^{1/d}$ with $\gamma_{PRM} > \gamma_{PRM}^* = 2(1 + 1/d)^{1/d} (\mu(C_{free})/\zeta_d)^{1/d}$



Improved Sampling-based Motion Planners

- Although asymptotically optimal sampling-based motion planners such as RRT* or RRG may provide high-quality or even optimal solutions to the complex problem, their performance in simple scenarios (such as 2D) is relatively poor.
 - In a comparison to the ordinary approaches such as visibility graph.
- The computational performance can be improved similarly as for the RRT.
 - Using goal biasing, supporting sampling in narrow passages, multi-tree growing (Bidirectional RRT).
- The general idea of improvements is based on informing the sampling process.
- Many modifications of the algorithms exists, selected representative modifications are
 - Informed RRT*:
 - Batch Informed Trees (BIT*);
 - Regionally Accelerated BIT* (RABIT*).

It shows an evolution of the improvements.



Jan Faigl, 2022 REDCP - Lecture 08: Sampling-based Motion Planning Jan Faigl, 2022

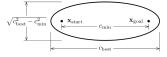
REDCP - Lecture 08: Sampling-based Motion Planni

Optimal Motion Planners Rapidly-exploring Random Graph (RRG)


Informed RRT

- Focused RRT* search to increase the convergence rate.
- Use Euclidean distance as an admissible heuristic.
- Ellipsoidal informed subset the current best solution chest

$$X_{\hat{t}} = \{x \in X | ||x_{start} - x||_2 + ||x - x_{goal}||_2 \le c_{best} \}.$$



- Having a feasible solution; item sample inside the ellipse.



Gammell, J. B., Srinivasa, S. S., Barfoot, T. D.: Informed RRT* Optimal Sampling-based Path Planning Focused via Direct Sampling of an Admissible Ellipsoidal Heuristic. IROS, 2014

Informed Sampling-based Methods Algorithm 1: Informed RRT*(x_{start}, x_{goal}) V ← {x_{start}};

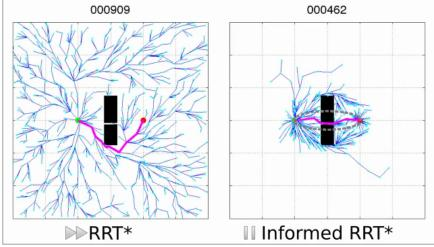
```
4 T = (V, E);
     for iteration = 1 \dots N do
                 c_{\text{best}} \leftarrow \min_{\mathbf{x}_{\text{soln}} \in X_{\text{soln}}} \left\{ \texttt{Cost} \left( \mathbf{x}_{\text{soln}} \right) \right\};
                 \mathbf{x}_{\mathrm{rand}} \leftarrow \mathtt{Sample}\left(\mathbf{x}_{\mathrm{start}}, \mathbf{x}_{\mathrm{goal}}, c_{\mathrm{best}}\right)
                  \mathbf{x}_{\text{nearest}} \leftarrow \text{Nearest} (\mathcal{T}, \mathbf{x}_{\text{rand}});
                    \mathbf{x}_{\text{new}} \leftarrow \text{Steer}\left(\mathbf{x}_{\text{nearest}}, \mathbf{x}_{\text{rand}}\right);
                  if CollisionFree (\mathbf{x}_{\mathrm{nearest}}, \mathbf{x}_{\mathrm{new}}) then
                             V \leftarrow \cup \{\mathbf{x}_{\text{new}}\}
                             c_{\min} \leftarrow \text{Cost}(\mathbf{x}_{\min}) + c \cdot \text{Line}(\mathbf{x}_{\text{nearest}}, \mathbf{x}_{\text{new}});
                             for \forall \mathbf{x}_{near} \in X_{near} do
                                        c_{\text{new}} \leftarrow \text{Cost}(\mathbf{x}_{\text{near}}) + c \cdot \text{Line}(\mathbf{x}_{\text{near}}, \mathbf{x}_{\text{new}});
                                                  if CollisionFree (\mathbf{x}_{\mathrm{near}}, \mathbf{x}_{\mathrm{new}}) then
                                                             \mathbf{x}_{\min} \leftarrow \mathbf{x}_{\mathrm{near}};
                                                             Cmin ← Cnew:
                                        c_{\text{near}} \leftarrow \text{Cost}(\mathbf{x}_{\text{near}})
                                        c_{\text{new}} \leftarrow \text{Cost}(\mathbf{x}_{\text{new}}) + c \cdot \text{Line}(\mathbf{x}_{\text{new}}, \mathbf{x}_{\text{near}});
                                                    _{
m ew} < c_{
m near} then
                                                   if CollisionFree (x_{new}, x_{near}) then
                                                            \mathbf{x}_{parent} \leftarrow Parent(\mathbf{x}_{near});

E \leftarrow E \setminus \{(\mathbf{x}_{parent}, \mathbf{x}_{near})\};
                                                            E \leftarrow E \cup \{(\mathbf{x}_{\text{new}}, \mathbf{x}_{\text{near}})\};
                             if InGoalRegion(xnew) then
                                         X_{\text{soln}} \leftarrow X_{\text{soln}} \cup \{\mathbf{x}_{\text{new}}\};
32 return T
```

Rapidly-exploring Random Graph (RRG)

Informed Sampling-based Methods

Informed RRT* - Demo



Jan Faigl, 2022

REDCP - Lecture 08: Sampling-based Motion Planning



Optimal Motion Planners

Batch Informed Trees (BIT*)

- Combining RGG (Random Geometric Graph) with the heuristic in incremental graph search technique, e.g., Lifelong Planning A* (LPA*). The properties of the RGG are used in the RRG and RRT*.
- Batches of samples a new batch starts with denser implicit RGG.
- The search tree is updated using LPA* like incremental search to reuse existing information.




Fig. 3. An illustration of the informed search procedure used by BIT*. The start and goal states are shown as green and red, respectively. The current solution is highlighted in magenta. The subproblem that contains any better solutions is shown as a black dashed line, while the progress of the current batch is shown as a grey dashed line. Fig. (a) shows the growing search of the first batch of samples, and (b) shows the first search ending when a solution is found. After pruning and adding a second batch of samples, Fig. (c) shows the search restarting on a denser graph while (d) shows the second search ending when an improved solution is found. An animated illustration is available in the attached video.

Gammell, J. B., Srinivasa, S. S., Barfoot, T. D.; Batch Informed Trees (BIT*); Sampling-based opti planning via the heuristically guided search of implicit random geometric graphs, ICRA, 2015.

REDCP - Lecture 08: Sampling-based Motion Planning Jan Faigl, 2022

Jan Faigl, 2022

https://www.youtube.com/watch?v=TQIoCC48gp4REDCP - Lecture 08: Sampling-based Motion Planning

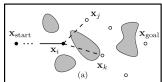
Informed Sampling-based Methods

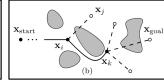
Rapidly-exploring Random Graph (RRG)

Informed Sampling-based Methods

Regionally Accelerated BIT* (RABIT*)

- Use local optimizer with the BIT* to improve the convergence speed.
- Local search Covariant Hamiltonian Optimization for Motion Planning (CHOMP) is utilized to connect edges in the search graphs using local information about the obstacles.





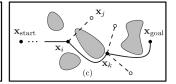



Fig. 2. An illustration of how the RABIT* algorithm uses a local optimizer to exploit obstacle information and improve a global search. The global search is performed, as in BIT*, by incrementally processing an edge queue (dashed lines) into a tree (a). Using heuristics, the potential edge from \mathbf{x}_i to \mathbf{x}_k is processed first as it could provide a better solution than an edge from \mathbf{x}_i to \mathbf{x}_j . The initial straight-line edge is given to a local optimizer which uses information about obstacles to find a local optima between the specified states (b). If this edge is collision free, it is added to the tree and its potential outgoing edges are added to the queue. The next-best edge in the queue is then processed in the same fashion, using the local optimizer to once again propose a better edge than a straight-line (c).

Choudhury, S., Gammell, J. D., Barfoot, T. D., Srinivasa, S. S., Scherer, S.: Regionally Accelerated Batch Informed Trees (RABIT*): A Framework to Integrate Local Information into Optimal Path Planning. ICRA, 2016.

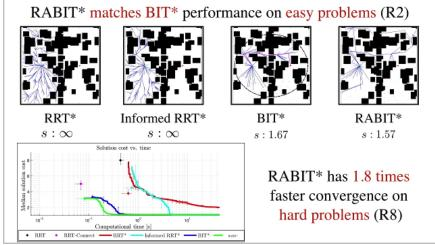


Batch Informed Trees (BIT*)



Rapidly-exploring Random Graph (RRG)

Regionally Accelerated BIT* (RABIT*) - Demo





https://www.youtube.com/watch?v=mgq-DW36jSe

Jan Faigl, 2022

Covariant Hamiltonian Optimization for Motion Planning (CHOMP)

- Trajectory optimization based on functional gradient techniques to improve the trajectory with trade-off between trajectory smoothness and obstacle avoidance.
- Trajectory function $\pi: [0, T] \to \mathcal{C}$ with a cost function $\mathcal{U}: \Pi \to \mathbb{R}^+$.
- The trajectory optimization $\pi^* = \operatorname{argmin}_{\pi \in \Pi} \mathcal{U}(\pi)$, s.t. $\pi(0) = q_{\text{init}}$ and $\pi(T) = q_{\text{goal}}$.

Function gradient descent $\pi_{i+1} \leftarrow \frac{1}{2} \nabla_{\pi} \mathcal{U}(\pi_i)$.

CHOMP instantiates functional gradient descent for the cost

$$\mathcal{U}(\pi) = \mathcal{U}_{smooth}(\pi) + \lambda \mathcal{U}_{obs}(\pi). \tag{1}$$

- Smoothness cost can be defined as $\mathcal{U}_{smooth}(\pi) = \frac{1}{2} \int_0^T \|\pi'(t)\|^2 dt$.
- Obstacle cost

$$\mathcal{U}_{\text{obs}}(\pi) = \int_{t} \int_{A} c(\psi_{\mathcal{A}}(\pi(t))) \cdot \left\| \frac{d}{dt} \psi_{\mathcal{A}}(\pi(t)) \right\| dadt. \tag{2}$$

• The cost function in W, $c:W\to\mathbb{R}$ that uses signed distance field to computed distance to the closes obstacle.

Return higher cost the closer the point is to an obstacle.

- Computing the cost for each point of the trajectory, thus integral over time.
- Integral over body points a using forward kinematics mapping ψ_A to get robot's points for $\pi(t)$.

Zucker, M., Ratliff, N., Dragan, A. D., Pivtoraiko, M., Klingensmith, M., Dellin, C. M., Bagnell, J. A., and Srinivasa, S. S.: CHOMP Covariant Hamiltonian optimization for motion planning. The International Journal of Robotics Research. 32(9-10):1164-1193, 2013.





Optimal Motion Planners

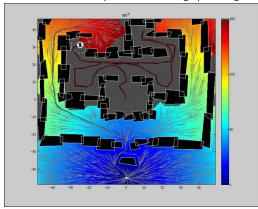
Rapidly-exploring Random Graph (RRG)

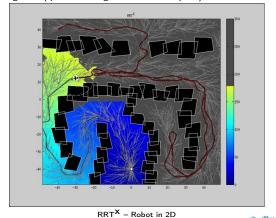
Informed Sampling-based Methods

Multi-Goal Motion Planning

Motion Planning for Dynamic Environments – RRT^x

Refinement and repair of the search graph during the navigation (quick rewiring of the shortest path).





RRTX - Robot in 2D

https://www.youtube.com/watch?v=S9pguCPUo3M

https://www.youtube.com/watch?v=KxFivNgTV4o

Otte, M., & Frazzoli, E. (2016). RRTX: Asymptotically optimal single-query sampling-based motion planning with quick replanning. International Journal of Robotics Research, 35(7), 797--822.



REDCP - Lecture 08: Sampling-based Motion Planning

Overview of Improved Algorithm

Optimal path/motion planning is an active research field.

App	roaches	Constraints	Planning Mode	Kinematic Model	Sampling Strategy	Metric
1.	RRT* [7]	Holonomic	Offline	Point	Uniform	Euclidean
2.	Anytime RRT* [4]	Non-holonomic	Online	Dubin Car	Uniform	Euclidean + Velocity
3.	B-RRT* [58]	Holonomic	Offline	Rigid Body	Local bias	Goal biased
4.	RRT*FN [33]	Holonomic	Offline	Robotic Arm	Uniform	Cumulative Euclidean
5.	RRT*-Smart [35]	Holonomic	Offline	Point	Intelligent	Euclidean
6.	Optimal B-RRT* [36]Holonomic	Offline	Point	Uniform	Euclidean
7.	RRT# [50]	Holonomic	Offline	Point	Uniform	Euclidean
8.	Adapted RRT* [64], [49]	Non-holonomic	Offline	Car-like and UAV	Uniform	A* Heuristic
9.	SRRT* [44]	Non-holonomic	Offline	UAV	Uniform	Geometric + dynamic constrain
10.	Informed RRT* [34]	Holonomic	Offline	Point	Direct Sampling	Euclidean
11.	IB-RRT* [37]	Holonomic	Offline	Point	Intelligent	Greedy + Euclidean
12.	DT-RRT [39]	Non-holonomic	Offline	Car-like	Hybrid	Angular + Euclidean
13.	RRT*i [3]	Non-holonomic	Online	UAV	Local Sampling	A* Heuristic
14.	RTR+CS* [43]	Non-holonomic	Offline	Car-like	Uniform + Local Planning	Angular + Euclidean
15.	Mitsubishi RRT* [2]	Non-holonomic	Online	Autonomous Car	Two-stage sampling	Weighted Euclidean
16.	CARRT* [65]	Non-holonomic	Online	Humanoid	Uniform	MW Energy Cost
17.	PRRT* [48]	Non-holonomic	Offline	P3-DX	Uniform	Euclidean
_						

Noreen, I., Khan, A., Habib, Z.: Optimal path planning using RRT* based approaches: a survey and future directions. IJACSA, 2016

REDCP - Lecture 08: Sampling-based Motion Planning

Physical Orienteering Problem (POP)

Part III

Part 3 – Multi-goal Motion Planning (MGMP)



Multi-Goal Motion Planning

- In the previous cases, we consider existing roadmap or relatively "simple" collision free (shortest) paths in the polygonal domain.
- However, determination of the collision-free path in high dimensional configuration space (Cspace) can be a challenging problem itself.
- Therefore, we can generalize the MTP to multi-goal motion planning (MGMP) considering motion planners using the notion of C-space for avoiding collisions.
- An example of MGMP can be to plan a cost efficient trajectory for hexapod walking robot to visit a set of target locations.





Multi-Goal Motion Planning

Physical Orienteering Problem (POP)

Jan Faigl, 2022

REDCP - Lecture 08: Sampling-based Motion Planning

Physical Orienteering Problem (POP)

MGMP – Existing Approches

- Determining all paths connecting any two locations $g_i, g_i \in \mathcal{G}$ is usually very computationally demanding.
- Considering Euclidean distance as an approximation in the solution of the TSP as the Minimum Spanning Tree (MST) - Edges in the MST are iteratively refined using optimal motion planner until all edges represent a feasible solution. Saha, M., Roughgarden, T., Latombe, J.-C., Sánchez-Ante, G.: Planning Tours of Robotic Arms among Partitioned Goals., International Journal of Robotics Research, 5(3):207–223, 2006
- Synergistic Combination of Layers of Planning (SyCLoP) A combination of route and trajectory planning.
 Plaku, E., Kavraki, L.E., Vardi, M.Y. (2010): Motion Planning With Dynamics by a Synergistic Combination of Layers of Planning, IEEE Transactions on Robotics, 26(3):469–482, 2010.
- Steering RRG roadmap expansion by unsupervised learning for the TSP.
- Steering PRM* expansion using VNS-based routing planning in the Physical Orienteering Problem (POP).









Problem Statement - MGMP Problem

- The working environment $W \subset \mathbb{R}^3$ is represented as a set of obstacles $\mathcal{O} \subset W$ and the robot configuration space $\mathcal C$ describes all possible configurations of the robot in $\mathcal W$.
- For $q \in \mathcal{C}$, the robot body $\mathcal{A}(q)$ at q is collision free if $\mathcal{A}(q) \cap \mathcal{O} = \emptyset$ and all collision free configurations are denoted as \mathcal{C}_{free} .
- Set of *n* goal locations is $G = (g_1, \ldots, g_n)$, $g_i \in C_{free}$.
- lacktriangle Collision free path from q_{start} to q_{goal} is $\kappa:[0,1] o \mathcal{C}_{free}$ with $\kappa(0)=q_{start}$ and $d(\kappa(1), q_{end}) < \epsilon$, for an admissible distance ϵ .
- Multi-goal path τ is admissible if $\tau:[0,1]\to\mathcal{C}_{free},\ \tau(0)=\tau(1)$ and there are n points such that $0 \le t_1 \le t_2 \le \ldots \le t_n$, $d(\tau(t_i), v_i) < \epsilon$, and $\bigcup_{1 \le i \le n} v_i = \mathcal{G}$.
- The problem is to find the path τ^* for a cost function c such that $c(\tau^*) =$ $\min\{c(\tau) \mid \tau \text{ is admissible multi-goal path}\}.$

Multi-Goal Motion Planning


Multi-Goal Trajectory Planning with Limited Travel Budget

Physical Orienteering Problem (POP) • Orienteering Problem (OP) in an environment with obstacles and


- motion constraints of the data collecting vehicle.
- A combination of motion planning and routing problem with profits. ■ VNS-PRM* - VNS-based routing and motion planning is ad-
- dressed by PRM*.
- An initial low-dense roadmap is continuously expanded during the VNS-based POP optimization to shorten paths of promising solu-
- Shorten trajectories allow visiting more locations within T_{max}



Pěnička, Faigl and Saska: Physical Orienteering Problem for Un Aerial Vehicle Data Collection Planning in Environments with Obstacles. IEEE Robotics and Automation Letters 4(3):3005-3012, 2019.







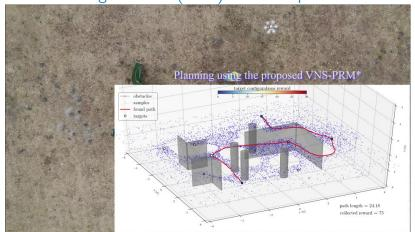
Jan Faigl, 2022

Multi-Goal Motion Planning

Physical Orienteering Problem (POP)

Topics Discussed

Multi-Goal Trajectory Planning with Limited Travel Budget Physical Orienteering Problem (POP) – Real Experimental Verification





70 / 72

REDCP - Lecture 08: Sampling-based Motion Planning

Jan Faigl, 2022

REDCP - Lecture 08: Sampling-based Motion Planning

Summary of the Lecture

Jan Faigl, 2022 Topics Discussed

Topics Discussed – Randomized Sampling-based Methods

- Single and multi-query approaches Probabilistic Roadmap Method (PRM); Rapidly Exploring Random Tree (RRT).
- Optimal sampling-based planning Rapidly-exploring Random Graph (RRG).
- Properties of the sampling-based motion planning algorithms:
 - Path collision-free path feasible path:
 - Feasible path planning and optimal path planning;
 - Probabilistic completeness, strong δ -clearance, robustly feasible path planning problem;
 - Asymptotic optimality, homotopy, weak δ -clearance, robust optimal solution;
 - PRM RRT RRG PRM* RRT*
- Improved randomized sampling-based methods
 - Informed sampling Informed RRT*; Improving by batches of samples and reusing previous searches using Lifelong Planning A* (LPA*).
 - Improving local search strategy to improve convergence speed.
 - Planning in dynamic environments RRTX.
- Multi-goal motion planning (MGMP) problems are further variants of the robotic TSP.



Jan Faigl, 2022

REDCP - Lecture 08: Sampling-based Motion Planning

72 / 72