Data types, arrays, pointer, memory storage classes, function calls

Jan Faigl

Department of Computer Science
Faculty of Electrical Engineering
Czech Technical University in Prague

Lecture 03

PRG(A) – Programming in C

Overview of the Lecture

- Part 1 Data Types
 - Numeric Types, Character, Bool
 - Type Cast
 - Arrays
 - Pointers
- Part 2 Functions and Memory Classes
 - Functions and Passing Arguments
 - Program I/O
 - Hardware Resources
 - Scope of Variables
 - Memory Classes
- Part 3 Assignment HW 02
- Part 4 Coding examples (optional)

K. N. King: chapters 7, 8, and 11

K. N. King: chapters 9, 10, and 18

Part I

Data Types

Basic Data Types

Basic (built-in) types are numeric integer and floating types.

Logical data type has been introduced in C99.

- C data type keywords are
 - Integer types: int, long, short, and char Range "modifiers": signed, unsigned.
 - Floating types: float, double; may also be used as long double.
 - Character type: char.
 Can be also used as the integer type
 - Data type with empty set of possible values: void.
 - Logical data type: _Bool.
- Size of the memory representation depends on the system, compiler, etc.
 - The actual size of the data type can be determined by the sizeof operator.
- New data type can be introduced by the typedef keyword.

Basic Numeric Types

Integer Types - int, long, short, char.

char – integer number in the range of single byte or character.

- Size of the allocated memory by numeric variable depends on the computer architecture and/or compiler. Type int usually has 4 bytes even on 64-bits systems.
- The size of the memory representation can be find out by the operator. sizeof() with one argument name of the type or variable.

```
int i;
printf("%lu\n", sizeof(int)):
printf("ui size: %lu\n", sizeof(i));
```

lec03/types.c

Floating types - float, double.

Depends on the implementation, usually according to the IEEE Standard 754 (1985) (or as IEC 60559).

- **float** 32-bit IEEE 754.
- double 64-bit IEEE 754.

http://www.tutorialspoint.com/cprogramming/c_data_types.htm

Integer Data Types

Size of the integer data types are not defined by the C norm but by the implementation.

They can differ by the implementation, especially for 16-bits vs 64-bit computational environments.

- The C norm defines that for the range of the types, it holds that
 - short ≤ int ≤ long
 - unsigned short ≤ unsigned ≤ unsigned long.
- The fundamental data type int has usually 4 bytes representation on 32-bit and 64-bit architectures.
 Notice, on 64-bit architecture, a pointer is 8 bytes long vs int.
- Data type size the minimal and maximal value.

Туре	Min value	Max value
short	-32,768	32,767
int	-2,147,483,648	2,147,483,647
unsigned int	0	4,294,967,295

Signed and Unsigned Integer Types

- In addition to the number of bytes representing integer types, we can further distinguish.
 - signed (default) and unsigned data types.

A variable of unsigned type cannot represent negative number.

Example (1 byte):

```
unsigned char: values from 0 to 255. signed char: values from -128 to 127.
```

lec03/signed_unsigned_char.c

Coding of Negative Values

- Signed magnitude representation the sign is encoded by the first bit (from the left), which supports an easy determination of the absolute value. The representation has two zeros.
- Ones' complement a negative value corresponds to the bit negation of the positive value. The representation has two zeros.
- Two's-complement the negative value is stored as a positive value after bit negation increased by one.
 - A single representation of zero.

1 21 ₍₁₀₎	0111 1001 ₍₂₎
■ -121 ₍₁₀₎	1111 1001 ₍₂₎
• 0 ₍₁₀₎	0000 0000 ₍₂₎
■ -0 ₍₁₀₎	1000 0000 ₍₂₎
1 21 ₍₁₀₎	0111 1001 ₍₂₎
121₍₁₀₎-121₍₁₀₎	1000 0110(2)
121 ₍₁₀₎ -121 ₍₁₀₎ 0 ₍₁₀₎	

- 121₍₁₀₎ 0111 1001₍₂₎ ■ -121₍₁₀₎ 1000 0111₍₂₎
- 127₍₁₀₎ 0111 1111₍₂₎ ■ -128₍₁₀₎ 1000 0000₍₂₎
- -1(10) 1111 1111(2)
- -1₍₁₀₎ 1111 1111₍₂₎

Integer Data Types with Defined Size

A particular size of the integer data types can be specified, e.g., by the data types defined in the header file <stdint.h>.

IEEE Std 1003.1-2001

```
int8_t uint8_t
int16_t uint16_t
int32_t uint32_t
```

lec03/inttypes.c

http://pubs.opengroup.org/onlinepubs/009695399/basedefs/stdint.h.html

Floating Types

- C provides three floating types
 - float Single-precision floating-point. Suitable for local computations with one decimal point.
 - double Double-precision floating-point.
 - long double Extended–precision floating-point.

Rarely used.

- C does not define the precision, but it is mostly IEEE 754.
 - float 32 bits (4 bytes) with sign (1 bit), exponent (8 bits), and mantissa (23 bits).
 - double 64 bits (8 bytes) with sign, exponent, and mantissa.
 - s 1 bit sign (+ or -).
 - Exponent 11 bits, i.e., 2048 numbers.
 - Mantissa 52 bits \approx 4.5 quadrillions numbers.

4 503 599 627 370 496

- A rational number x is stored according to $x = (-1)^s$ Mantissa $\cdot 2^{\text{Exponent-Bias}}$.
- Bias allows to store exponent always as positive number.

It can be further tuned, e.g., $Bias = 2^{eb-1}-1$, where eb is the number bits of the exponent.



ISO/IEC/IEEE 60559:2011

Usually fine for most of the programs.

Example of the IEEE 754 Data Representation

IEEE 754 Converter (JavaScript), V0.22							
	Sign	Expone	nt	Mantissa			
Value:			1.0029296875				
Encoded as:	1	135		24576			
Binary:	₹	V					
	You entere	d	-256.75				
	Value actually stored in float:			-256.75			
	Error due t	o conversion:	0.00				
	Binary Rep	resentation	110000111000000011000000000000				
	Hexadecimal Representation 0xc			xc3806000			
IEEE 754 Converter (JavaScript), V0.22							
	Sign	Expone	nt	Mantissa			
Value: Encoded	-1	28		1.0028905868530273			
as:	1	135		24248			
Binary:	₩	V					
	You entered		-256.74				
	Value actually stored in float: Error due to conversion:			-256.739990234375			
				0.000009765625			
	Binary Representation			0000000101111010111000			
	Hexadecimal Representation						

- Finite precision of the number representation -256.75 vs -256.74.
- Infinity (0x7f800000), -Infinity (0xff800000), a NaN (0x7fffffff).

Example of float Values Representation

Representation of the value 85.125 (float)

- 85 corresponds 1010101₍₂₎.
- 0.125 corresponds 001
 - $0.125/2^{-1} = 0.25$
 - $0.125/2^{-2} = 0.50$ 0
 - 0.125/2 = 0.50 | 0 $0.125/2^{-3} = 1.00 | 1$
- 85.125 corresponds $1010101.001_{(2)} = 1.0101010101_{(2)} \times 2^6$.
- Bias for float is 127.
- Exponet is 127 + 6 = 133
- 133 corresponds 10000101₍₂₎.
- Normalized mantissa 010101001₍₂₎ that is filled by zeros to 23 bits (from the right, it is decimal number).
- 01000010 10101010 01000000 00000000.
- In hexadecimal system 0x42 0xaa 0x40 0x00, thus 0x42aa4000.

Representation of the value 0.1 (float)

- 0.1 is periodic in binary system.
 - 1. $0.1 * 2 = 0.2 \mid 0$
 - 2. 0.2 * 2 = 0.4

 - 5. 0.6 * 2 = 1.0 | 1
 - 6. 0.2 * 2 = 0.4
 - 0. 0.2 + 2 = 0.4
- Repeated pattern 0011, 23 bits represents lower value.
- $0.1_{(10)} \sim 0.0001\,1001\,1001\,1001\,1001\,1001\,100_{(2)} =$ = $1,1001\,1001\,1001\,1001\,1001\,100_{(2)} \times 2^{-4}$.
- Exponet is 127 4 = 123 that corresponds $01111011_{(2)}$.
- Normalized mantissa 1.100 1100 1100 1100 1100 1100.
- **•** 00111101 11001100 11001100 11001100
- In hexadecimal system 0x3d 0xcc 0xcc 0xcc, thus 0x3dcccccc.
- In practice, 0.1 is encoded as a little bit higher value 0x3dccccd, because its absolute error is lower.

Character - char

- A single character (letter) is of the char type.
- It represents an integer number (byte).

Character encoding (graphics symbols), e.g., ASCII – American Standard Code for Information Interchange.

The value of char can be written as constant, e.g., 'a'.

```
char c = 'a';
printf("The value is %i or as char '%c'\n", c, c);
```

lec03/char.c

```
clang char.c -o char && ./char
The value is 97 or as char 'a'
```

■ There are defined several control characters for output devices.

The so-called escape sequences.

```
■ \t - tabular, \n - newline,
```

■ \a - beep, \b - backspace, \r - carriage return,

■ \f – form feed, \v – vertical space

Boolean type – **Bool**

■ In C99, the logical data type _Bool has been introduced.

```
_Bool logic_variable;
```

- The value *true* is any value of the type int different from 0.
- In the header file stdbool.h, values of true and false are defined together with the type bool.

Using preprocessor.

```
#define false 0
#define true 1
#define bool _Bool
```

- In the former (ANSI) C, an explicit data type for logical values is not defined.
 - A similar definition as in <stdbool.h> can be used.

```
#define FALSE 0
```

Arrays

Type Conversions – Cast

- Type conversion transforms value of some type to the value of different type.
- Type conversion can be.
 - Implicit automatically, e.g., by the compiler for assignment;
 - Explicit must be prescribed using the cast operator.
- Type conversion of the int type to the double type is implicit.

Value of the int type can be used in the expression, where a value of the double type is expected. The int value is automatically converted to the double value.

Example

Implicit type conversion is safe.

Explicit Type Conversion

- Tranformation of values of the double type to the int type has to be explicitly prescribed by the cast operator.
- The franctional part is truncated.

Explicit type conversion can be potentially dangerous.

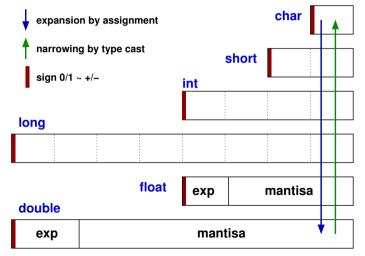
```
double d = 1e30;
int i = (int)d;
// i is -2147483648
// which is ~ -2e9 vs 1e30
long 1 = 500000000L;
int i = (int)1;
// i is 705032704
// (truncated to 4 bytes)
```

lec03/demo-type_conversion.c

Arrays

Type Cast of Numeric Types

Basic data types are mutually incompatible, but their values can be transformed by type cast.



Array

• A data structure to store several data values of the same type, e.g., int array[10];.

Values are stored in a continuous block of memory.

- Each element has identical size, and thus its relative address from the beginning of the array is uniquely defined.
 - Elements can be addressed by order of the element in the array.

■ The variable of the array type represents the address of the memory, where the particular values are stored.

 $Address = 1st_element_address + size_of_the_type * index_of_the_element$

- The memory is allocated by the definition of the array variable.
 - The array always has a particular size, defined by the number of the elements or automatically allocated by the compiler.
- Once the array is defined, its size cannot be changed!

Array Definition

Numeric Types, Character, Bool

 Definition consists of the type (of the array elements), name of the variable, and size (the number of elements) in the [] brackets.

```
type array_variable [];
```

i is also the array subscripting operator.

```
array_variable [index]
```

```
Example of array of int elements
int array[10];

printf("Size of array %lu\n", sizeof(array));
printf("Item %i of the array is %i\n", 4, array[4]);

Size of array 40
Item 4 of the array is -5728
```

Values of individual elements are not initialized!

C does not check the validity of the array index during the program runtime!

Arrays – Example

Definition of 1D and two-dimensional arrays.

- Accessing elements of the array m[1][2] = 2*1;.
- Example of the array definition and accessing its elements.

```
#include <stdio.h>
                                                                        Size of array: 20
                                                                        Item[0] = 1
   int main(void)
                                                                        Item[1] = 0
                                                                        Item[2] = 740314624
       int array[5];
                                                                        Item[3] = 0
                                                                        Item[4] = 0
       printf("Size of array: %lu\n", sizeof(array));
       for (int i = 0; i < 5; ++i) {
          printf("Item[%i] = %i\n", i, array[i]);
10
                                                                               lec03/arrav.c
11
      return 0:
12
```

Array in a Function and as a Function Argument

Array defined in a function is a local variable.

- Array (as any other local variable) is automatically created at the definition, and it is automatically
 destroyed at the end of the block (function). The memory is automatically allocated and released.
- Local variables are stored at the stack, which is usually relatively small.
- Therefore, large arrays might be rather allocated dynamically (in the so called heap memory) using pointers.
- Array can be argument of a function.

```
void fce(int array[]);
```

However, the value is passed as pointer!

Pointer

• Pointer is a variable storing an address where the value of the particular type is stored.

For 64-bit systems, it is like a long variable, but its value is iterpreted as a memory address.

- Pointer refers to the memory location where a value is stored.
- Pointer is of type of the data it can refer.

Type is important for the pointer arithmetic and accessing the value referred to by the pointer.

- Pointer to a value (variable) of primitive types: char, int,
- "Pointer to an array"; pointer to function; pointer to a pointer.
- Pointer can also be of general (without) type, void pointer. A general memory address.
 - Size of the variable (data) cannot be determined from the void pointer.
- In general, pointer can point to any address.

Programmer is responsible to point to memory, where data are stored.

Empty address is defined by the symbolic constant NULL.

Provably invalid address.

C99 - int value 0 can be used as well.

Pointers allow to write efficient codes, but they can also be sources of many bugs. Therefore, acquired knowledge of the indirect addressing and memory organization is crucial.

Address and Indirect Operators

- Address operator &.
 - It returns the address of the memory location, where the value of the variable is stored.
 & variable
- Indirect operator *
 - Returns the I-value corresponding to the value at the address stored in the pointer variable.
 - *variable

Variable is of the pointer type.

Allows reading and writing values from/to the memory addressed by the pointer's value.

```
*p = 10; // write value 10 to the address stored in the p variable
int a = *p; // read value from the address stored in p
```

■ The address can be printed using "%p" in the printf() function.

```
int a = 10;
int *p = &a;
printf("Value of a %i, address of a %p\n", a, &a);
printf("Value of p %p, address of p %p\n", p, &p);
Value of a 10, address of a 0x7ffffffffe95c
Value of p 0x7ffffffffe95c, address of p 0x7ffffffffe950
```

Pointer – Examples 1/2

```
int i = 10; // variable of the int type
           // &i - adresa of the variable i
int *pi; // declaration of the pointer to int
           // pi pointer to the value of the int type
           // *pi value of the int type
pi = &i; // set address of i to pi
int b: // int variable
b = *pi; // set content of the addressed reference
           // by the pi pointer to the to the variable b
```

Pointer – Examples 2/2

```
printf("i: %d -- pi: %p\n", i, pi); // 10 0x7fffffffe8fc
printf("&i: %p -- *pi: %d\n", &i, *pi); // 0x7fffffffe8fc 10
printf("*(&)i: %d -- &(*pi): %p\n", *(&i), &(*pi));
printf("i: %d -- *pj: %d\n", i, *pj); // 10 10
i = 20:
printf("i: %d -- *pj: %d\n", i, *pj); // 20 20
printf("sizeof(i): %lu\n", sizeof(i)); // 4
printf("sizeof(pi): %lu\n", sizeof(pi));// 8
long 1 = (long)pi;
printf("0x%1x %pn", 1, pi); /* print 1 as hex -- %1x */
// 0x7fffffffe8fc 0x7fffffffe8fc
1 = 10:
pi = (int*)1; /* possible but it is nonsense */
printf("1: 0x%lx %p\n", 1, pi); // 0xa 0xa
```

lec03/pointers.c

Pointers and Coding Style

- The pointer type is denoted by the * character.
- * can be attached to the type name or the variable name.
- * attached to the variable name is preferred to avoid oversight errors.

Only a is the pointer.

All variables are pointers.

- Pointer to a pointer to a value of char type is char **a;.
- Writting pointer type (without variable): char* or char**.
- Pointer to a value of empty type.

Guaranteed not valid address has the symbolic name NULL.

Defined as a preprocessor macro (0 can be used in C99).

- Variables in C are not automatically initialized, and therefore, pointers can reference any address in the memory after definition.
- Thus, it may be suitable to explicitly initialize pointers to 0 or NULL.

```
E.g., int *i = NULL;
```

Part II

Functions and Memory Classes

Passing Arguments to Function

Functions and Passing Arguments

- In C, function argument is passed by its value.
- Arguments are local variables (allocated on the stack), and they are initialized by the values passed to the function.

```
void fce(int a, char *b)
{ /*
    a - local variable of the int type (stored on the stack)
    b - local variable of the pointer to char type (the value
    is address) the variable b is stored on the stack */
}
```

Change of the local variable does not change the value of the variable (passed to the function) outside the function.

It is a new local variable allocated on the stack and initialized by the passed value.

However, by passing a pointer, we have access to the address of the original variable; so, we can change the value at the passed address.

We can achieve a similar behaviour as passing by reference.

Passing Arguments – Example

- The variable a is passed by it value.
- The variable b "implements calling by reference."

```
void fce(int a, char* b)
 a += 1:
   (*b)++:
int a = 10:
char b = \dot{A};
printf("Before call a: %d b: %c\n", a, b);
fce(a, &b):
printf("After call a: %d b: %c\n", a, b);
```

Program output

Before call a: 10 b: A After call a: 10 b: B

lec03/function call.c

Passing Arguments to the Program

We can pass arguments to the main() function during program execution.

```
#include <stdio.h>
                                                                   clang demo-arg.c -o arg
   int main(int argc, char *argv[])
                                                                    ./arg one two three
                                                                   Number of arguments 4
      printf("Number of arguments %i\n", argc);
                                                                   argv[0] = ./arg
      for (int i = 0; i < argc; ++i) {
                                                                   argv[1] = one
          printf("argv[%i] = \frac{\pi}{s}", i, argv[i]);
                                                                   argv[2] = two
                                                                   argv[3] = three
      return argc > 1 ? 0 : 1;
10
                                                                              lec03/demo-arg.c
```

■ The program return value is passed by return in main().

```
./arg >/dev/null; echo $?
./arg first >/dev/null; echo $?
```

In shell, the program return value is stored in \$?, which can be print by echo.

Scope of Variables

>/dev/null redirect the standard output to /dev/null.

Program Interaction using stdin, stdout, and stderr

- The main function int main(int argc, char *argv[]).
 - The program arguments are passed to the program as text strings.
 - We can receive return value of the program.

By convention, 0 without error, other values indicate some problem.

• At runtime, we can read from stdin and print to stdout.

E.g., using scanf() or printf()

• We can redirect stdin and stdout from/to a file.

In such a case, the program does not wait for the user input (pressing "Enter").

• In addition to stdin and stdout, each (terminal) program has standard error output (stderr), which can be also redirected.

```
./program <stdin.txt >stdout.txt 2>stderr.txt
```

- Instead of scanf() and printf() we can use fscanf() and fprintf().
 - The first argument of the functions is a file, but they behave identically.
 - "File names" stdin, stdout and stderr are defined in <stdio.h>.

Functions and Passing Arguments

Memory Classes

Functions and Passing Arguments

```
#include <stdio.h>
   int main(int argc, char *argv[])
4
5
6
      int ret = 0;
      fprintf(stdout, "Program has been called as %s\n", argv[0]);
7
      if (argc > 1) {
8
         fprintf(stdout, "1st argument is %s\n", argv[1]);
      } else {
10
         fprintf(stdout, "1st argument is not given\n");
11
         fprintf(stderr, "At least one argument must be given!\n");
12
         ret = -1:
13
14
15
      return ret:
                                                                      lec03/demo-stdout.c
16
  Example of the output - clang demo-stdout.c -o demo-stdout.
                                              ./demo-stdout 2>stderr
./demo-stdout; echo $?
                                              Program has been called as ./demo-stdout
Program has been called as ./demo-stdout
                                              1st argument is not given
1st argument is not given
At least one argument must be given!
                                              ./demo-stdout ARGUMENT 1>stdout; echo $?
255
```

Computers with Program Stored in the Operating Memory

- Program instructions are read from the computer memory.
- It provides great flexibility in creating the list of instructions.
 The program can be arbitrarily changed.
- Von Neumann architecture is the computer architecture with program and data in the same memory type.

John von Neumann (1903–1957)

- Address of the currently executed instruction is stored in the Program Counter (PC).
- Calling a function is setting the PC to the address where the function implementation (as a sequence of instructions) starts.
- Branching is a "jump" to a block of instructions, e.g., if-else.
- Calling function or jumps need to manage passing function arguments, return values, or location variables.

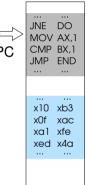
arguments, return values, or location variables.

Auto variables using stack.

The architecture also allows that a pointer can address not only to data but also to the part of the memory where the program is stored.

Pointer to a function

Memory



Program

list of
instructions

Data values of variables

Functions and Passing Arguments

Program Memory Organization

- The memory of the program can be categorized into five parts.
- Stack local variables, function arguments, return value.

Automatically managed

Heap - dynamic memory (malloc(), free()).

Managed by the programmer.

 Static – global or "local" static variables.

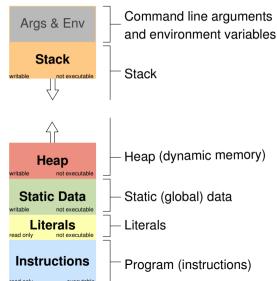
Initialized at the program start.

 Literals – values written in the source code, e.g., strings.

Initialized at the program start.

Program – machine instructions.

Initialized at the program start.



Scope of Local Variables

Local variables are declared (and valid) inside a block or function.

```
int a = 1; // global variable
  void function(void)
   { // here, a represents the global variable
      int a = 10; // local variable a shadowing the global a
      if (a == 10) {
         int a = 1; // new local variable a; access to the
                     // former local a is shadowed
8
         int b = 20; // local variable valid inside the block
         a = b + 10; // the value of the variable a is 11
10
      } // end of the block
11
      // here, the value of a is 10, it is the local
12
      // variable from the line 5
13
14
      b = 10: // b is not valid (declared) variable
15
16
```

Global variables are accessible "everywhere" in the program, but they can be shadowed by a local variable of the same name. Shadowed variables can be accessed using the specifier extern in a block.

http://www.tutorialspoint.com/cprogramming/c_scope_rules.htm

Variables and Memory Allocation

- Memory allocation is determination of the memory space for storing variable value.
- For local variables (the function arguments), the memory is allocated during the function call.
 - The memory is allocated until the function return.
 - It is automatically allocated from reserved space called Stack.

The memory is released for the further usage.


- The exceptions are local variables with the specifier static.
 - Regarding the scope, they are local variables.
 - But the value is preserved after the function/block end.
 - They are stored in the static part of the memory.
- Dynamic allocation of the memory library, e.g., <stdlib.h>.
 - The memory allocation is by the malloc() function.
 - Alternative memory management libraries exist, e.g., with garbage collector boehm-gc.
 - The memory is allocated from the reserved part of the memory called Heap.

Stack

Functions and Passing Arguments

- Memory blocks allocated to local variables and function arguments are organized in into stack.
- The memory blocks are "pushed" and "popped."
 - The last added block is always popped first.

LIFO - last in, first out.



The function call is also stored in the stack.

The return value and also the value of the "program counter" denoted the location of the program at which the function has been called.

The variables for the function arguments are allocated on the stack.

By repeated recursive function calls, the memory reserved for the stack can be depleted, and the program is terminated with an error.

Memory Classes

Recursive Function Call – Example

Try yourself to execute the program with a limited stack size, set by ulimit.

```
#include <stdio.h>
   void printValue(int v)
4
      printf("value: %i\n", v);
      printValue(v + 1):
7
8
   int main(void)
10
      printValue(1);
11
12
```

```
clang demo-stack_overflow.c
ulimit -s 1000; ./a.out | tail -n 3
value: 31730
value: 31731
Segmentation fault
ulimit -s 10000;
                  ./a.out | tail -n 3
value: 319816
value: 319817
Segmentation fault
```

lec03/demo-stack_overflow.c

Comment – Coding Style and return 1/2

return terminates the function call and pass the value (if any) to the calling function.

```
int doSomeThingUseful() {
   int ret = -\bar{1}:
   return ret;
```

Functions and Passing Arguments

How many times return should be placed in a function?

```
int doSomething() {
int doSomething() {
   if (
                                                 if (cond1) {
         !cond1
                                                    return 0:
       && cond2
       && cond3
                                                 if (!cond2) {
                                                    return 0:
      ... do some long code ...
                                                 if (!cond3) {
   return 0:
                                                    return 0:
                                                 ... some long code ....
    http://llvm.org/docs/CodingStandards.html
                                                 return 0:
```

Inversion - see "Why You Shouldn't Nest Your Code" - https://youtu.be/CFRhGnuXG-4.

Comment – Coding Style and return 2/2

Functions and Passing Arguments

• Calling return at the beginning can be helpful.

E.g., we can terminate the function based on the value of the passed arguments.

However, coding style can prescribe to use only a single return in a function.

Provides a great advantage to identify the return, e.g., for further processing of the function return value.

It is not recommended to use else immediately after return (or other interruption of the program flow), e.g., see the example.

```
case 10:
    if (...) {
        return 1;
    } else {
        if (cond) {
            return -1;
        } else {
            break;
        }
    }
}
```

Variables

- Variables denote a particular part of the memory and can be divided according to the type of allocation.
 - Automatic allocation is performed for the definition of local variables. The memory space is allocated on the stack, and the memory of the variable is automatically released at the end of the variable scope.
 - Dynamic allocation is not directly supported by the C programming language, but it is provided by library functions.

```
E.g., malloc() and free() from the standard C library <stdlib.h> or <malloc.h>.
```

Static allocation is performed for the definition of static and global variables. The memory space is allocated during the program start. The memory is never released (only at the program exit).

http://gribblelab.org/CBootcamp/7 Memory Stack vs Heap.html

Scope of Variables

Variable Definition/Declaration

- The variable definition/declaration has the general form declaration-specifiers declarators;
- Declaration specifiers are:
 - Storage classes: at most one of the auto, static, extern, register.

Using extern it becomes the variable declaration.

Scope of Variables

■ Type quantifiers: const. volatile, restrict.

None or more type quantifiers are allowed.

■ Type specifiers: void, char, short, int, long, float, signed, unsigned. In addition, struct and union type specifiers can be used. Finally, own types defined by typedef can be used as well.

Reminder from the first lectures.

Variables – Storage Classes Specifiers (SCS)

- auto (local) Temporary (automatic) variable is used for local variables declared inside a function or block. Implicit specifier, the variables is on the stack.
- register Suggest (to the compiler) to store the variable in the CPU register (hint).

Note that a register variable does not have memory address; thus, it is not **l-value!**It might not be necessary for modern compilers with advanced optimizations.

static

Functions and Passing Arguments

- Inside a block {...} the variable is defined as static, and its value is preserved even after leaving the block It exists for the whole program run. It is stored in the static (global) part of the data memory (static data).
- 2. Outside a block the variable is stored in the **static data**, but its visibility is restricted to a module
- extern extends the visibility of the global module variables from the module to the other parts of the program.
 - Global variables with the extern specifier are stored in the static data.

Comment – Variables and Assignment

Functions and Passing Arguments

- Variables are defined by the type name and name of the variable.
 - Lower case names of variables are preferred.
 - Use underscore _ or camelCase for multi-word names.
 - Define each variable on a new line int n: int number_of_items;

```
■ The assignment statement is the assignment operating = and :.
```

- The left side of the assignment must be the I-value location-value, left-value it has to represent a memory location where the value can be stored.
- Assignment is an expression, and it can be used whenever an expression of the particular type is allowed. Storing the value to left side is a side effect.

```
/* int c. i. i: */
i = j = 10;
if ((c = 5) == 5) {
  fprintf(stdout, "c is 5 \n");
} else {
   fprintf(stdout, "c is not 5\n");
```

lec03/assign.c

https://en.wikipedia.org/wiki/CamelCase

53 / 61

Memory Classes

Part III

Part 3 – Assignment HW 02

HW 02 / HW 2 - Assignment

Topic: Prime Factorization

```
(B3B36PRG) Mandatory: 2 points; Optional: none; Bonus: 4 points (BAB36PRGA) Mandatory: 3 points; Optional: none; Bonus: 5 points
```

- Motivation: Loops, variables and their internal representation in a computational task.
- Goal: Familiarize with the algorithmic solution of the computational task.
- Assignment: https://cw.fel.cvut.cz/wiki/courses/b3b36prg/hw/hw02 https://cw.fel.cvut.cz/wiki/courses/bab36prga/hw/hw2
 - Read sequence of positive integer values, less than 10⁸, but still representable as 64-bit integer, and compute their prime factorization using Sieve of Eratosthenes.

```
https://en.wikipedia.org/wiki/Sieve_of_Eratosthenes
```

- Bonus assignment an extension of the prime factorization for integer values with up to 100 digits. Notice, the input values are such that, the greatest number in the factorization is always less than 10⁶.
- (B3B36PRG) Deadline: 25.03.2023, 23:59 AoE (bonus 26.5.2023, 23:59 CEST)
- (BAB36PRGA) Deadline: 25.03.2023, 23:59 AoE (bonus 26.5.2023, 23:59 CEST)

Part IV

Part 4 – Coding Examples (optional)

Coding Example – Pointers in Swap Function 1/2

- Implement a function that swap values of two variables swap.
- The swap of the variables' values can be implemented using temporary variable.

```
int a = 10;
int b = 20;
int t = a;
a = b;
b = t;
```

- However, passing the integer values of the variables into a function void swap(int a, int b); does not yield the expected result.
- It is because new local variables are defined.

```
int main(void)
   int a = 10:
   int b = 20;
   printf("a: %d b: %d\n", a, b);
   swap(a, b);
   printf("a: %d b: %d\n", a, b);
void swap(int a, int b)
   int t = a:
   a = b:
   b = t:
$ clang swap.c -o swap && ./swap
a: 10 b: 20
```

Coding Example – Pointers in Swap Function 2/2

- We need to pass addresses of the local variables
 a and b defined in the calling (main) function.
- Then, we can access the values at the passed addresses using indirect addressing operator *, e.g., int t = *a;.
- The variables a and b in the main function are integer values.

Most likely sizeof(a) would be 4 bytes.

The variables a and b in the swap function are pointers to integer values.

Most likely sizeof(a) would be 8 bytes.

Most likely sizeof(*a) would be 4 bytes (int).

Try and experiment with the code yourself! Add prints, e.g., using printf("%p" ...);.

```
void swap(int *a, int *b);
int main(void)
   int a = 10:
   int b = 20:
   printf("a: %d b: %d\n", a, b);
   swap(&a, &b);
   printf("a: %d b: %d\n", a, b);
void swap(int *a, int *b)
   int t = *a;
   *a = *b:
   *b = t:
$ clang swap.c -o swap && ./swap
a: 10 b: 20
a: 20 h: 10
```

Summary of the Lecture

Topics Discussed

- Data types
- Arrays
- Pointers
- Memory Classes
- Next: Arrays, strings, and pointers.