Introduction to Robotics

Jan Faigl

Department of Computer Science Faculty of Electrical Engineering

Czech Technical University in Prague

Lecture 01

B4M36UIR – Artificial Intelligence in Robotics

Jan Faigl, 2020

B4M36UIR - Lecture 01: Introduction to Robotics

Part I

Part 1 – Course Organization

Overview of the Lecture

- Part 1 Course Organization
 - Course Goals
 - Means of Achieving the Course Goals
 - Evaluation and Exam
- Part 2 Introduction to Robotics
 - Robots and Robotics
 - Challenges in Robotics
 - What is a Robot?
 - Locomotion

B4M36UIR – Lecture 01: Introduction to Robotics

Course and Lecturers

Jan Faigl, 2020

1 / 51

■ B4M36UIR - Artificial Intelligence in Robotics

https://cw.fel.cvut.cz/wiki/courses/b4m36uir/

prof. Ing. Jan Faigl, Ph.D.

Center for Robotics and Autonomous Systems (CRAS)

http://robotics.fel.cvut.cz

■ Computational Robotics Laboratory (ComRob)

http://comrob.fel.cvut.cz

Mgr. Pavel Rytíř, Ph.D. (game theory lecturer)

- Department of Computer Science http://cs.fel.cvut.cz
- Artificial Intelligence Center (AIC) http://aic.fel.cvut.cz



2 / 51

Jan Faigl, 2020 B4M36UIR – Lecture 01: Introduction to Robotics 3 / 51 Jan Faigl, 2020 B4M36UIR – Lecture 01: Introduction to Robotics 4 / 51

Course Goals

- Master (yourself) with applying AI methods in robotic tasks
 - Labs, homeworks, projects, and exam
- Become familiar with the notion of intelligent robotics and autonomous systems
- Acquire knowledge of robotic data collection planning
- Acquire experience on combining approaches in autonomous robot control programs Integration of existing algorithms (implementation) in mission planning software and robot control program
- **Experience** solution of robotic problems

Hands-on experience!

Course Organization and Evaluation

- B4M36UIR and BE4M36UIR Artificial intelligence in robotics
- Extent of teaching: 2(lec)+2(lab);
- Completion: Z,ZK; Credits: 6; (1 ECTS Credit is about 25–30 hours, i.e., about 180 h in the total)
 - Lectures and labs: 3 hours per week, i.e., 42 h in the total
 - Exam including preparation: 10 h
 - Tasks and project: about 9 hours per week

Z - ungraded assessment, ZK - exam

- Ongoing work during the semester labs' tasks, homeworks, and semestral project Be able to independently work with the computer in the lab (class room)
- Exam test
- Attendance to labs and successful evaluation of homeworks and semester project

Jan Faigl, 2020

B4M36UIR - Lecture 01: Introduction to Robotics

Jan Faigl, 2020

5 / 51

B4M36UIR - Lecture 01: Introduction to Robotics

Resources and Literature

MIT Press, 2007

Introduction to Al Robotics, Robin R. Murphy MIT Press, 2000

First lectures for the background and context




First lectures for the background and context



The Robotics Primer, Maja J. Mataric

http://planning.cs.uiuc.edu



- Lectures "comments" on the textbooks, slides, and your notes
- Selected research papers further specified during the course

Further Books 1/2

Principles of Robot Motion: Theory, Algorithms, and Implementations, H. Choset, K. M. Lynch, S. Hutchinson, G. Kantor, W. Burgard, L. E. Kavraki and S. Thrun MIT Press, Boston, 2005







6 / 51





B4M36UIR - Lecture 01: Introduction to Robotics Jan Faigl, 2020 B4M36UIR - Lecture 01: Introduction to Robotics 7 / 51

Further Books 2/2

Robot Motion Planning and Control, Jean-Paul Laumond Lectures Notes in Control and Information Sciences, 2009

http://homepages.laas.fr/jpl/book.html

Probabilistic Robotics. Sebastian Thrun, Wolfram Burgard, Dieter Fox MIT Press, 2005

http://www.probabilistic-robotics.org/

Robotics, Vision and Control: Fundamental Algorithms in MATLAB, Peter Corke

Springer, 2011

http://www.petercorke.com/RVC1/







9 / 51

Lectures – Winter Semester (WS) Academic Year 2020/2021

■ Schedule for the academic year 2020/2021

http://www.fel.cvut.cz/en/education/calendar.html

- Lectures:
 - Karlovo náměstí, Room No. KN:E-126, Monday, 9:15–10:45
- 14 teaching weeks

13 lectures

■ 28.09.2020 (Monday) St. Wenceslas Day

Jan Faigl, 2020 B4M36UIR - Lecture 01: Introduction to Robotics

Jan Faigl, 2020

B4M36UIR - Lecture 01: Introduction to Robotics

10 / 51

Teachers

- Ing. Petr Čížek Lab supervisor
- Ing. Miloš Prágr Mobile robot exploration
- Ing. Petr Váňa Multi-goal planning
- Ing. David Milec Game theory









Communicating Any Issue Related to the Course

- Ask the lab teacher or the lecturer
- Use e-mail for communication
 - Use your faculty e-mail
 - Put UIR or B4M36UIR, BE4M36UIR to the subject of your message
 - Send copy (Cc) to lecturer/teacher or uir-teachers at fel dot cvut dot cz

Jan Faigl, 2020 B4M36UIR - Lecture 01: Introduction to Robotics 11 / 51 Jan Faigl, 2020 B4M36UIR - Lecture 01: Introduction to Robotics 12 / 51

Computers and Development Tools

Network boot with home directories (NFS v4)

Data transfer and file synchronizations - ownCloud, SSH, FTP, USB

- Python or/and C/C++ (gcc or clang)

http://www.coppeliarobotics.com/

Open Motion Planning Library (OMPL)

http://ompl.kavrakilab.org/

- Sources and libraries provided by Computational Robotics Laboratory and Game Theory group
- Any other open source libraries

■ CoppeliaSim - robotic simulator

- Gitlab FEL https://gitlab.fel.cvut.cz/
- FEL Google Account access to Google Apps for Education

See http://google-apps.fel.cvut.cz/

- (IEEE Xplore, ACM, Science Direct, Springer Link)
 - IEEE Robotics and Automation Letters (RA-L), IEEE Transactions on Robotics (T-RO), International Journal of Robotics Research (IJRR), Journal of Field Robotics (JFR), Field Robotics (FR), Robotics and Autonomous Robots (RAS), Autonomous Robots (AuRo), etc.
 - IEEE/RSJ International Conference on Intelligent Robots and Systems (IROS), Robotics: Science and Systems (RSS), IEEE International Conference on Robotics and Automation (ICRA), European Conference on Mobile Robots (ECMR), etc.

B4M36UIR - Lecture 01: Introduction to Robotics Jan Faigl, 2020

Jan Faigl, 2020 13 / 51

B4M36UIR - Lecture 01: Introduction to Robotics 14 / 51

Tasks - Labs and Homeworks

- Autonomous robotic information gathering (14 points)
 - T1a-control (3 points) Open-loop robot motion control
 - T1b-reactive (3 points) Reactive obstacle avoidance
 - T1c-map (2 points) Map building (map building of sensory perception)
 - T1d-plan (3 points) Grid based path planning
 - T1e-expl (3 points) Mobile robot exploration

Robotic information gathering

- Bonus T1-bonus (5 points) Incremental path planning (D* Lite)
- Multi-goal path planning (MTP) TSP-like problem formulations (10 points)
 - T2a-tspn (5 points) Traveling Salesman Problem with Neighborhood (TSPN)
 - T2b-dtspn (**5 points**) Curvature-constrained MTP Dubins TSPN
- Randomized sampling-based planning (10 points)
 - T3a-sampl (3 points) Randomized sampling-based motion planning
 - T3b-rrt (**7points**) Asymptotically optimal sampling-based motion planning
- Game theory in robotics (21 points)
 - T4a (3 points) Greedy policy in pursuit-evasion
 - T4b (6 points) Monte Carlo Tree Search policy in pursuit-evasion
 - T4c (6 points) Value-iteration policy in pursuit-evasion
 - T4d (6 points) Patrolling in polygonal environment
- All tasks must be submitted to award the ungraded assessment and late submission are be penalized!
- The minimal scoring from homeworks is 30 points.

Tasks - Labs, Homeworks, and Projects

 Several task assignments during the labs that are expected to be solved partially during the labs, but most likely as homeworks using

BRUTE - https://cw.felk.cvut.cz/upload

- Mandatory homeworks (50 pts) organized in four thematic topics
 - Autonomous robotic information gathering (14 pts + 5 bonus pts) Exploration – robot control, sensing, and mapping
 - Multi-goal planning (10 pts)
 - Randomized sampling-based planning (10 pts)
 - Game theory in robotics (21 pts)
- One bonus task on Incremental Path Planning (5 pts)
- Project can be scored up to (30 pts)

Project

- Autonomous robotic information gathering (up to 30 points)
 - Implement full exploration pipeline with CoppeliaSim
- Minimal required scoring from the projects is 10 points!
 - It can be achieved deployment first tasks results into full autonomous exploration pipeline, but must be perfect.
- Additional extensions are expected, e.g., in
 - Multi-robot exploration
 - Advanced exploration strategie, e.g., MinPos, MCTS-based, Task-allocaton, MTSP, etc.
 - Information theoretic-based decision-making
 - Distributed and decentralized approaches
- The deadline for the project is

20.12.2020 23:59 PDT

B4M36UIR - Lecture 01: Introduction to Robotics 15 / 51 Jan Faigl, 2020 16 / 51 B4M36UIR - Lecture 01: Introduction to Robotics

Course Evaluation

Points	Maximum Points	Required Minimum Points
Homeworks	55	30
Bonus Homework	5	0
Projects	30	10
Exam test	20	10
Total	110 points	50

- All homeworks have to be submitted
- 40 points from the semester are required for awarding ungraded assessment
- The course can be passed with ungraded assessment and exam
- All homeworks must be submitted and pass the evaluation

17 / 51 Jan Faigl, 2020 Jan Faigl, 2020 B4M36UIR - Lecture 01: Introduction to Robotics Robots and Robotics

·			I control	
Overview	\cap t	the	Lectur	DC
OVCIVICVV	Oi	LIIC	LCCLUI	-

1. Course information, Introduction to (AI) robotics

Public holiday - St. Wenceslas Day

- 2. Robotic paradigms and control architectures
- 3. Path planning Grid and graph-based path planning methods
- 4. Robotic information gathering Mobile robot exploration
- 5. Multi-goal (data collection) planning
- 6. Data collection planning with curvature-constrained paths
- 7. Randomized sampling-based motion planning methods
- 8. Game theory in robotics
- 9. Visibility based pursuit evaluation games (Game theory in robotics)
- 10. Patrolling games
- 11. Multi-robot planning
- 12. Localisation and mapping
- 13. Long-term navigation and spatio-temporal mapping

B4M36UIR - Lecture 01: Introduction to Robotics

Grading Scale

Points	Mark	Evaluation	
≥ 90	1	Excellent	
80–89	1,5	Very Good	
70–79	2	Good	
60–69	2,5	Satisfactory	
50-59	3	Sufficient	
< 50	4	Fail	
	80–89 70–79 60–69 50–59	≥ 90 1 $80-89$ 1,5 $70-79$ 2 $60-69$ 2,5 $50-59$ 3	

B4M36UIR - Lecture 01: Introduction to Robotics

Part II

Part 2 – Introduction to Robotics

19 / 51 Jan Faigl, 2020 B4M36UIR - Lecture 01: Introduction to Robotics 20 / 51 Robots and Robotics Challenges in Robotics What is a Robot? Robots and Robotics Challenges in Robotics What is a Robot?

What is Understood as Robot?



Rossum's Universal Robots (R.U.R)



Cyberdyne T-800

Industrial robots



NS-5 (Sonny)

Artificial Intelligence (AI) is probably most typically understand as an intelligent robot

B4M36UIR - Lecture 01: Introduction to Robotics

Robots and Robotics

Robots and Robotics

Intelligent Robots

■ React to the environment – sensing Adapt to the current conditions ■ Make decision and new goals

- Conventional robots needs separated and human inaccessible
- Collaborative robots share the working space with humans







behaviour is relatively well defined

 Adaptation and ability to solve complex problems are implemented as algorithms and techniques of Artificial Intelligence

In addition to mechanical and electronical design, robot

control, sensing, etc.

B4M36UIR - Lecture 01: Introduction to Robotics

E.g., in robotic exploration

Stacionary vs Mobile Robots

Jan Faigl, 2020

■ Robots can be categorized into two main groups





Stationary (industrial) robots

- Stationary robots defined (limited) working space, but efficient motion is needed ■ Motion planning tasks is a challenging problem
- Mobile robot it can move, and therefore, it is necessary to address the problem of navigation

Stationary Robots

working space because of safety reasons

Challenges in Robotics





Jan Faigl, 2020 B4M36UIR - Lecture 01: Introduction to Robotics 24 / 51 Jan Faigl, 2020 B4M36UIR - Lecture 01: Introduction to Robotics Robots and Robotics Challenges in Robotics What is a Robot? Robots and Robotics Challenges in Robotics

Types of Mobile Robots

- According to environment: ground, underground, aerial, surface, and underwater
- Based on the locomotion: wheeled, tracked, legged, modular













B4M36UIR - Lecture 01: Introduction to Robotics

26 / 51 Jan Faigl, 2020 B4M36UIR - Lecture 01: Introduction to Robotics

Challenges in Robotics

to be developed to address the nowadays and future challenges

■ Consumable robots – toys, vacuum cleaner, lawn mover, pool cleaner

Robotic Surgery

Jan Faigl, 2020

Robots and Robotics

■ Evolution of Laparoscopic Surgery

Complex operations with shorter postoperative recovery

 Precise robotic manipulators and teleoperated surgical robotic systems


Robotic arm of the Da Vinci surgical system

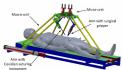
■ Further step is automation of surgical procedures

One of the main challenges is planning and navigation in tissue

Challenges in Robotics









Concept of the surgical

Surgical droid 2-1B

Artificial Intelligence and Robotics

Artificial Intelligence (AI) field originates in 1956 with the summary that a intelligent machine needs:

In addition to other technological challenges, new efficient AI algorithms have

Internal models of the world

Challenges in Robotics

Robotic companions

Robotic surgery

Search and rescue missions Extraterrestrial exploration

Multi-robot coordination

Autonomous vehicles – cars, delivery, etc.


- Search through possible solutions
- Planning and reasoning to solve problems
- Symbolic representation of information
- Hierarchical system organization
- Sequential program execution

M. Mataric. Robotic Primer

Al-inspired robot – Shakey

Artificial Intelligence laboratory of Stanford Research Institute (1966-1972)

 Shakey – perception, geometrical map building, planning, and acting - early Al-inspired robot with purely deliberative control



Jan Faigl, 2020 29 / 51 Jan Faigl, 2020 B4M36UIR - Lecture 01: Introduction to Robotics B4M36UIR - Lecture 01: Introduction to Robotics

Robots and Robotics Challenges in Robotics What is a Robot? Locomotion Robots and Robotics Challenges in Robotics What is a Robot? Locomotion

Robotics in B4M36UIR

- Fundamental problems related to motion planning and mission planning with mobile robots
- The discussed motion planning methods are general and applicable also into other domains and different robotic platforms including stationary robotic arms
- Robotics is interdisciplinary field
 - Electrical, mechanical, control, and computer engineering
 - Computer science filds such as machine learning, artificial intelligence, computational intelligence, machine perception, etc.
 - Human-Robot interaction and cognitive robotics are also related to psychology, brain-robot interfaces to neuroscience, robotic surgery to medicine, etc.

In B4M36UIR, we will touch a small portion of the whole field, mostly related to motion planning and mission planning that can be "encapsulated" as **robotic information gathering**

Jan Faigl, 2020 B4M36UIR – Lecture 01: Introduction to Robotics 31 / 51 Jan Faigl, 2020 B4M36UIR – Lecture 01: Introduction to Robotics

oots and Robotics Challenges in Robotics What is a Robot? Locomot

Embodiment

■ The robot body allows the robot to act in the physical world

E.g., to go, to move objects, etc.


- Software agent is not a robot
- Embodied robot is under the same physical laws as other objects
 - Cannot change shape or size arbitrarily
 - It must use actuators to move
 - It needs energy
 - It takes some time to speed up and slow down
- Embodied robot has to be aware of other bodies in the world
 - Be aware of possible collisions
- The robot body influences how the robot can move

Notice, faster robots look smarter

What is a Robot?

A robot is an autonomous system which exists in the physical world, can sense its environment, and can act on it to achieve some goals

- The robot has a physical body in the physical world embodiment
- The robot has sensors and it can sense/perceive its environment
- A robot has effectors and actuators – it can act in the environment
- A robot has controller which enables it to be autonomous



Robots and Robotics Challenges in Robotics What is a Robot?

Sensing / Perception

- Sensors are devices that enable a robot to perceive its physical environment to get information about itself and its surroundings
- Exteroceptive sensors and proprioceptive sensors
- Sensing allows the robot to know its state
- State can be observable, partially observable, or unobservable
 - State can be discrete (e.g., on/off, up/down, colors) or continuous (velocity)
 - State space consists of all possible states in which the system can be
 - space refers to all possible values
 - External state the state of the world as the robot can sense it
 - Internal state the state of the robot as the robot can perceive it
 E.g., remaining battery

E.g., remaining battery

Jan Faigl, 2020 B4M36UIR – Lecture 01: Introduction to Robotics 34 / 51 Jan Faigl, 2020 B4M36UIR – Lecture 01: Introduction to Robotics 35 / 51

Robots and Robotics Challenges in Robotics What is a Robot? Robots and Robotics Challenges in Robotics

Sensors

- Proprioceptive sensors measure internal state, e.g., encoders, inclinometer, inertial navigation systems (INS), compass, but also Global Navigation Satellite System (GNSS), e.g., GPS, GLONASS, Galileo, BeiDou
- Exteroceptive (proximity) sensors measure objects relative to the robot
 - Contact sensors e.g., mechanical switches, physical contact sensors that measure the interaction forces and torques, tactile sensors etc.
 - Range sensors measure the distance to objects, e.g., sonars, lasers, IR, RF, time-of-flight
 - Vision sensors complex sensing process that involves extraction, characterization, and information interpretation from images





36 / 51

B4M36UIR - Lecture 01: Introduction to Robotics

What is a Robot?

Effectors and Actuators

- Effector any device on a robot that has an effect on the environment
- Actuator a mechanism that allows the effector to execute an action or movement, e.g., motors, pneumatics, chemically reactive materials, etc.
- Electric motors Direct-Current (DC) motors, gears,
 - Servo motors can turn their shaft to a specific position

DC motor + gear reduction + position sensor + electronic circuit to control the motor









Hexapod with 3 servo motors (joints) per each leg has 18 servo motors in the total

Action

- Effectors enable a robot to take an action
 - They use underlying mechanisms such as muscles and motors called actuators
- Effectors and actuators provide two main types of activities
 - Locomotion moving around

Mobile robotics - robots that move around

■ Manipulation – handling objects

Robotic arms

■ Locomotion mechanisms – wheels, legs, modular robots, but also propellers etc.



With more and more complex robots, a separation between mobile and manipulator robots is less strict and robots combine mobility and manipulation

B4M36UIR - Lecture 01: Introduction to Robotics Jan Faigl, 2020 Challenges in Robotics

Degrees of Freedom (DOF)

- Degree of Freedom (DOF) is the minimal required number of independent parameters to completely specify the motion of a mechanical system *It defines how the robot can move* In 3D space, a body has usually 6 DOF (by convention)
 - Translational DOF x, y, z
 - Rotational DOF roll, pitch, and yaw



■ Controllable DOF (CDOF) – the number of the DOF that are controllable, i.e., a robot has an actuator for such DOF

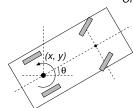
B4M36UIR - Lecture 01: Introduction to Robotics 38 / 51 Jan Faigl, 2020 B4M36UIR - Lecture 01: Introduction to Robotics Jan Faigl, 2020

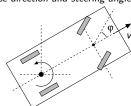
Robots and Robotics

DOF vs CDOF

- If a vehicle moves on a surface, e.g., a car, it actually moves in 2D
- The body is at the position $(x, y) \in \mathbb{R}^2$ with an orientation $\theta \in \mathbb{S}^1$
- A car in a plane has DOF = 3, (x, y, θ) but CDOF=2, (v, φ)

Only forward/reverse direction and steering angle can be controlled





- A car cannot move in an arbitrary direction, but 2 CDOF can get car to any position and orientation in 2D
- To get to a position, the car follows a continuous trajectory (path), but with discontinuous velocity Uncontrollable DOF makes the movement more complicated

Jan Faigl, 2020

40 / 51 B4M36UIR - Lecture 01: Introduction to Robotics Locomotion

Locomotion

- Locomotion refers how the robot body moves from one location to another location From the Latin Locus (place) and motion
- The most typical effectors and actuators for ground robots are wheels and legs
- Most of the robots need to be stable to work properly
 - Static stability a robot can stand, it can be static and stable Biped robots are not statically stable, more legs make it easier. Most of the wheeled robots are stable
 - Statically stable walking the robot is stable all the times

E.g., hexapod with tripod gait

 Dynamic stability – the body must actively balance or move to remain stable, the robots are called dynamically stable

E.g., inverse pendulum

Ratio of CDOF to the Total DOF

- The ratio of Controllable DOF (CDOF) to the Total DOF (TDOF) represents how easy is to control the robot movement
- Holonomic (CDOF=TDOF, the ratio is 1) holonomic robot can control all of its
- Nonholonomic (CDOF<TDOF, the ratio < 1) a nonholonomic robot has more DOF that it can control

■ Redundant (CDOF>TDOF, the ratio > 1) – a redundant robot has more ways of control







24 TDOF, 18 CDOF Hexapod walking

B4M36UIR - Lecture 01: Introduction to Robotics

Locomotion

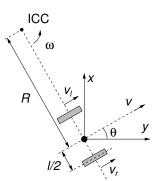
Locomotion - Wheel Robots

One of the most simple wheeled robots is differential drive robot

Challenges in Robotics

- It has two drived wheels on a common axis
- It may use a castor wheel (or ball) for stability
- It is nonholonomic robot

Omnidirectional robot is holonomic robot



- \mathbf{v}_l and \mathbf{v}_r are velocities along the ground of the left and right wheels, respectively
- \bullet $\omega = \frac{v_r v_l}{l}$, $R = \frac{l}{2} \frac{v_l + v_r}{v_r v_l}$
- For $v_l = v_r$, the robot moves straight ahead

R is infinite

■ For $v_l = -v_r$, the robot rotates in a place

R is zero

Simple motion control can be realized in a turn-move like schema

Further motion control using path following or trajectory following approaches with feedback controller based on the position of the robot to the path / trajectory B4M36UIR - Lecture 01: Introduction to Robotics

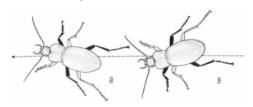
Jan Faigl, 2020

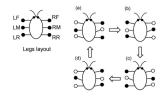
Robots and Robotics

Robots and Robotics Challenges in Robotics What is a Robot? Locomotion Robotics Challenges in Robotics What is a Robot? Locomotion

Locomotion - Legged Robots (Gaits)

- Gait is a way how a legged robot moves
- A gait defines the order how the individual legs lift and lower and also define how the foot tips are placed on the ground
- Properties of gaits are: stability, speed, energy efficiency, robustness (how the gait can recover from some failures), simplicity (how complex is to generate the gait)
- A typical gait for hexapod walking robot is tripod which is stable as at least three legs are on the ground all the times





Gullan et al., The Insects: An outline of entomology, 200

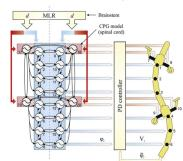
lida et al 200

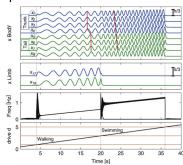
an Faigl, 2020 B4M36UIR - Lecture 01: Introduction to Robotics 45 / 51 Jan Faigl, 2020 B4M36UIR - Lecture 01: Introduction to Robotics

Robots and Robotics Challenges in Robotics What is a Robot? Locamotion Robotics Challenges in Robotics What is a Robot?

Central Pattern Generator (CPG)

- Central Pattern Generators (CPGs) are neural circuits to produce rhythmic patterns for various activities, i.e., locomotor rhythms to control a periodic movement of particular body parts
- Salamander CPG with 20 amplitude-controlled phase oscillators





Auke Jan Ijspeert, Neural Networks, 2008

Locomotion of Hexapod Walking Robot

■ Six identical leg each consisting of three parts called Coxa, Femur, and Tibia (3 DoF)







- The movement is a coordination of the stance and swing phases of the legs defined by the gait, e.g., tripod
- A stride is a combination of the leg movement with the foot tip on the ground (during the stance phase) and the leg movement in a particular direction (in the swing phase) within one gait cycle
- T_{Stance} , T_{Swing} , and $T_{Stride} = T_{Stance} + T_{Swing}$ defines the duty factor $\beta = T_{Stance} / T_{Stride}$ Tripod $\beta = 0.5$
- Various gaits can be created by different sequences of stance and swing phases

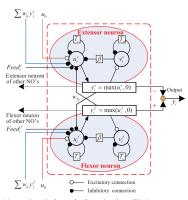
PAMASHID Lecture 01. Introduction to Polyetics

Example of Rhythmic Pattern Oscillator

- Matsuoka oscillator model based on biological concepts of the extensor and flexor muscles
- Van der Pol oscillator

$$\frac{d^2x}{dt^2} - \mu(1-x^2)\frac{dx}{dt} + x = 0$$

- The rhythmic patterns define the trajectory of the leg end point (foot tip)
- Joint angles can be computed from the foot tip coordinates using the Inverse Kinematics



Matsuoka, K. (1985). Sustained oscillations generated by mutually inhibiting neurons with adaptation. Biological Cybernetics 52, 367—376

An example of simple CPG to control hexapod walking robot will be shown during the labs

Jan Faigl, 2020 B4M36UIR – Lecture 01: Introduction to Robotics 47 / 51 Jan Faigl, 2020 B4M36UIR – Lecture 01: Introduction to Robotics 48 / 51

Robots and Robotics Challenges in Robotics What is a Robot? Locomotion Topics Discussed

Control Architectures

■ A single control rule may provide simple robot behaviour

Notice, controller can be feed-forward (open-loop) or feedback controller with vision based sensing

- Robots should do more than just avoiding obstacles
- The question is "How to combine multiple controllers together?"
- Control architecture is a set of guiding principles and constraints for organizing the robot control system
 - Guidelines to develop the robotic system to behave as desired

It is not necessary to know control architectures for simple robotic demos and tasks. But it is highly desirable to be aware of architectures for complex robots

Summary of the Lecture

Jan Faigl, 2020

B4M36UIR - Lecture 01: Introduction to Robotics

49 / 51

51 / 51

Jan Faigl, 2020

B4M36UIR - Lecture 01: Introduction to Robotics

50 / 51

Topics Discussed

Topics Discussed

- Information about the Course
- Overview of robots, robotics, and challenges
 - Robot Embodied software agent
 - Sensor, Controller, Actuators
 - Degrees of Freedom (DOF) and Controllable DOF
 - Mobile Robot Locomotion
 - Locomotion Gaits for Legged Robots
 - Central Pattern Generator
- Next: Robotic Paradigms and Control Architectures

Jan Faigl, 2020 B4M36UIR - Lecture 01: Introduction to Robotics