

VORONOI DIAGRAM

PETR FELKEL

FEL CTU PRAGUE

felkel@fel.cvut.cz

https://cw.felk.cvut.cz/doku.php/courses/a4m39vg/start

Based on [Berg] and [Mount]

Version from 8.11.2012

Talk overview

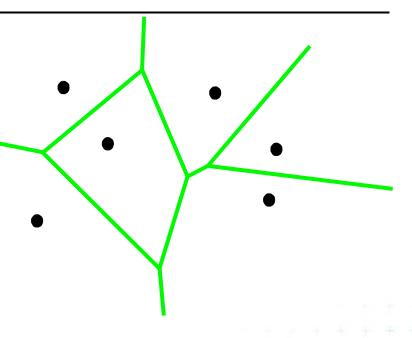
Definition and examples

Applications

Algorithms in 2D

- D&C O(n log n)


Sweep line O(n log n)







- One of the most important structure in Comp. geom.
- Encodes proximity information What is close to what?
- Standard VD this lecture
 - Set of points nDim
 - Euclidean space & metric
- Generalizations
 - Set of line segments or curves
 - Different metrics
 - Higher order VD's (furthest point)





Voronoi cell (for points in plane)

- Let $P = \{p_1, p_2, ..., p_n\}$ be a set of points (sites) in dDim space ... 2D space (plane) here
- Voronoi cell $V(p_i)$ is open!
 - = set of points closer to p_i than to any other site:

$$V(p_i) = \{q, \|p_i q\| < \|p_j q\|, \forall j \neq i\}, \text{ where } \|pq\| \text{ is the Euclidean distance between } p \text{ and } q$$

= intersection of open halfplanes

$$V(p_i) = \bigcap_{j \neq i} h(p_i, p_j)$$

 $h(p_i, p_j)$ = open halfplane -







Voronoi diagram (in plane)

Voronoi diagram Vor(P) of points P = what is left of the plane after removing all the open Voronoi cells Edge = collection of line segments (possibly unbounded) Vertex Region around Site (given point) the site is cel VoroGlide

Voronoi diagram (in plane)

= planar graph

- Subdivides plane into n cells (n = num. of input sites |P|)
- Edge = locus of equidistant pairs of points (cells)
 - = part of the bisector of these points
- Vertex = center of the circle defined by ≥ 3 points
 - => vertices have degree ≥ 3
- Number of vertices $n_v \le 2n 5 => O(n)$
- Number of edges $n_e \le 3n 6 => O(n)$ (only O(n) from $O(n^2)$ intersections of bisectors)
- In higher dimensions complexity from O(n) up to $O(n^{\lfloor d/2 \rfloor})$
- Unbounded cells belong to sites (points) on convex hull





Voronoi diagram examples

1 point 2 points 3 points

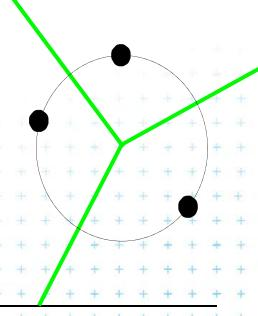
• • • • • • •

Cell

- The whole plain for 1 point
- Halfplane or strip for collinear points
- Convex (possibly unbounded) polygon

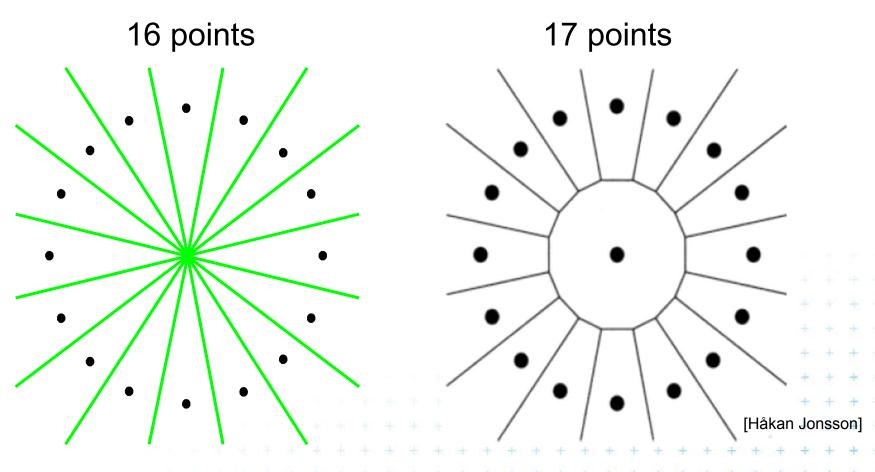
Edges of VD

- | lines for collinear points
- Halflines (for CH points)
- Line segments (for bounded cells)

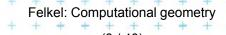




Voronoi diagram examples




Vertex with O(n) incident edges From total $|n_e| \le 3n - 6$ Cell with O(n) vertices From total $|n_{\nu}| \le 2n-5$





Voronoi diagram examples



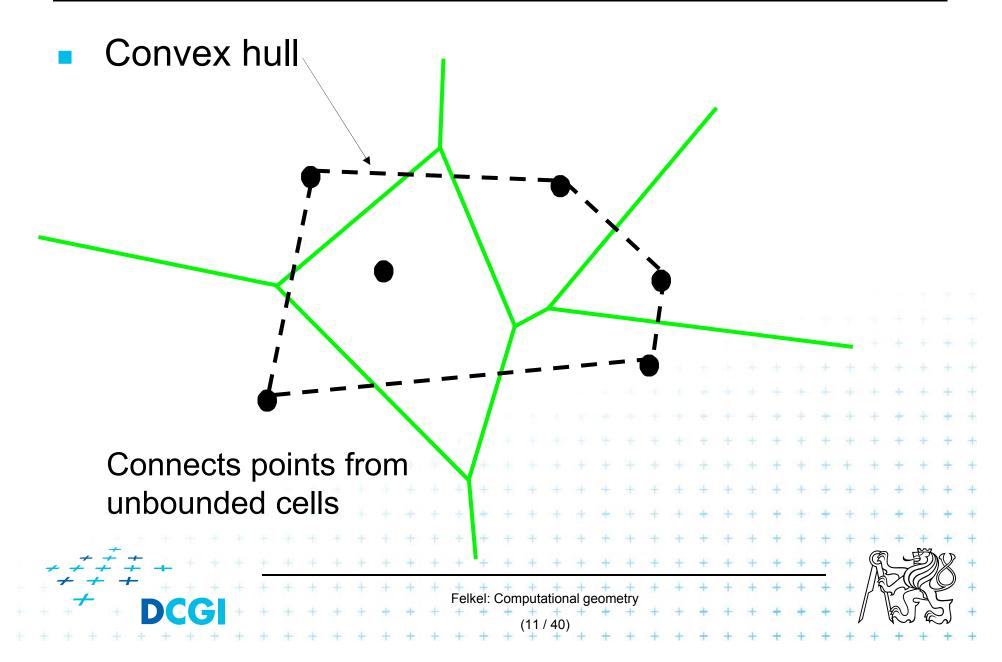
Voronoi diagram O(n) complexity derivation

- For n collinear sites n_v = 0, n_e = (n-1) both hold
- For non-collinear sites
 - Add extra VD vertex v in infinity $m_v = n_v + 1$
 - Apply Euler's formula: $m_v m_e + m_f = 2$
 - Obtain $(n_v + 1) n_e + n = 2$
 - Every VD edge has 2 vertices => $n_v = 2n_e$
 - Each VD vertex has degree ≥ 3
 - Sum of vertex degrees = 2x number of edges n_e (each counted twice) $2n_e \ge 3(n_v + 1)$ => $n_v \le 2n - 5$





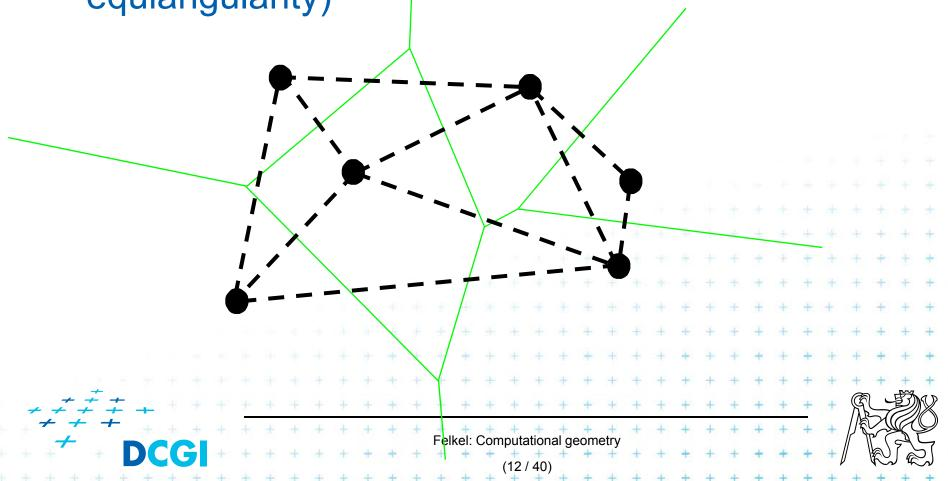
Voronoi diagram and convex hull



Delaunay triangulation

point set triangulation (straight line dual to VD)

maximize the minimal angle (tends to equiangularity)

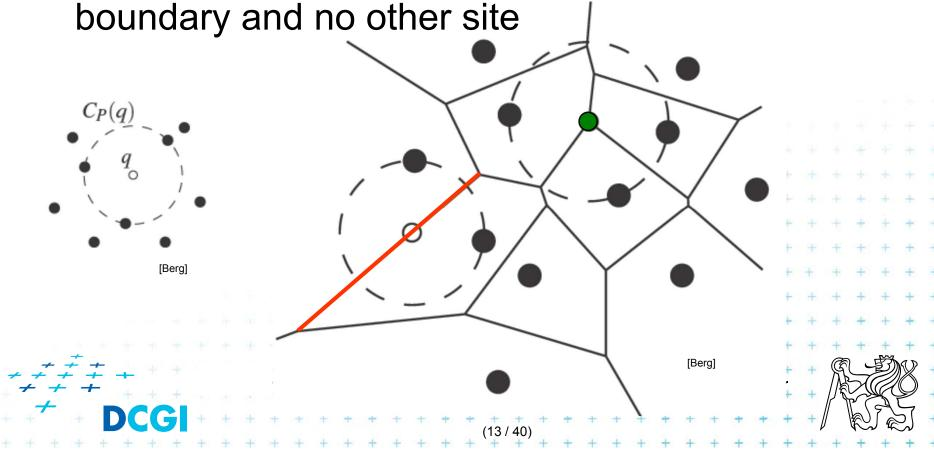


Edges, vertices and largest empty circles

Largest empty circle $C_P(q)$ with center in

1. In VD vertex q: has 3 or more sites on its boundary

2. On VD edge: contains exactly 2 sites on its



Some applications

- Nearest neighbor queries in Vor(P) of points P
 - Point q ∈ P ... search points across the edges around the cell q
 - Point q ∉ P ... point location queries see Lecture 2 (the cell where point q falls)
- Facility location (shop or power plant)
 - Largest empty circle
- Neighbors and Interpolation
 - Interpolate with the nearest neighbor,
 in 3D: surface reconstruction from points
- Art






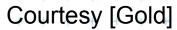
Voronoi Art





Voronoi Art









Algorithms in 2D

Fortune's Sweep lineO(n log n)





Divide and Conquer method

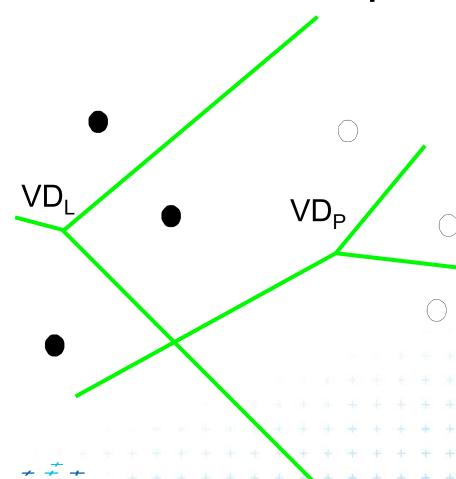
- Split points based on xcoord into L and R
- 2. Recursion on L and R1-3 points => return>3 points => recursion
- 3. Merge VD_L and VD_R
 - monotone chain
 - trim intersected edges
 - Add new edges from the chain

O(n log n)





Divide and Conquer method



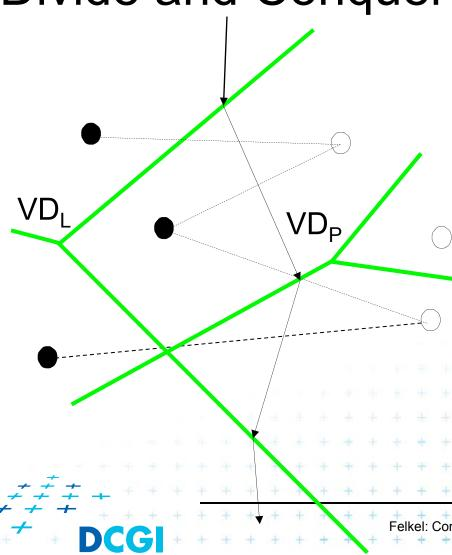
- Split points based on xcoord into L and R
- 2. Recursion on L and R1-3 points => return>3 points => recursion
- Merge VD_L and VD_R
 - monotone chain
 - trim intersected edges
 - Add new edges from the chain

O(n log n)

Felkel: Computational geometry



Divide and Conquer method

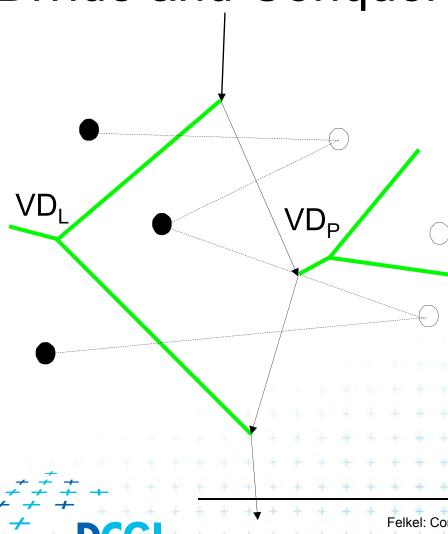


- Split points based on xcoord into L and R
- 2. Recursion on L and R1-3 points => return>3 points => recursion
- Merge VD_L and VD_R
 - monotone chain
 - trim intersected edges
 - Add new edges from the chain

O(n log n)

Felkel: Computational geometry

Divide and Conquer method



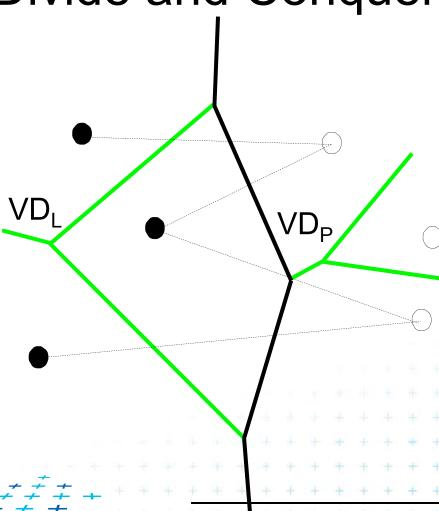
- Split points based on xcoord into L and R
- 2. Recursion on L and R1-3 points => return>3 points => recursion
- Merge VD_L and VD_R
 - monotone chain
 - trim intersected edges
 - Add new edges from the chain

O(n log n)

Felkel: Computational geometry

(21 / 40)

Divide and Conquer method



- Split points based on xcoord into L and R
- 2. Recursion on L and R1-3 points => return>3 points => recursion
- 3. Merge VD_L and VD_R
 - monotone chain
 - trim intersected edges
 - Add new edges from the chain

O(n log n)

Felkel: Computational geometry

(22 / 40)

Divide and Conquer method



- 3. Merge VD_L and VD_R
 - monotone chain

>3 points => recursion

- trim intersected edges
- Add new edges from the chain

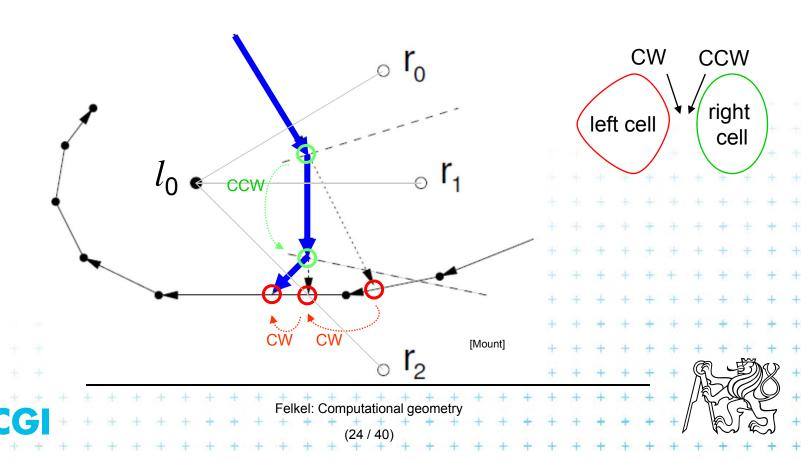
O(n log n)



Felkel: Computational geometry

Monotone chain search in O(n)

- Avoid repeated rescanning of cell edges
- Start in the last tested edge
- Continue CW in the l_i left, CCW in the r_i right cell

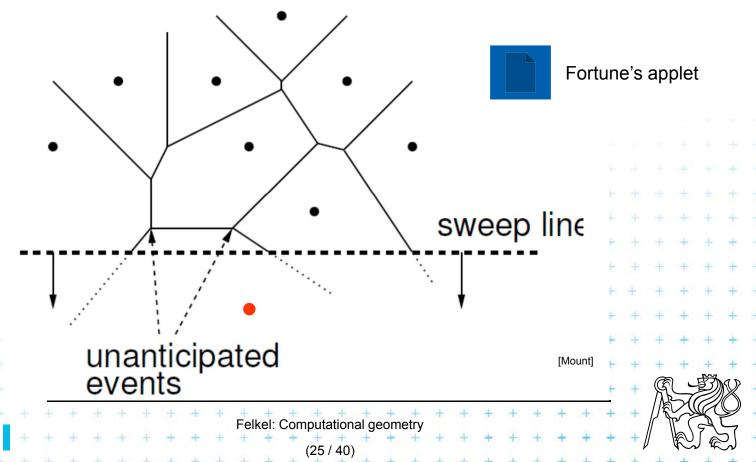


Fortune's sweep line algorithm

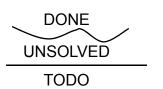
Differs from "typical" sweep line algorithm -

DONE TODO

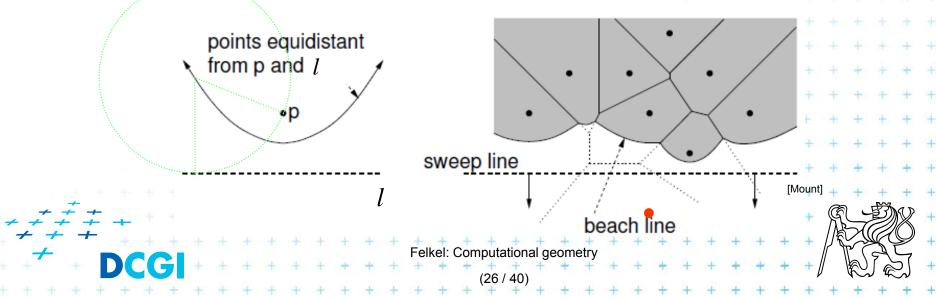
 Unprocessed sites ahead from sweep line may generate Voronoi vertex behind the sweep line



Fortune's sweep line algorithm idea



- Subdivide the halfplane above the sweep line linto 2 regions
 - 1. Points closer to some site above than to sweep line *l* (solved part)
 - 2. Points closer to sweep line *l* than any point above (unsolved part can be changed by sites below *l*)
- Border between these 2 regions is a beach line



Sweep line and beach line

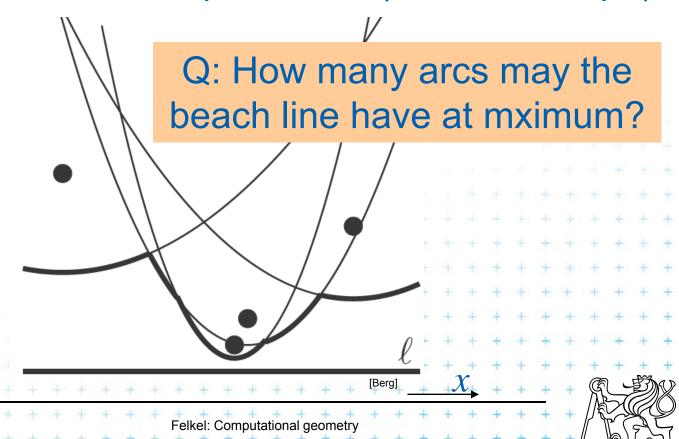
- Straight sweep line l
 - Separates processed and unprocessed sites (points)
- Beach line (Looks like waves rolling up on a beach)
 - Separates solved and unsolved regions above sweep line (separates sites above l that can be changed from sites that cannot be changed by sites below l)
 - x-monotonic curve made of parabolic arcs (max 2n-1)
 - Follows the sweep line
 - Prevents us from missing unanticipated events until the sweep line encounters the corresponding site





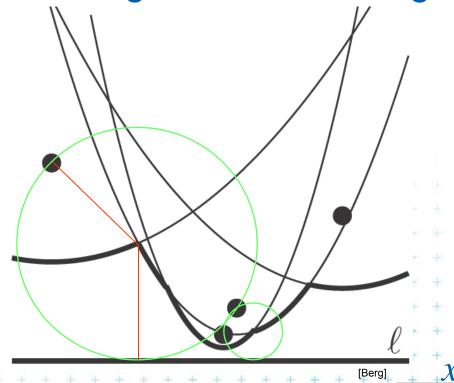
Beach line

- Every site p_i above l defines a complete parabola
- Beach line is the function, that passes through the lowest points of all the parabolas (lower envelope)



Break point (bod zlomu)

- Intersection of two arcs on the beach line
- Equidistant to 2 sites and sweep line *l*
- Lies on Voronoi edge of the final diagram





Events

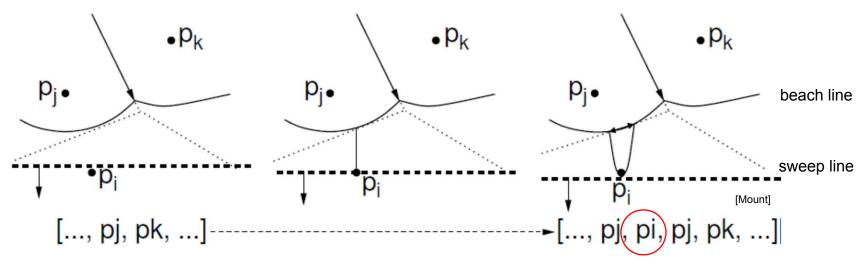
There are two types of events:

- Site events (SE)
 - When the sweep line passes over a new site p_i ,
 - new arc is added to the beach line
 - new edge fragment added to the VD.
 - All SEs known from the beginning (sites sorted by y)
- Voronoi vertex event ([Berg] calls a circle event)
 - When the parabolic arc shrinks to zero and disappears, new Voronoi vertex is created.
 - Created dynamically by the algorithm for triples or more neighbors on the beach line (triples changed by both types of events)





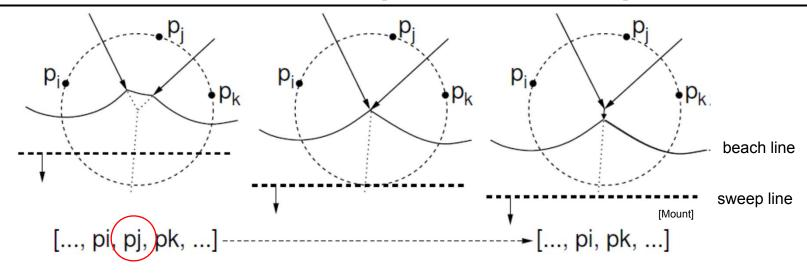
Site event



Generated when the sweep line passes over a site p_i

- New arc starts as vertical ray from p_i to the beach line
- As the sweep line sweeps on, the arc grows wider
- The entry $\langle ..., p_j, ... \rangle$ on the sweep line status is replaced by the triple $\langle ..., p_j, p_i, p_j, ... \rangle$
- Dangling future edge is created on the bisector (p_i, p_j)
- This is the only place where new arcs are created

Voronoi vertex event (circle event)



Generated when *l* passes the lowest point of circle

- Sites p_i , p_i , p_k appear consecutively on the beach line
- Circumcircle lies partially below the sweep line (Voronoi vertex has not yet been generated)
- This circumcircle contains no point below the sweep line (no future point will block the creation of the vertex)
- Vertex & bisector (p_i, p_k) created, (p_i, p_j) & (p_j, p_k) deleted

Data structures

- 1. (Partial) Voronoi diagram
- Beach line data structure
- 3. Event queue Q
 - 1. hrany VD vznikají site event circle event
 - 2. vrcholy VD vznikají site event circle event
 - 3. Site events jsou známy předem ano ne
 - 4. Circle events jsou známy předem ano ne





1. (Partial) Voronoi diagram data structure

Any PSLG data structure, e.g. DCEL

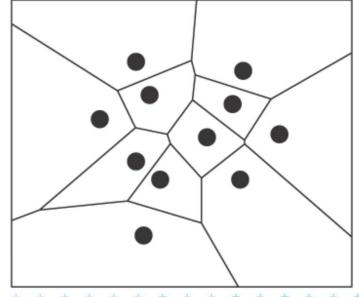
- Stores the VD during the construction
- Contain unbounded edges

dangling edges during the construction (managed by

the beach line DS) and

 edges of unbounded cells at the end

=> create a bounding box







2. Beach line BT data structure

- Used to locate the arc directly above a new site
- E.g. Binary tree T
 - Leaves ordered arcs along the beach line (x-monotone)
 - Stores only the sites p_i in leaves, does not store the parabolas
 - Inner tree nodes breakpoints as ordered pairs $\langle p_i, p_k \rangle$
 - p_j , p_k are neighboring sites
 - Breakpoint position computed on the fly from p_i , p_k and y-coord of the sweep line
 - Pointers to other two DS
 - In leaves pointer to event queue, point to node when arc disappears via Voronoi vertex event – if it exists
 - In inner nodes pointer to half-edge in DCEL of VD, that is being traced out by the break point





3. Event queue Q

- Priority queue, ordered by y-coordinate
- For site event
 - stores the site itself
 - known from the beginning
- For Voronoi vertex event (circle event)
 - stores the lowest point of the circle
 - stores also pointer to the leaf in tree T (represents the arc that will disappear)
 - created by both events, when triples of points become neighbors (possible max three triples for a site)
 - $-\overline{p_i}$, $\overline{p_j}$, $\overline{p_k}$, p_l , p_m insert of p_k can create up to 3 triples and delete up to 2 triples (p_i, p_j, p_l) and $(p_j, p_l, p_m)_{\ell}$



Fortune's algorithm

FortuneVoronoi(P)

Input: A set of point sites $P = \{p_1, p_2, ..., p_n\}$ in the plane

Output: Voronoi diagram Vor(P) inside a bounding box in a DCEL struct.

- 1. Init event queue Q with all site events
- 2. while (Q not empty) do
- 3. I consider the event with largest *y*-coordinate in Q
- 4. **if**(event is a *site event* at site p_i)
- 5. **then** HandleSiteEvent(p_i)
- else HandleVoroVertexEvent(p_i), where p_i is the lowest point of the circle causing the event
- 7. remove the event from Q
- 8. Create a bbox and attach half-infinite edges in T to it in DCEL.
- Traverse the halfedges in DCEL and add cell records and pointers to and from them

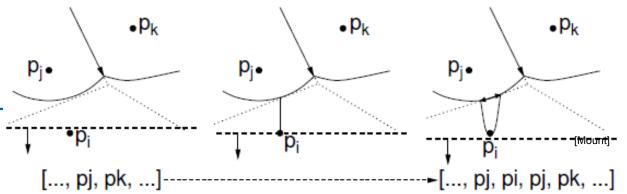




Handle site event

HandleSiteEvent(p_i)

Input: event site p_i Output: updated DCEL



- 1. Search in T for arc α vertically above p_i . Let p_i be the correspond. site
- 2. Apply insert-and-split operation, inserting a new entry of p_i to the beach line T (new arc), thus replacing $\langle ..., p_i, ... \rangle$ with $\langle ..., p_i, p_i, p_i, ... \rangle$
- 3. Create a new (dangling) edge in the Voronoi diagram, which lies on the bisector between p_i and p_j
- 4. Neighbors on the beach line changed -> check the neighboring triples of arcs and *insert or delete Voronoi vertex events* (insert only if the circle intersects the sweep line and is not present yet).

 Note: Newly created triple *p_j*, *p_i*, *p_j* cannot generate an event because it only involves two distinct sites.

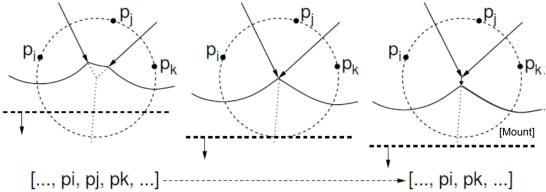




Handle Voronoi vertex (circle) event

HandleVoroVertexEvent(p_i)

Input: event site p_j Output: updated DCEL



Let p_i , p_i , p_k be the sites that generated this event (from left to right).

Q: Struktura pobřežní čáry obsahuje: abcdef

- Když vymažu d, které trojice zmizí a které přibudou? $\langle p_i, p_j, p_k \rangle$) and join the two voronoi edges for the disectors $\langle p_i, p_j \rangle$ and $\langle p_j, p_k \rangle$ to this vertex (dangling edges created in step 3 above).
- Create a new (dangling) edge for the bisector between $\langle p_j, p_k \rangle$
- Delete any Voronoi vertex events (max. three) from Q that arose from triples involving the arc α of p_j and generate (two) new events corresponding to consecutive triples involving p_i , and p_k .





Handling degeneracies

Algorithm handles degeneracies correctly

- 2 or more events with the same y
 - if x coords are different, process them in any order
 - if x coords are the same (cocircular sites)
 process them in any order,
 it creates duplicated vertices with
 zero-length edges,
 remove them in post processing step



- Site below a beach line breakpoint
- Creates circle event of zero diameter,
 remove zero-length edges in post processing step



zero-length edge

References

[Berg] Mark de Berg, Otfried Cheong, Marc van Kreveld, Mark Overmars:
 Computational Geometry: Algorithms and Applications, Springer-Verlag, 3rd rev. ed. 2008. 386 pages, 370 fig. ISBN: 978-3-540-77973-5, Chapter 7, http://www.cs.uu.nl/geobook/
 [Mount] David Mount, - CMSC 754: Computational Geometry, Lecture Notes for Spring 2007, University of Maryland, Lectures 12 and 29. http://www.cs.umd.edu/class/spring2007/cmsc754/lectures.shtml

[Preparata] Preperata, F.P., Shamos, M.I.: Computational Geometry. An Introduction. Berlin, Springer-Verlag,1985. Chapter 5

[VoroGlide] VoroGlide applet:

http://www.pi6.fernuni-hagen.de/GeomLab/VoroGlide/

[Fortune] Fortune's algorithm applet:

http://www.personal.kent.edu/~rmuhamma/Compgeometry/ MyCG/Voronoi/Fortune/fortune.htm

[Muhama] http://www.personal.kent.edu/~rmuhamma/Compgeometry/compgeom.html



