AE0B17MTB – Matlab Part #8





Miloslav Čapek

 $\verb|miloslav.capek@fel.cvut.cz|\\$

Viktor Adler, Pavel Valtr, Filip Kozák

Department of Electromagnetic Field B2-634, Prague



Learning how to ...

Strings

eval, feval

Matlab path

HmARLrkhnhjQfbOQnBcKjKE FhnPOAYreP hF]lcMR\D o]EUJr[maXEq`HTm[\WJMO[\UnPaOMRi[^LFarFJAjYX: Pcop^pUCOBlVEGMLlqRT^[QkNoTcNBp[b frekrfHQBc moWfoioWjrSIj^qYMbn QYUE^l\Omhg^\O\rYcYfKMEd SVqIm\Qm\XiSq\gcKjlC NfYh[^LSOkq`mrahUYDiRkr' T^LaSYUQNgMqoNLMMLVj_JirHkLUQVQEbCKYNU^CmkEL. WhA\VCWj foQflV[aXJLUAfDV\ VEODeRaYTQFSSYhck TOIGAfZeqNJDVdq\C^N\WFSqncqGaT]JTRRSFZiRYF]Z: DejRGbjbGSbZqNlSGEeSTPOMXrTpIofk FWaCBOoZlSm fcbO^ iAKri`ciNbB\[lJoqQ`[WRQETLYdGjojYaWUBo bVIcoS`mY`XFFFWo`oDPpAIfj ZpfdflqrnOCjIBg\Q] jDO\ UMUTEG akYPICLS]]g^FaDSOfDfMLAGKKnNEhb : YUeOingQdB FCCBp[f^ePkYFibTdUC^OU^PHrFQBoSr\ l\AZdcmdoAiBZafN mahYUldjAE\kNq\emqKCHdGLWXE g[DJAqjWrhYGKjQeHeCdGr^NVoZDaWHg[EnlCamRbWWA. [reT^]ZHOZHU^iXbfJ gVVYKjZFSjGaedFpV]EYHPGRb YBSRNNfGiPRaBgcoDcek\kCfblQZWIkC[Ln\EkCHKgRB LFEJc\[p\dVMoiqDnap\PEVSkrCRrUTF^HSodMfQSYKO eqg[W`PWbjPaZHPFlbjp`Z\r`kYAM\FXIQFVdgofQm[N: YcZOAObHLl aDKg `DaZpBeTcDfCaZ[eNLfqISEoieh]S: ^KMaQ[GWrTDO\fPY`fcGnS[rpiViWTdLILOC\phMcAqQ B^eaDHfYTOJpTG\B\TqIX^EYqGdjZARqHqSO\UoRFMHi RncBYbUH]pprjallgIDZEVPSrlpMCjc^K[CVJQokMSeh mAcOjOTpjmoGRd`jLPKBcOBOFD^AkDYIVlagTUgnbIPN:





Characters in Matlab

- string = array (a vector or a matrix or a cell) of characters
 - Try to avoid diacritics (accent) in Matlab
- string is created using apostrophes

```
>> st = 'Hello, world!'
```

- strings are outputs of some functions (e.g. >> char (65))
- each character in a string is an element of an array and requires 2 B
 - datatype char
- when an apostrophe is required to be part of a string, it is to be typed as two quote characters:
 >> pt = 'That''s it!'



Strings in Matlab

characters treated as strings (from R2016b): string

```
>> str = string(1);
>> str + 1 % = "11"
>> chr = char(1);
>> chr + 1 % = 2
```

- unlike char, string does not treat numbers as ASCII or Unicode
- string can be created by double quotes (from R2017a)

```
>> str = "a"
>> whos
```

• in the following both char and string are considered to be strings



Strings – principles

• in the case string has more than one line, it has to have same number of columns

```
>> st = ['george'; 'pepi ']
```

otherwise (usually) strings are stored as cell datatype:

```
pt = {'george', 'pepi', 'and all others', 'including accents ěščř'}
```

• whether a given variable is of type char is tested this way:

```
>> ischar(st)
>> iscellstr(pt)
```



Strings - type conversion

- quite often, it is required to convert from a number code to a string and vice versa, e.g.
 - double → char
 - char → double
 - char → uint16

```
>> tx = char([65:70])

>> B = double(tx)

>> C = uint16(tx)

>> whos
```

- operations with strings are similar to operations with numerical arrays
 - holds true for indexing in the first place!

```
>> S1 = 'test'; S2 = '_b5';
>> S3 = [S1 S2]
>> size(S3), size(S3')
>> S4 = [S3(3:5) 'end']
```



200 s

- create an arbitrary string
 - find out its length
 - try to convert the string into double type
 - try to index selected parts of the string

• questions???





>> str2num('[1, 2;3 4]')

Strings – number conversion #1

- conversion of number in a string (char) to number (double):
 - conversion of multiple numbers (function str2num):

```
>> str2num('[1 2 3 pi]')
>> str2num('[1 2 3 pi]')
>> str2num('[1 2 3 pi]')

ans =
```

conversion of a single number to double (str2double):

```
>> str2double('1 +1j')
>> str2double('-0.5453')

1 2
3 4
```

• pay attention to possible errors that should be treated in the code

```
>> str2num('1a')
ans =
[]
```

```
>> str2double('[1 2 3 pi]')
ans =
NaN
```

```
>> str2num('1+1j')

>> str2num('1 +1j')

>> str2num('1+1j')

>> str2num('1+1j')

ans =

1.0000 + 1.0000i

1.0000 + 0.0000i

0.0000 + 1.0000i
```





Strings – number conversion #2

• quite often it is needed to convert numerical result back to a string

```
>> num2str(pi)
>> num2str(pi, 10)
```

```
>> disp(['the value of pi is: ' num2str(pi, 5)]);
```

- for listing purposes it is advantageous to use the function sprintf
 - it enables to control output format in a better way

```
>> st = sprintf('the value of pi is: %0.5f\n', pi);
>> st
```



Strings – other conversions

• among others there are other functions available

Function	Description	
int2str	convert integer to text; in the case the input parameter is not an integer its value it is rounded first	
mat2str	converts matrix to string	
hex2num, num2hex	converts hexadecimal number of type char to a number (and vice versa)	


• e.g.

>> mat2str(magic(3))



Strings – formatting

- function sprintf generates a string with given formatting
 - for more see >> doc sprintf
 - alternativelly, disp(sprintf(...))



- function fprintf writes string
 - on a screen (fid = 1 or 2)
 - in a file (fid to be obtained e.g. using function fopen, see later)

```
>> st = sprintf('the value of pi is: %2.3e\n\n', pi);
>> fprintf(st) % or directly fprintf('...', pi);
```

```
>> fprintf(fid, st)
```



450 s

create following strings using sprintf help:

```
ans =
Value of pi is: 3.14159, value of 5*pi is: 15.70796
>>
```

i.e. both numbers are displayed with five digits accuracy

ans = This is 50% II. >>

i.e. display percent sign, the expression contains 3 line spacings

```
ans =
        This is a measurement set: test A
III.
        >>
```

i.e. insert variable into the string, value of which is 'test A' string



 $200 \, s$

- think about the differences between disp a fprintf (sprintf)
 - describe the differences
 - what function do you use in a particular situation?

- function fprintf (sprintf)
 - it is faster with putting strings together
 - it offers significantly better formating options
 - it enables to work with functions like warning, error, ...
 - standard function for file writing





Type conversion (general) – a note

- Matlab determines data types by itself
 - and also performs type conversion if needed
- single / double precission: single () / double ()

- if, however, a particular data type is required that was not assigned on creation of a variable, this variable can by type-converted:
 - function cast: performs type conversion, values are truncated as the case may be
 - function typecast: performs type conversion and keeps the size of the original variable from the memory point of view as well as the bit value
 - see Matlab documentation for more



Upper case / lower case characters

• lower converts all letters in strings to lower case

```
>> lower('All will bE LOWERCASE')
% ans =
% all will be lowercase
```

• upper converts all letters in strings to upper case

```
>> str = 'all will be upper case';
>> str = upper(str)
% str =
% ALL WILL BE UPPER CASE
```

- support of characters from Latin 1 character set on PCs
- other platforms: ISO Latin-1 (ISO 8859-1)
- \Rightarrow supports Czech accents



Strings – searching

- strfind finds a given string inside another
 - returns indexes (positions)
 - searches for multiple occurrences
 - is CaSe sEnSiTiVe
 - enables to search for spaces etc.

```
>> lookFor = 'o';
>> res = strfind('this book', lookFor);
res =
7  8
```



Strings – comparing

- two strings can be compared using function strcmp
 - the function is often used inside if-else/switch-case statements
 - the result is either true or false
 - it is possible to compare string vs. cell of strings or cell vs. cell

```
>> strcmp('tel', 'A')
>> strcmp('tel', 'tel')
>> strcmp('test', {'test', 'A', '3', 6, 'test'})
>> strcmp({'A', 'B'; 'C', 'D'}, {'A', 'F'; 'C', 'C'})
```

$$\left(\begin{array}{c|c}
A & B \\
C & D
\end{array}\right) = \begin{bmatrix}
A & F \\
C & C
\end{array}\right) = \begin{bmatrix}
1 & 0 \\
1 & 0
\end{bmatrix}$$



Strings – joining

- strings can be joint together using function strjoin
 - it as applicable to variables of type cell
 - separator is optional (implicitly a space character)

```
>> cl = {'A', 'B', 'C', 'D'}
>> strjoin(cl)
>> strjoin(cl, ',')
```

- fullfile connects individual folders into a file path
 - back slash (\) is inserted between individual items (Win)

```
>> folder1 = 'Matlab';
>> folder2 = 'project_one';
>> file = 'run_process.m';
>> fpath = fullfile(folder1, folder2, file);
```

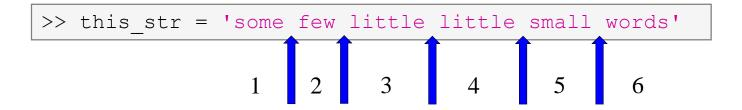
- replace invalid separator depending on platform
- will be used for exporting and work with GUI

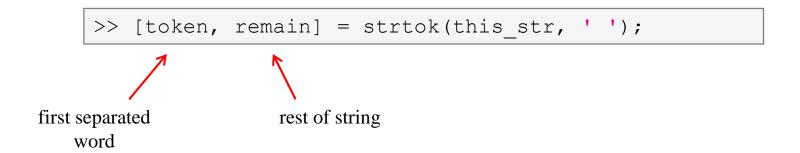
Matlab\project one\run process.m



Strings – string separation

- function deblank removes excess space characters from end of string
- function strtrim removes space characters from beginning and end of string
- if a string is to be split, function strtok is used
 - separator can be chosen arbitrarily







Strings – string separation

- function regexp enables to search a string using regular expressions
 - syntax of the function is a bit complicated but its capabilities are vast!!
 - Ex.: search for all words beginning with 'wh' with vowels a or e after and containing 2 characters:

```
>> that_str = 'what which where whose';
>> regexp(that_str, 'wh[ae]..', 'match')
```

• Ex.: search indexes (positions) where words containing a or o begin and end

```
>> that_str = 'what which where whose';
>> [from, to] = regexp(that_str, '\w*[ao]\w*')
```

- for more details see >> doc regexp \rightarrow Input Arguments
- in combinantion with above mentioned functions, typical tokenizer can be created



600 s

try out following commands and try in advance to estimate what happens ...

```
>> str2num('4.126e7')
>> str2num('4.126A')
>> D = '[5 7 9]';
>> str2num(D)
>> str2double(D)
>> int2str(pi + 5.7)
>> A = magic(3);
>> mat2str(A)
>> disp([15 pi 20-5i]);
>> disp(D);
>> B = 'MaTLaB';
>> lower(B)
```

```
>> C = 'cik cak cet ';
>> strfind(C, 'cak')
>> deblank(C)
>> [tok remain] = strtok(C, ' ')
>> [st se] = regexp(C, 'c[aeiou]k')
>> [st se] = regexp(C, 'c[ei][kt]')
>> regexp(C, '[d-k]')
>> fprintf('Result is %3.7f', pi);
>> fprintf(1, 'Enter\n\n');
```

```
>> disp([' Result: ' num2str(A(2, 3)) 'mm']);
>> fprintf(1, '% 6.3f%% (per cent) \n', 19.21568);
>> fprintf('Will be: %3.7f V\n', 1e4*(1:3)*pi);
>> fprintf('A=%3.0f, B=%2.0f, C=%1.1f\n', magic(3));
>> fprintf('\%3.3e + \%3.3f = \%3.3f\n', 5.13, 13, 5+13);
>> fprintf(2, '%s a %s\n\n', B, C([1:3 5:7]));
```





Strings – comparing

300 s

- function to compare strings (CaSe SeNsItIvE) is called strcmp
 - try to find a similar function that is case insensitive

```
>> strcmpi(string1, string2)
```

• try to find a function that is analogical to the above one (i.e. case insensitive), but compares first n characters only

```
>> strncmpi(string1, string2)
```

• think about alternatives to the strcmp function

```
>> isequal(string1, string2)
```

```
>> all(string1 == string2)
```



 $300 \, s$

- remove all blank spaces from the following string
 - try to recollect logical indexing
 - or use an arbitrary Matlab function

utilization of position of blank space in ASCII table





420 s

- write a script/function that splits following sentence into individual words using strtok
 - display number of occurrence of string 'is'
 - list the words individually including position of the word within the sentence (use fprintf)

```
clear; clc;
sen = 'This-sentence-is-for-testing-purposes-only.';
...
...
...
...
...
...
...
...
...
```



420 s

- write a script/function that splits following sentence into individual words
- the problem can be solved in a more elegant way using function textscan
 - solution, however, is not complete (word order is missing)





eval - string as a command

• motivation:

```
>> st = 'sqrt(abs(sin(x).*cos(y)))';

>> x = 0:0.01:2*pi;

>> y = -x;

>> fxy = eval(st);

>> plot(x, fxy);
```

i.e. there is a string containing executable terms

- its execution is carried out by function eval
- applicable mainly when working with GUI (execution of commands entered by user, processing callback functions etc.)
- eval has certain disadvantages, therefore its usage is a matter of consideration:
 - block of code with eval is not compiled (slow down)
 - text inside the string can overwrite anything
 - syntax inside the string is not checked, it is more difficult to understand
- see function help for cases where it is possible to replace eval
 - e.g. storing files with serial number (data1.mat, data2.mat, ...)



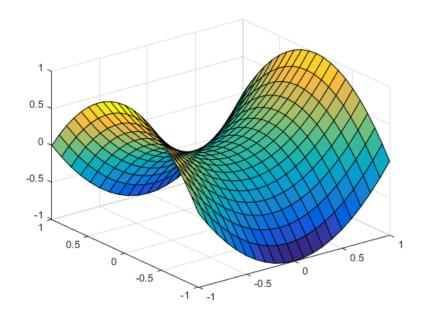
evalc

- in some cases it is needed not only to carry out a command in form of a string but also to store the result of the command for later use
- function evalc (,,eval with capture ") serves this purpose

feval - evaluation of a handle function

- the function is used to evaluate handle functions
 - simply speaking, where eval evaluates a string there feval evaluates function represented by its handle
 - consider this task:

$$f(x, y) = x^2 + y^2, \quad x, y \in \langle -1, 1 \rangle$$



```
>> hFcn = @(x,y) x.^2 - y.^2;

>> x = -1:0.1:1;

>> y = x;

>> [X, Y] = meshgrid(x, y);
```

```
>> fxy = hFcn(X, Y);
>> surf(X, Y, fxy);
```

Newton's method – modification

600 s

- modify former Newton's method applied to finding root of a polynomial in the way that the polynomial is entered in the form of a handle function
 - see cw.fel.cvut.cz/wiki/courses/a0b17mtb/start→ week 7
 - verify the code by finding roots of following polynomials :

$$x-2=0$$
, $x^2=1$

verify the result using function roots



Function exist

- the function finds out whether the given word corresponds to existing
 - (=1) variable in Matlab Workspace
 - (=5) built-in function
 - (=7) directory
 - (=3) mex/dll function/library
 - (=6) p-file
 - (=2) m-file known to Matlab (including user functions, if visible to Matlab)
 - (=4) mdl-file
 - (=8) class

(in the order of priority, return value in bracket)

```
>> type = exist('sin') % type = 5
>> exist('task1', 'var') % is the file task1 ...
>> exist('task1', 'dir') % a variable / ...
>> exist('task1', 'file') % directory / file?
```



What does your m-file depend on?

- in the case you compile your code, send it to colleagues etc., it is suitable to test whether they have all files and functions required
- function matlab.codetools.requiredFilesAndProducts
 - return user files and products necessary for evaluation of function/script
 - does not return files which are part of required products
- Ex.: dependencies of Newton's Method script



How to create a function – tips

- how to indicate that the given function / script is running?
 - try several possibilities below...

```
fprintf('START\n');
for n = 1:100
    fprintf(1, '\b\b\b\b\83.0f%\', n);
    pause (0.05);
end
                        T = ['/' '-' '\setminus '];
fprintf('\nEND\n');
                        fprintf(2, 'START\n\n');
                        for n = 1:100
                             fprintf(1, ' \b°c', T (mod(n, 3)+1));
                             pause (0.05);
                        end
                                                  fprintf(2, 'START\n');
                        fprintf('\b');
                                                  for n = 1:100
                        fprintf(2, 'END \setminus n');
                                                       fprintf(1, '*');
```

later we will see graphical options as well!



pause (0.05);

 $fprintf(2, 'END\n');$

 $fprintf(1, '\n');$

end



Matlab – file suffix

suffix	description
.fig	Matlab figure
• m	script / function / class
.mat	binary data file
.mdl, .slx	Simulink model
.mdlp, .slxp	Simulink protected model
.mexa64, .mexmaci64, .mexw32, .mexw64	mex libraries
.mlappinstall	APP soubor – installer
.mlpkginstall	support package – installer
.mltbx	toolbox file – installer
.mn	MuPAD notebook
.mu	MuPAD code
•p	protected Matlab code



Discussed functions

char, uint16,	type conversion / creation of variables of given type
single, double	single / double precision
ischar, iscellstr	test if input is character array / cell array of strings
int2str, mat2str, hex2num, num2hex	conversion (integers – strings, hexadecimal – IEEE double)
str2double	string to double
sprintf, fprintf	String formatting, write to text file
cast, typecast	type conversion (not keeping / keeping underlying size)
lower, upper	convert string to lowercase / uppercase
strfind, strcmp, strjoin, fullfile	search, compare, join strings
deblank, strtrim, strtok	remove blank spaces, remove leading and trailing space, split string •
regexp, textscan	search string (including regular expressions)
eval, feval	evaluate string / evaluate handle function
path, exist	view or change search path, check existence of variable



Exercise #1, #2

450 s

- find out how many spaces there are in the phrase ,,how are you?"
 - look in this lecture / help and find out a suitable function

utilize logical indexing

• convert following string to lowercase and find number of characters

```
>> st = 'MATLAB is CaSe sEnSiTiVe!!!';
```

300 s


- create a function to calculate volume, surface area and space diagonal of following bodies: cuboid, cylinder
 - the main function main.m contains verification of input variables (type, size) and checking whether user wants to calculate cuboid (parameters 'cuboid', a, b, c) or cylinder ('cylinder', r, h)
- sub-functions cuboid () and cylinder1 () calculate required parameters

```
function [V, S, u] = main(gType, a, b, c)
% decision making
% call functions
end

function [V, S, u] = cuboid(a, b, c)
% ... code
end

function [V, S, u] = cylinder1(r, h)
% ... code
end
```





600 s

- create so called tokenizer (text analyzer), that
 - reads a text input str entered by user using function input
 - reads separator sep (attention, space requires some care!!)
 - split str in individual parts depending on sep
 - store individual parts separately in a variable of type cell
 - analyze how many vowels (a/e/i/y/o/u) each individual word contains, store this number and display it together with list of all individual words
 - all commands in the whole script / function have to be terminated with a semicolon!

- create a tokenizer (text analyzer)
 - solution using strtok

```
. . .
. . .
. . .
```

• improved solution using strsplit

```
. . .
. . .
```

600 s

- try to create simple unit convertor, length x is given in 'mm', 'cm', 'in', 'inch' (variable units), length in inches can be marked as 'in' or 'inch'. Length will be transformed into [mm] according to entered unit string.
 - what decision making construct are you going to use?
 - add a statement from which unit the length was converted and what the result is

```
x = 15;
units = 'in';
% add the rest
```

Unit conversion – more elegant way

- use data type struct and its properties
 - individual arrays in the structure can be indexed using variables of type char

```
function result = convertLength(in val, in unit, out unit)
% supported units for conversion
conversion.in = 1e4/254; % en.wikipedia.org/wiki/Imperial units
conversion.inch = conversion.in;
conversion.mm = 1e3;
conversion.cm = 1e2;
conversion.m = 1;
% are the units supported?
if ~isfield(conversion, in unit)
   error('convertor:nonExistentUnit', ['Unknown unit: ' in unit]);
end
% calculation
result = in val * conversion.(out unit) / conversion.(in unit);
```

Thank you!



ver. 8.2 (20/11/2017)
Miloslav Čapek, Pavel Valtr
miloslav.capek@fel.cvut.cz
Pavel.Valtr@fel.cvut.cz



Apart from educational purposes at CTU, this document may be reproduced, stored or transmitted only with the prior permission of the authors.

Document created as part of A0B17MTB course.