A0B17MTB – Matlab Introduction





Miloslav Čapek

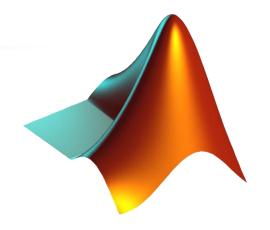
miloslav.capek@fel.cvut.cz

Filip Kozák, Viktor Adler, Pavel Valtr

Department of Electromagnetic Field B2-634, Prague



You will learn ...



What is MATLAB?

Why to learn MATLAB?

Details of the A0B17MTB course

Recommended literature, further resources

First steps in MATLAB



What is MATLAB?





MATLAB is...

- high-level programming language (4th gener. language)
- interpreted language (not compiled, but... JIT)
 - intended mainly for numerical computing (nevertheless includes MuPAD symbolic kernel)
- philosophy: kernel + tool boxes + user-defined functions \rightarrow wide application
 - wide possibilities of linking with other tools (Java, C++, Fortran, Python, .NET, Excel, physical-/multi-physical softwares)
- speed (of well written) algorithm comes near to that of C++
- excellent for "fast prototyping"
 - Matlab does not require variables declaration (not always the advantage)
- multi-license for CTU
 - Available for students as well!
 - <u>download.cvut.cz</u> CTU students
 - https://matlab-lic2.feld.cvut.cz/ FEE students



Why to learn MATLAB?

- Matlab is a <u>worldwide standard</u>
- used by more than 5000+ universities worldwide
- licenses used by <u>thousands of corporations</u> in aviation, biotechnology, electronics, cybernetics, mechanical engineering, finance, ...
- knowledge of Matlab can be used in other courses at the University as well as in professional life



Where to make use of Matlab?

- data processing and visualization during laboratory exercises
- when elaborating diploma works
- seminar exercises (signals, algorithm development, ...)
- theory verification (mathematics and physics classes, electromagnetic field, electronic circuits, ...)
- studying abroad (Erasmus, Sokrates)

⇒ "everywhere" :)



Historical development of MATLAB

- 70's
 - Cleve Moler, Matlab used instead of Fortran
 - $\underline{MATrix} \ \underline{LAB}$ oratory \rightarrow matrix is the basic data structure
 - Fortran-based syntax
- 1983
 - Jack Little rewriting Matlab in C
 - new functionality and new mathematical libraries added
- 1984 (Matlab is so far for free!)
 - MathWorks founded in 1984
 - http://www.mathworks.com/
- 2004
 - Matlab used by more than 1 million of active users
- now...
 - ... R2016b is the newest version of Matlab
 - local distribution: Humusoft s.r.o.



Alternatives to MATLAB

- Fortran most of the libraries still in Fortran, used mostly by physicists
- Python for free, fast and intuitive; Spyder provides MATLAB-like features
- Mathematica symbolic and numerical calculations, excellent symbolic kernel, extensive applicability, mostly for mathematicians and physicists
- Maple symbolic and numerical calculations
- MathCad –used for symbolic and numerical calculations, slightly out-ofdate
- Octave for free, syntax and functionality similar to Matlab, not so extensive, smartphone executable
- \bullet R for free, designed particularly for statistical applications
- Scilab Matlab-like, open documentation
- Derive small, fast, Casio calculator executable



Alternatives to MATLAB

- Matlab vs. C/C++
 - optimal language strongly depends on the application
 - C/C++ faster in general, Matlab, on the other hand, provides implicit parallelism
 - general principle: Matlab more than suitable for everything except commercial compiled code (especially Matlab 6.5 and above: JIT + Real-Time Type Analysis)
- Matlab vs. Fortran
 - Matlab has wider support, more intuitive syntax
 - speed of a well written code is (usually, at least) comparable
 - utilization of Fortran is on the decline
- Matlab vs. Python
 - Matlab offers significant support thanks to MathWorks, Matlab File Exchange
 - Python entirely for free, it's becoming more and more popular



Launching Matlab



- command line
 - matlab

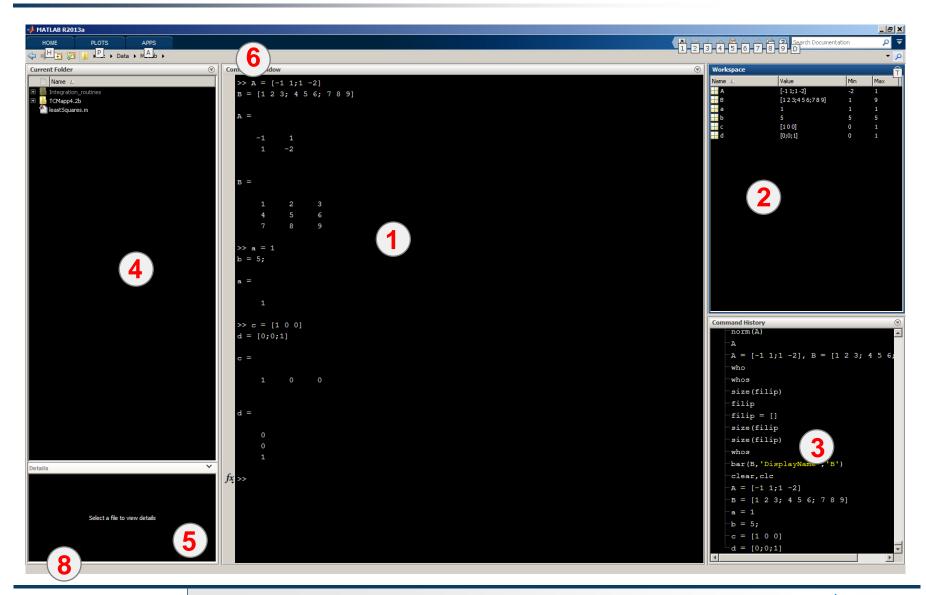


- Matlab can be launched with a set of optional parameters (see later)
 - matlab -r "test(10)"
- 2016b+: 2 GB RAM, 2 GB disk space (Matlab only), 4-6 GB typical installation, Win7 and newer
 - version dependent





The Matlab Environment

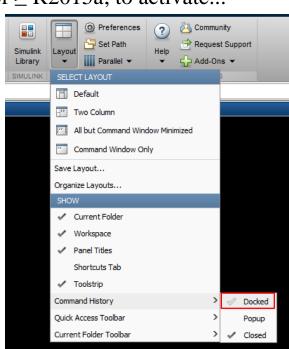






The Matlab Environment – panels

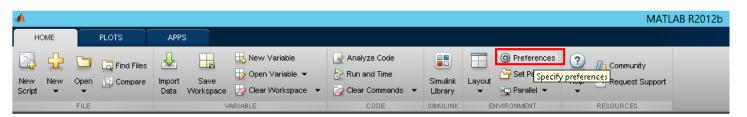
- 1 Command Window (CTRL+0)
- Workspace (CTRL+3)
- Command History (CTRL+1) not activated in case of \geq R2015a; to activate...
- 4 Current Folder (CTRL+2)
- **5** Current Folder Details
- 6 Current Folder (with history)
- 7 Start (Windows like), only for ≤ Matlab R2011b
- 8 status







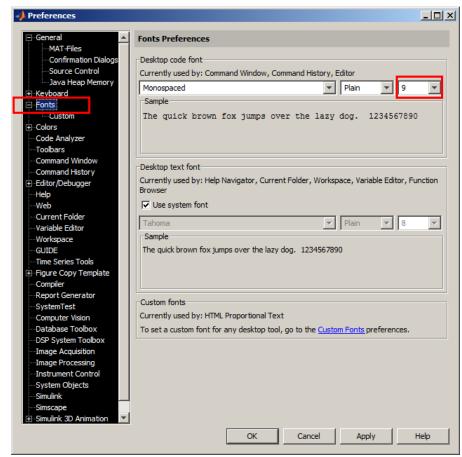
Environment setting – basics



- Matlab R2012a and later
 - ribbon menu

>> preferences

• Font size





Matlab termination

• always terminate Matlab in the command window

```
>> quit % terminates Matlab (and all windows)
>> exit % -//-
```

more advanced options (see documentation)

```
>> quit cancel
>> exit force
```



Command line, documentation


>> doc % opens documentation window


>> help % Matlab help

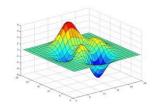
>> demo % tutorials











Introduction

The Help structure

- >> help % displays basic help contents
- >> help sin % displays help related to sine

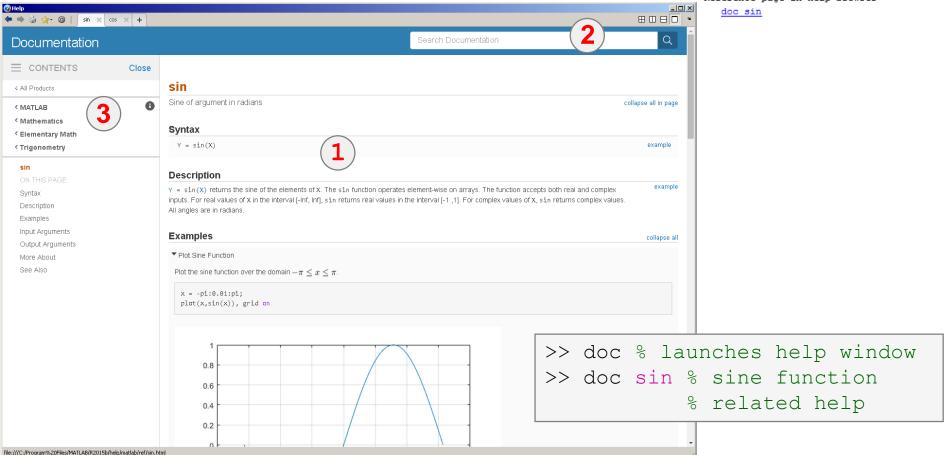
Sine of argument in radians. SIN(X) is the sine of the elements of X.

See also asin, sind.

>> help sin

Overloaded methods: codistributed/sin

Reference page in Help browser doc sin





Matlab Help

240 s

- start and terminate Matlab
- set the Matlab environment to your taste
- try to launch the help
- find the documentation of the following functions: sin, cos, abs
- browse through individual help chapters
 - pay attention to the part Getting Started





Shortcuts Command Window

key	meaning
ENTER	sends line for processing
ESC	deletes whole line
DEL	deletes one character (right to the cursor)
BACKSPACE	deletes one character (left to the cursor)
HOME	moves cursor to the beginning of line
END	moves cursor to the end of line
CTRL + ↑	moves cursor to the beginning of next word
CTRL + ↓	moves cursor to the beginning of previous word
SHIFT + ENTER	sends cursor to the next line
CTRL + K	deletes all to the right of cursor
CTRL + C	forces interruption of Matlab (e.g. long / erroneous calculation)
CTRL + TAB	switching between windows of Matlabu Environment
↓ a ↑	command history listing (searching is available CTRL+F)
F1	context help related to the word where the cursor is placed (Command Window, Editor)
TAB	function or variable name hint

+ usual Windows shortcuts for text processing



Searching the Help

key / command	meaning
SHIFT + F1	when pressed in command line, opens searchable function library
F9	evaluation of selected part of the code in Editor
NOT, OR, AND	it is possible to use logical operators in documentation search
*	it is possible to use wildcards in documentation search
11 11	to search exact phrase in documentation

>> docsearch "plot tools"

>> docsearch plot* tools



Discussed functions

quit, exit	terminates Matlab	•
preferences	opens Matlab preferences	
doc, help, demo	commands related to documentation and help	•
sin, cos	sample goniometric functions	
abs	absolute value	



Thank you!



ver. 8.1 (28/09/2018)
Miloslav Čapek, Pavel Valtr
miloslav.capek@fel.cvut.cz
pavel.valtr@fel.cvut.cz



Apart from educational purposes at CTU, this document may be reproduced, stored or transmitted only with the prior permission of the authors.

Document created as part of A0B17MTB course.