# Introduction to Phylogenetic Trees

BMI/CS 576 www.biostat.wisc.edu/bmi576.html Mark Craven craven@biostat.wisc.edu

#### Phylogenetic inference: task definition

- Given
  - data characterizing a set of species/genes
- Do
  - infer a *phylogenetic tree* that accurately characterizes the evolutionary lineages among the species/genes

# What is a tree?

• undirected case: a graph without cycles



 directed case: underlying undirected graph is a tree (sometimes it is required that indegree(v) ≤ 1 for all v)

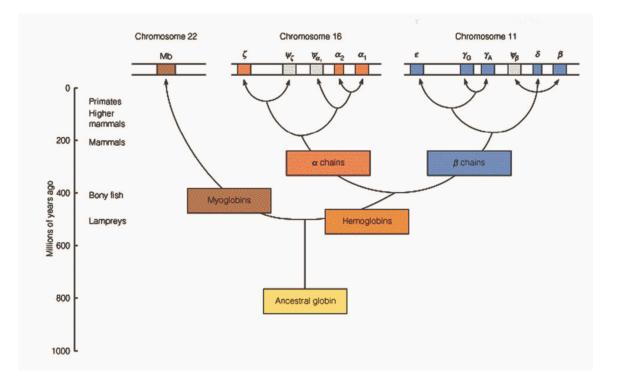


# Phylogenetic tree basics

- leaves represent things (genes, species, individuals/strains) being compared
  - the term *taxon* (*taxa* plural) is used to refer to these when they represent species and broader classifications of organisms
- internal nodes are hypothetical ancestral units
- in a *rooted* tree, path from root to a node represents an evolutionary path

   the root represents the common ancestor
- an *unrooted* tree specifies relationships among things, but not evolutionary paths

# Example gene tree: globins



#### Example species tree: baboons

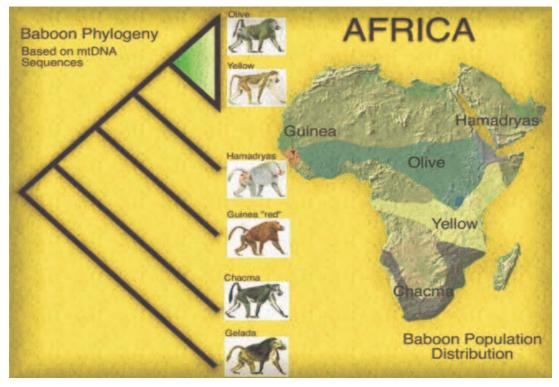


Image from Southwest National Primate Research Center

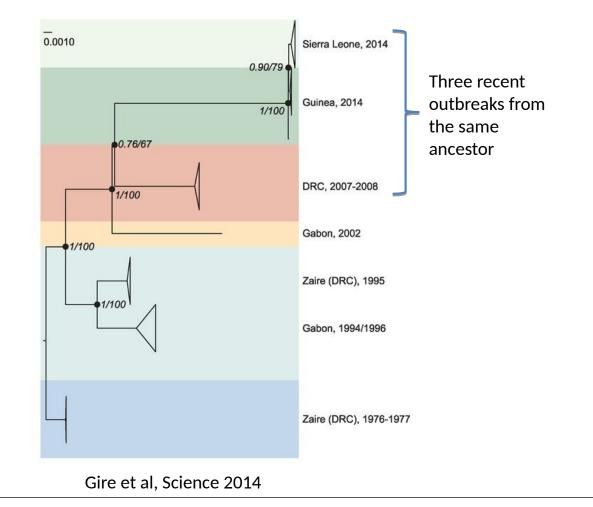
# Motivation

- why construct trees?
  - to understand lineage of various species
  - to understand how various functions evolved
  - to inform multiple alignments
  - to identify what is most conserved/important in some class of sequences

# Tracing the evolution of the Ebola virus

- Ebola virus: a lethal human pathogen
- 2014 Ebola epidemic in Africa
  - until recently the largest case in 1976 (318 cases)
  - outbreak reported in Feb 2014
  - 11,315 deaths, fatality rate 78%
- Key questions
  - where did the pathogen come from?
  - how is it evolving?
- In a 2014 Science paper
  - whole genome sequence alignment of 78 Ebola virus samples

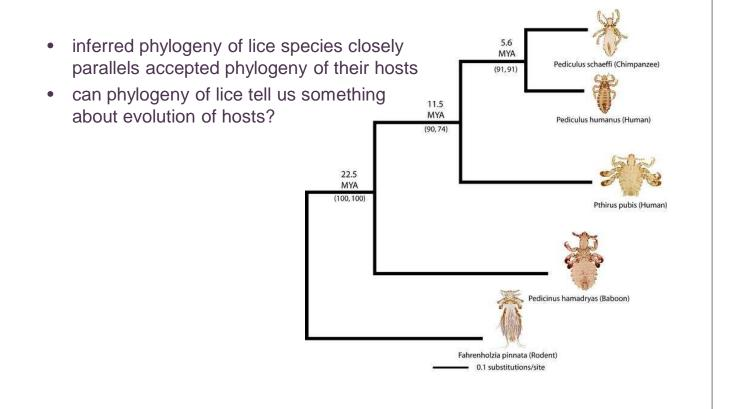
# Phylogenetic tree of the Ebola virus




# Insights gained from sequence comparison

- "Genetic similarity across the sequenced 2014 samples suggests a single transmission from the natural reservoir, followed by human-to-human transmission during the outbreak"
- "... data suggest that the Sierra Leone outbreak stemmed from the introduction of two genetically distinct viruses from Guinea around the same time ..."
- "... the catalog of 395 mutations, including 50 fixed nonsynonymous changes with 8 at positions with high levels of conservation across ebola viruses, provides a starting point for such studies"

#### Genetic Analysis of Lice Supports Direct Contact between Modern and Archaic Humans D. Reed et al., *PLoS Biology* 2(11), November 2004.

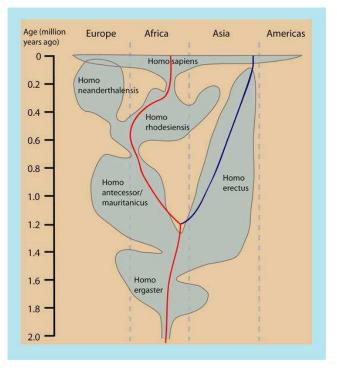


Genetic Analysis of Lice Supports Direct Contact between Modern and Archaic Humans D. Reed et al., *PLoS Biology* 2(11), November 2004.



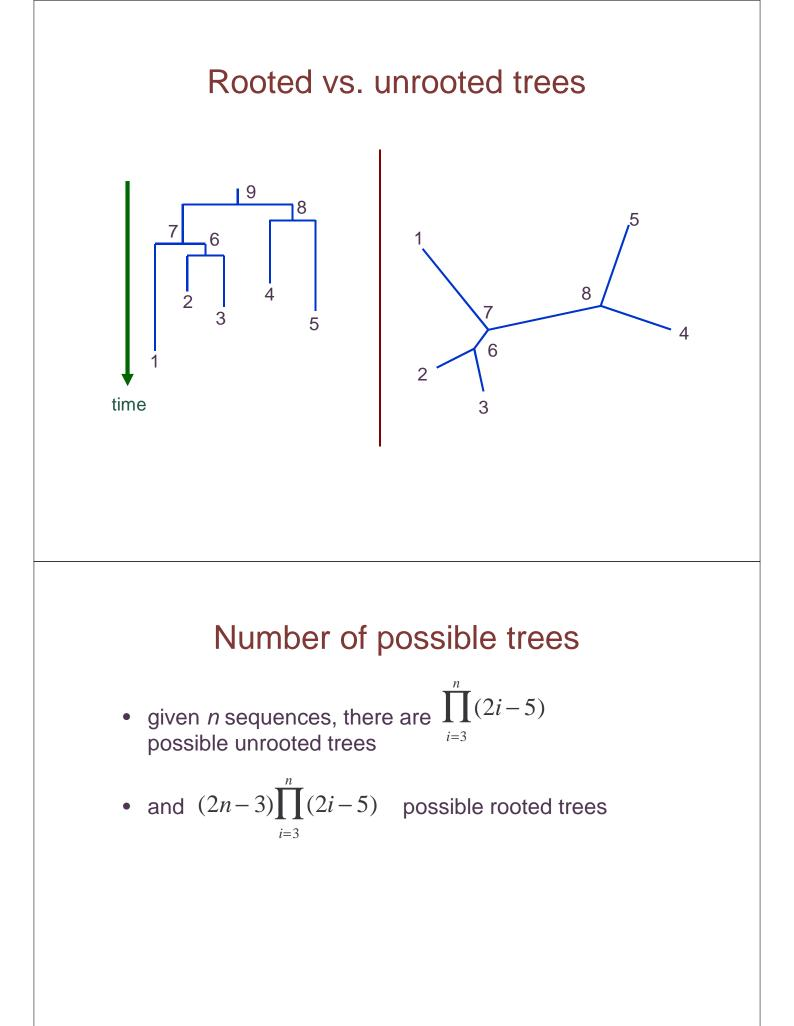
Genetic Analysis of Lice Supports Direct Contact between Modern and Archaic Humans D. Reed et al., *PLoS Biology* 2(11), November 2004.

- this phylogeny supports a theory of human evolution in which
  - H. erectus and the ancestors of H. sapiens had little or no contact for a long period of time
  - there was contact between *H. erectus* and *H. sapiens* as late as 30,000 years ago



#### Data for building trees

- trees can be constructed from various types of data
  - *distance-based*: measures of distance between species/genes
  - *character-based*: morphological features (e.g. # legs), DNA/protein sequences
  - gene-order: linear order of orthologous genes in given genomes



# Number of possible trees

# taxa (n)	# unrooted trees	# rooted trees
4	3	15
5	15	105
6	105	945
8	10,395	135,135
10	2,027,025	34,459,425

#### Phylogenetic tree approaches

- three general types of methods
  - distance: find tree that accounts for estimated evolutionary distances
  - parsimony: find the tree that requires minimum number of changes to explain the data
  - maximum likelihood: find the tree that maximizes the likelihood of the data