A4M33AOS – Architektury orientované na služby

5. Business Process Modeling

Jiří Vokřínek

Agent Technology Center
Department of Cybernetics
Faculty of Electrical Engineering, Czech Technical University in Prague

vokrinek@agents.felk.cvut.cz

http://agent.felk.cvut.cz

Business Process Execution Language (BPEL)

- Web Service composition language
- Used for web service orchestration
- BPEL was originally developed by BEA, IBM, and Microsoft. Version 1.1 also includes input from SAP and Siebel.
- The OASIS TC "Web Services Business Process Execution Language" now continues the standardization of BPEL

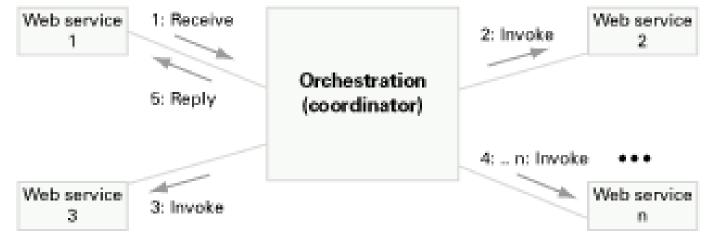
- BPEL4WS 1.0 (7/2002)
 - Original proposal from BEA, IBM, Microsoft
 - Combined ideas from IBM's WSFL and Microsoft's XLANG
- BPEL4WS 1.1 (5/2003)
 - Revised proposal submitted to OASIS
 - With additional contributions from SAP and Siebel

- WS-BPEL 2.0 (6/2007)
 - Formalization of 1.1 capabilities
 - OASIS formally adopted standard
- WS-BPEL 2.0 and beyond (10/2007)
 - Additional proposals on the table
 - Vendors beginning to ship products conforming to standards





- Defines business processes that interact with external entities through Web services
- The definitions use XML and are not concerned with the graphical representation of processes
- Defines a set of Web service orchestration concepts



- Supports the implicit creation and termination of process instances as the basic lifecycle mechanism
- Defines a long-running transaction model to support failure recovery
- Uses Web services as the model for process decomposition and assembly
- Builds on compatible Web services standards

BPEL WSDL, Policy, UDDI, Inspection **Transactions** Reliable Security Messaging Coordination Other protocols SOAP (Logical Messaging) Other services XML, Encoding

Business Processes

Description

Quality Of Service

Transport and Encoding

BPEL and WSDL

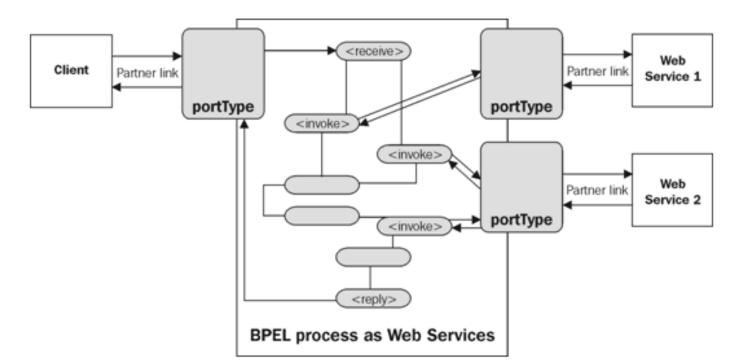
- BPEL processes exposed as WSDL services
- Message exchanges map to WSDL operations
- WSDL can be derived from partner definitions and the role played by the process in interactions with partners
- Interfaces exposed by the BPEL process
- Interfaces consumed by the BPEL process

BPEL and WSDL

- BPEL uses Web Services (BPEL is orchestrating these services)
- The BPEL process itself is a Web Service (it has interfaces) – when defining a BPEL process, it also is described by a WSDL (its interface)
- WSDL Port Types are named sets of abstract operations
- WSDL extensions are used to identify which port types are used to link services

BPEL as **Process**

- Most BPEL applications are executable processes
- Describes the interfaces to external data sources
- Describes the control flow for orchestrating these data sources



BPEL Partners

- BPEL supports different relationships with partners
 - Partners may invoke the BPEL process
 - BPEL process may invoke partners
 - Partners and the BPEL process play both roles
- BPEL processes will have at least one client (the partner activating the process)

BPEL as Language

- Business process modeling language that is executable
- Language for specifying business process behavior based on Web Services
- Serialized in XML and aims to enable programming in the large (generally refers to the high-level state transition interactions of a process)
- No standardized graphical notation for BPEL XML is used as the standardized syntax

BPEL as Language

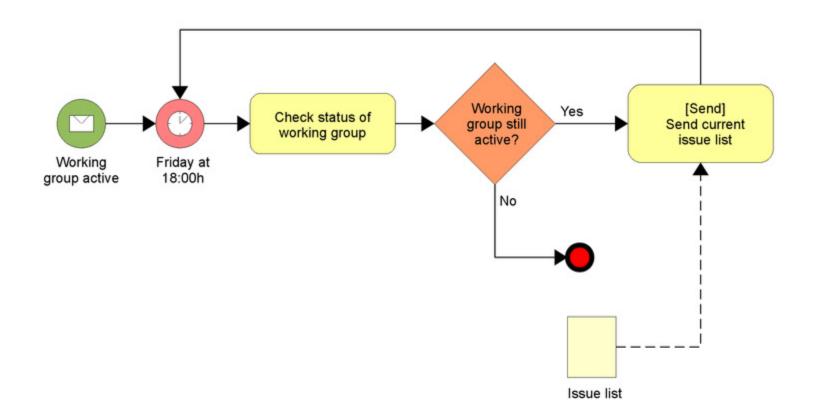
- BPEL processes can be executed and thus are programs
- BPEL is a specialized and dedicated programming language
- BPEL combines two tasks
 - Creates a new Web Service which is described by a WSDL interface
 - Implements the Web Service by orchestrating a number of partners

BPEL as Language

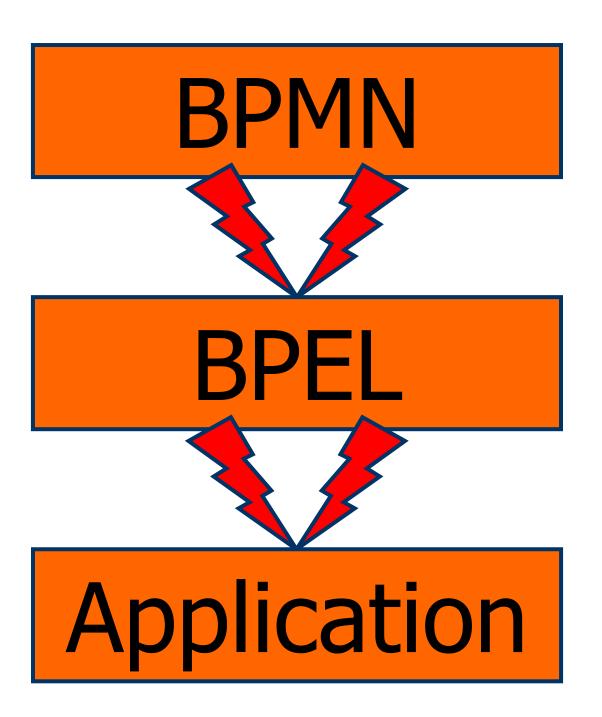
```
<?xml version = "1.6" encoding = "UTF-8" ?>
 -->
         <partnerLinks.../>
         (variables)
                 <variable name="Receive File Get InputVariable" messageTupe="ns1:Get msg"/>
                 <variable name="Invoke FTPServer1 Put InputVariable" messageTupe="ns2:Put msg"/>
                 <variable name="indiLocation" type="xsd:string"/>
         </use>
        <sequence name="main">
                  <receive .../>
                 <assign name="Assign Payload".../>
                 <assign name="Assign FtpServer1 JNDI">
                          (copy)
                                   <from expression="'eis/Ftp/FtpAdapter1'"/>
                                   <to variable="indiLocation"/>
                        </copy>
                 </assign>
                 <invoke name="Invoke FTPServer1"</pre>
                                                     inputVariable="Invoke FTPServer1 Put InputVariable"
                                                     partnerLink="FTPOut" portType="ns2:Put ptt" operation="Put">
                        <br/>
<
                  (/invoke)
                 <assign name="Assign FtpServer2 JNDI">
                         (copu)
                                   <from expression="'eis/Ftp/FtpAdapter2'"/>
                                   <to variable="indiLocation"/>
                          </copy>
                  </assign>
                 <invoke name="Invoke FTPServer2"</pre>
                                                     inputVariable="Invoke FTPServer1_Put_InputVariable"
                                                     partnerLink="FTPOut" portType="ns2:Put ptt" operation="Put">
                          <br/>
<
                  </invoke>
         </sequence>
(Inverse)
```

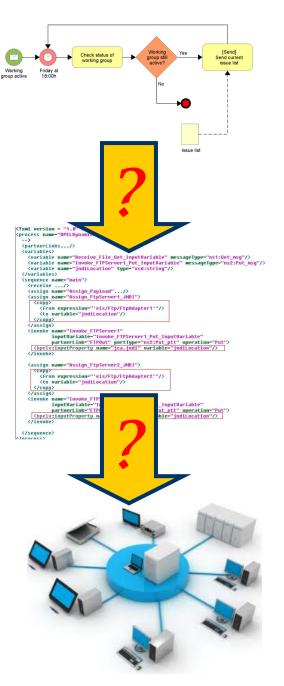
Business Process Modeling Notation (BPMN)

Graphical representation for specifying business processes in a business process (only) modeling



- Based on a flowcharting technique very similar to activity diagrams from UML
- Intuitive notation to business users yet able to represent complex process semantics
- Provides a mapping between the graphics of the notation to the underlying constructs of execution languages (BPEL)





Examples



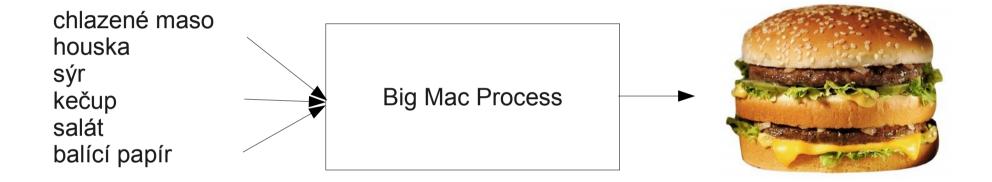
http://diveintobpm.org

Process example



from A4B33SI tutorials by Michal Čáp

(Business) Process



Big Mac "Process"

- Pokladna: "jeden big mac prosím"
 - vyndat 2 masa z ledničky, smažit po obou stranách na 220 °C po dobu 15 sekund
 - rozevřít housku, na dolní a prostřední díl položit plátek sýra a plátek salátu (v tomto pořadí)
 - na dolní díl položit 1 maso, na horní díl položit 1 maso
 - obě masa potřít kečupem
 - na horní maso vložit 4 kusy sterilované okurky
 - hamburger zabalit do papíru
- Oznámit pokladně "jeden big mac hotov"

Business Process Modelling Notation

- Standard graphical notation for description of business processes.
- Similar to flow chart
- Management, not IT thing

- Main elements:
 - Events
 - Activities
 - Gateways
 - Swimlanes
 - Connectors

Big Mac Process

