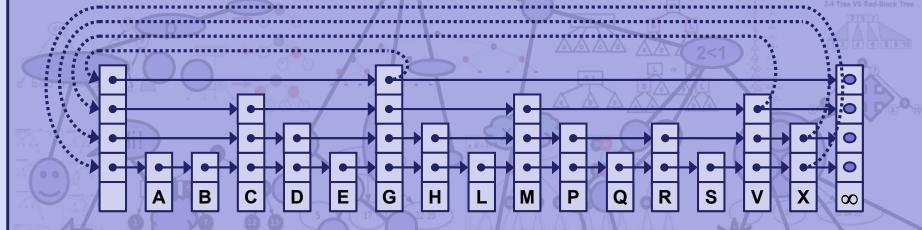
Skip List

Marko Berezovský PAL 2015

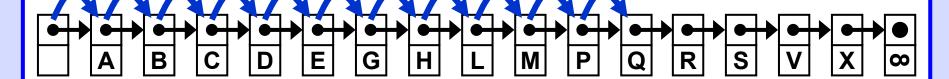


### To read

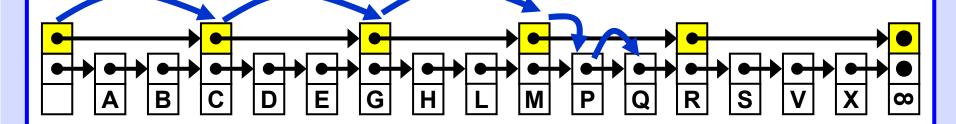
- Robert Sedgewick: *Algorithms in C++, Parts 1–4: Fundamentals, Data Structure, Sorting, Searching, Third Edition*, Addison Wesley Professional, 1998
- William Pugh. *Skip lists: A probabilistic alternative to balanced trees.* Communications of the ACM, 33(6):668–676, 1990.
- William Pugh: A Skip List Cookbook [http://cglab.ca/~morin/teaching/5408/refs/p90b.pdf]
- Bradley T. Vander Zanden: [http://web.eecs.utk.edu/~huangj/CS302S04/notes/skip-lists.html]

Problem: Find(Q) in your list.

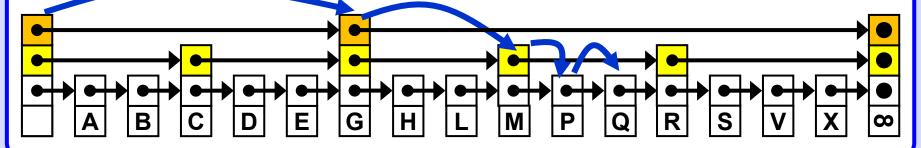
A regular linked list



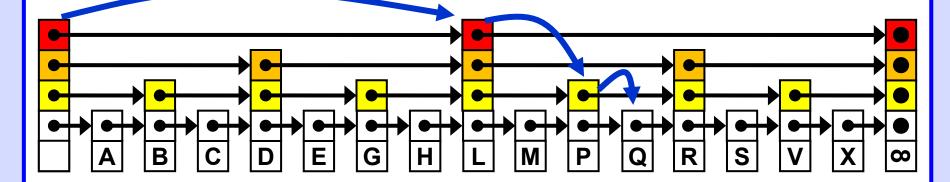
A linked list with faster search capability



A linked list with even faster search capability







Note the shape **similarity** to a **balanced binary search tree**.

## **Difficulty:**

Subsequent Insert/Delete operations would destroy this favourable list shape. The cost of restauration is huge --  $\Theta(N)$ .

#### Solution:

Create a randomized shape, roughly similar to the optimal shape.

Random deviations from the nice shape in the long run nearly cancel each other.

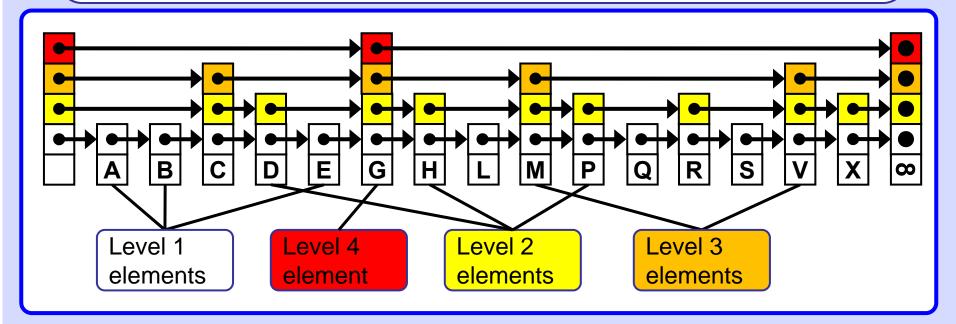
The result is a list shape with properties relatively close to the optimal properties.

A skip list is an ordered linked list where each node contains a variable number of links, with the k-th link in the node implementing singly linked list that skips (forward) the nodes with less than k links.

[Sedgewick]

Each element points to its immediate successor (= next element). Some elements also point to one or more elements further down the list.

A **level k** element has **k** forward pointers. the **j-th** pointer points to the next element in level **j**.



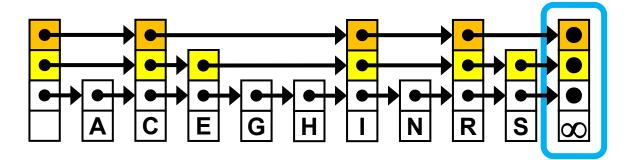
### Keeping the code simple

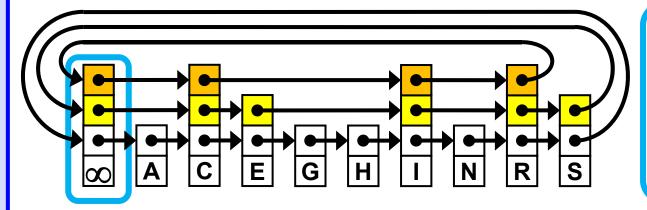
while (x.forward[i].key < searchKey) // x.forward[i] != null</pre>

There is a **sentinel** with infinite key value at the tail of the list.

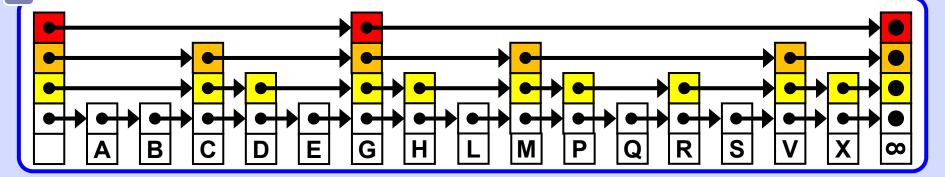
The level of the sentinel is the same as the whole list level.

The list may be implemented as circular with the header serving as the sentinel.





Note that the skiplist is displayed as linear in this presentation (with separate sentinel) to keep pictures less cluttered.



A skip list element contains:

- -- Key
- -- Value
- -- Forward[]

Search key.

(Optional, not discussed here, allowing associative structure.)

Array of pointers to the following skip list elements.

The header and the sentinel are of the same type.

A skip list data structure contains also:

- -- Header
- -- Sentinel
- -- Level
- -- MaxLevel
- -- Update[]

A node with the initial set of forward pointers.

Optional last node with ∞ value, it is the header in circular list.

The current number of levels in the skip list.

The maximum number of levels to which a skip list can grow.

Auxiliary array with predecessors of an inserted/deleted element see Insert and Delete operations.

#### **Basic randomness**

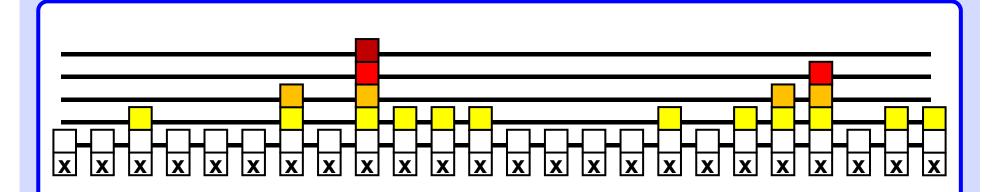
The level of an element is chosen by **flipping a coin**.

Flip a coin until it comes up tails. Count one plus the number of times the coin came up heads before it comes up tails.

This result represents the level of the element.



Sixpence of Queen Elizabeth I, struck in 1593 at the Tower Mint. [wikipedia.org]

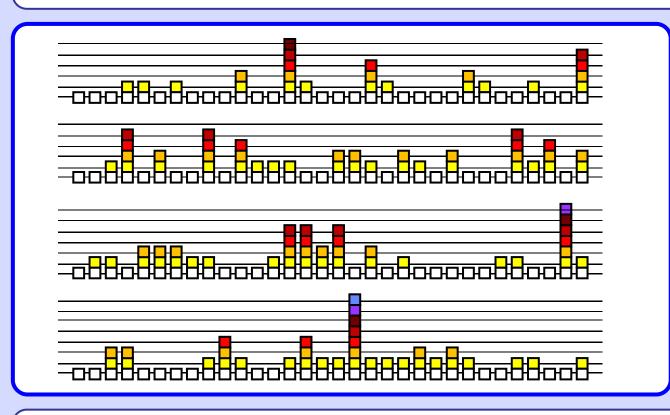


Example of an experimental independent levels calculation (p = 0.5, see below).

# **Experiment with Lehmer generator**

 $X_{n+1} = 16807 X_n \mod 2^{31}-1$ 

seed = 23021905 // birth date of Derrick Henry Lehmer



**Coin flipping:** 

(Xn >> 16) & 1

Head = 1

128 nodes

 Level
 1
 2
 3
 4
 5
 6
 7
 8
 9
 ...

 Number of nodes
 Expected
 64
 32
 16
 8
 4
 2
 1
 1/2
 1/4
 ...

 Actual
 60
 36
 17
 5
 7
 1
 1
 1
 0
 ...

**p** chance of coming up heads,

(1-p) chance of coming up tails.

This scheme corresponds

to flipping a coin that has

## More general randomness

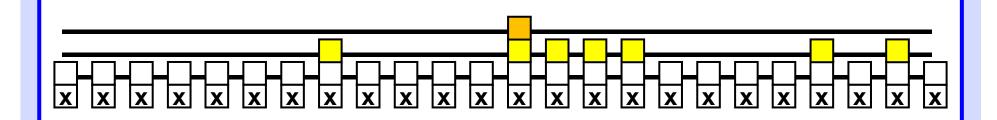
Choose a fraction p between 0 and 1.

Rule: Fraction *p* of elements with level k pointers will have level k+1 elements as well.

On average:  $\Box$  (1–p) elements will be level 1 elements,

 $(1-p)^2$  elements will be level 2 elements,

 $(1-p)^3$  elements will be level 3 elements, etc.



Example of an experimental independent levels calculation with p = 0.33.

### **Choosing a Random Level**

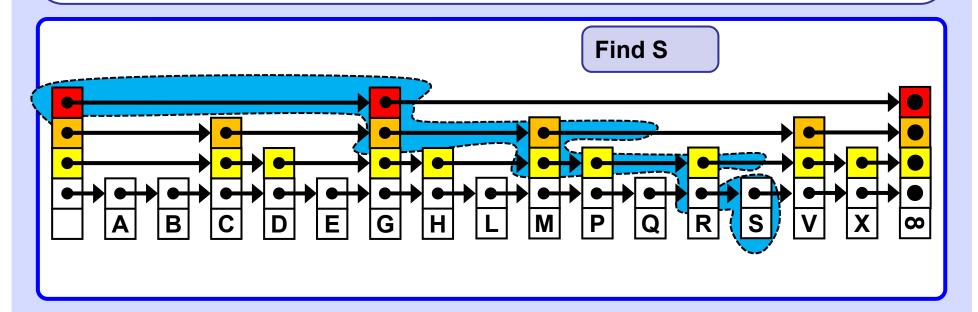
A level is chosen for an element in effect by flipping a coin that has probablility *p* of coming up heads. We keep flipping until we get "tails" or until the maximum number of levels is reached.

```
int randomLevel( List list ) {
   //random() returns a random value in [0..1)
   int newLevel = 1;
   while( random() < list.p ) // no MaxLevel check!
    newLevel++;
   return min( newLevel, list.MaxLevel );// efficiency!
}</pre>
```

### Search

Scan through the top list until the current node either contains the search key or it contains a smaller key and a link to a node with a larger key.

Then, move to the second-from-top list and iterate the procedure, continuing forward and downward until the search key is found or a search mismatch happens at the bottom level.



#### Search

Start with the coarsest grain list and find where in that list the key resides, then drop down to the next less coarse grain list and repeat the search.

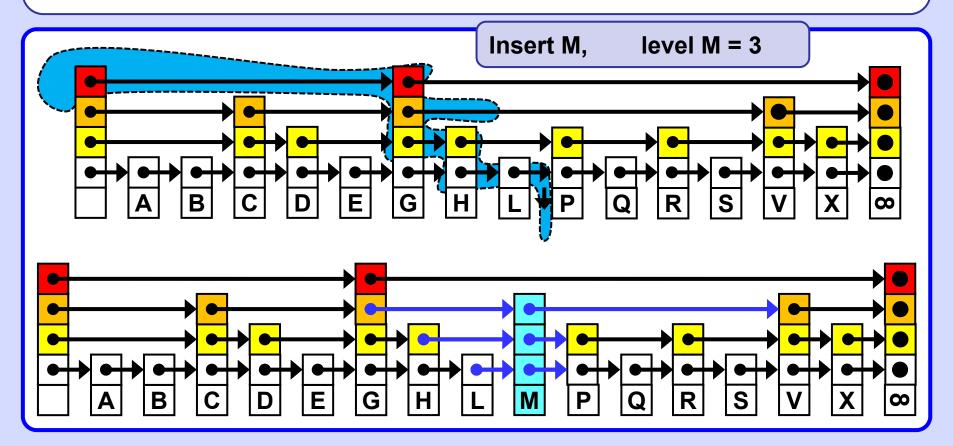
```
Node search( List list, int searchKey ) {
  Node x = list.header:
  // loop invariant: x.key < searchKey, strict ineq!!
  for( int i = list.level; i >= 1; i-- )
     while( x.forward[i].key < searchKey )</pre>
       x = x.forward[i];
  // x.key < searchKey <= x.forward[1].key</pre>
  x = x.forward[1];
  if( x.key == searchKey ) return x;
  else return null; // not found
```

### Insert

**Find** the place for the new element.

Compute its level **k** by flipping the coin.

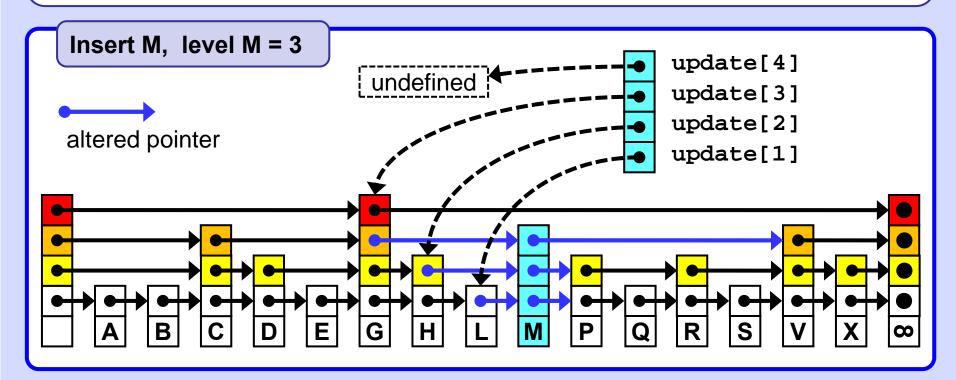
Insert the element into first **k** lists, starting at the bottom list.



The array **update** [] is an auxiliary array supporting Insert / Delete operations.

update[**k**] points to that element in the list whose level **k** pointer points to the inserted (or deleted) element, ( = predecessor in the **k**-th level).

Note that in many cases, when the level of the inserted/deleted element is 1, only update[1] will be used.



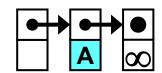
Insert A, S, E, R, C, H, I, N, G.

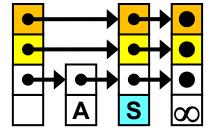
The nodes, in the order of insertion, (A,S,E,R,C,H,I,N,G) were assigned levels

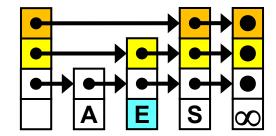
1,3,2,1,1,3,1,3,2.

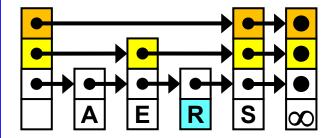
[Sedgewick]

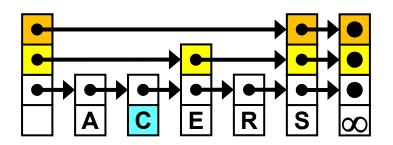


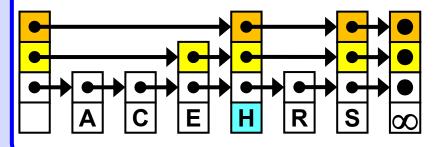


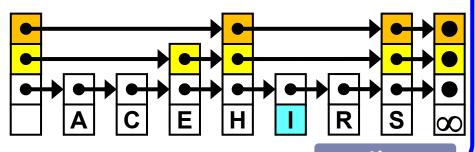








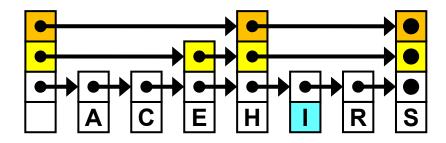


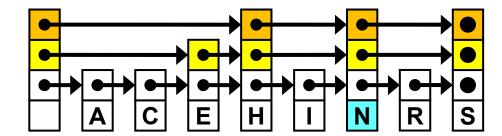


continue...

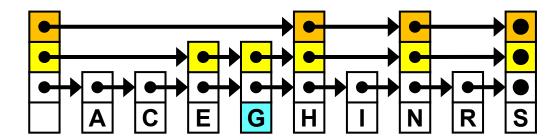
#### .. continued

Insert A, S, E, R, C, H, I, N, G.

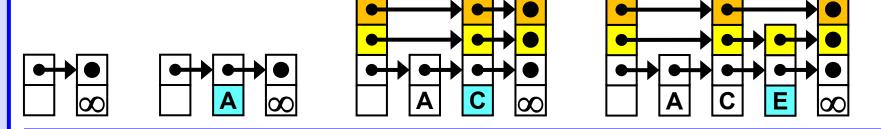


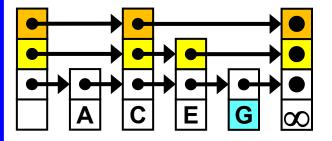


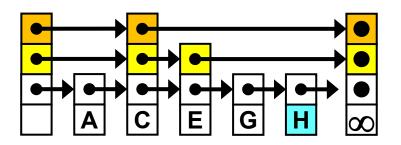
The nodes, in the order of insertion, were assigned levels 1,3,2,1,1,3,1,3,2.
(A,S,E,R,C,H,I,N,G)

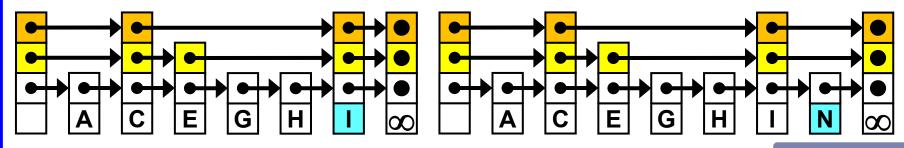


Insert A, C, E, G, H, I, N, R, S. The nodes (A,C,E,G,H,I,N,R,S) (Same values, different order) were assigned levels 1,3,2,1,1,3,1,3,2.

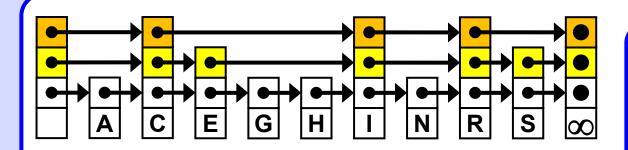








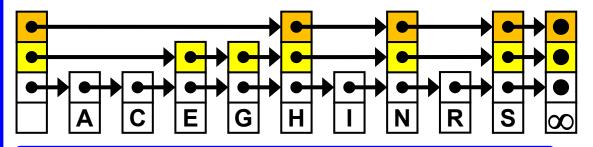
etc...



The nodes were inserted in sorted order.

The nodes, in the order of insertion, were assigned levels 1,3,2,1,1,3,1,3,2.
(A,C,E,G,H,I,N,R,S)

The result of the previous example



The nodes were inserted in random order.

The nodes, in the order of insertion, were assigned levels 1,3,2,1,1,3,1,3,2.
(A,S,E,R,C,H,I,N,G)

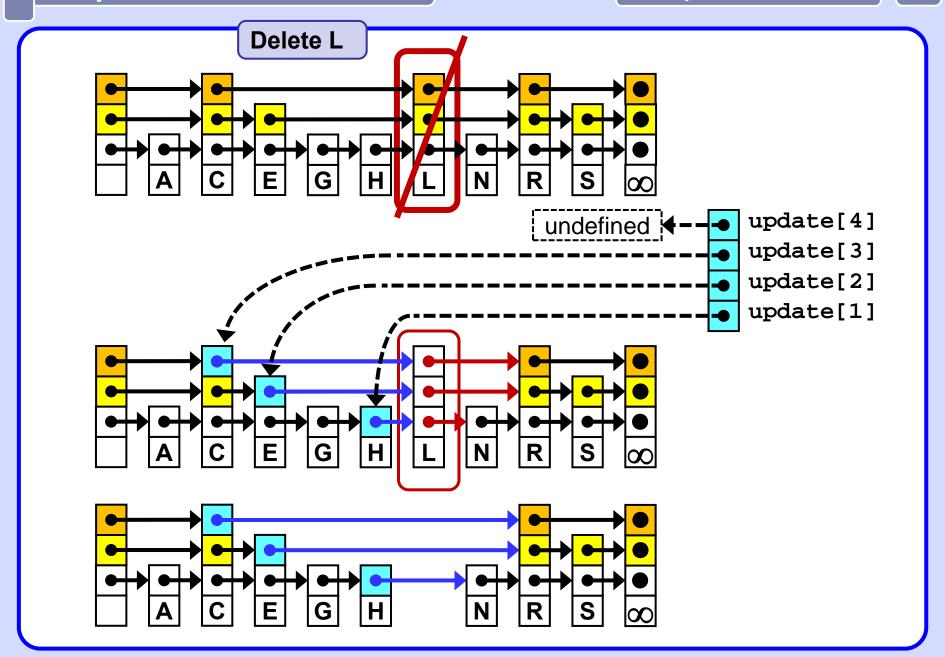
The shapes of the lists are different, the probabilistic properties are the same.

```
// update[k] .. predecessor at level k
void insert(List list, int searchKey, Data newValue){
 Node x = list.header:
 for( int i = list.level; i >= 1; i-- ){
   //invariant: x.key < searchKey <= x.forward[i].key</pre>
   while( x.forward[i].key < searchKey )</pre>
      x = x.forward[i];
   update[i] = x;
 if( x.key == searchKey )
   x.value = newValue; // associative structure
 else {      // key not found, do insertion:
```

continue...

```
.. continued
```

```
... else { // key not found, do insertion here:
 int newLevel = randomLevel( list );
 /* If newLevel is greater than the current level
 of the list, knock newLevel down so that it is only
 one level more than the current level of the list.
 In other words, increase the level of the list
 by at most 1 in each insert operation. */
 if( newLevel > list.level ) {
   if( list.level < list.MaxLevel ) list.level++;</pre>
   newLevel = list.level;
   update[newLevel] = list.header; // sentinel
 // finally, physical insertion:
 Node x = makeNode( newLevel, searchKey, newValue );
 for( int i = 1; i <= newLevel; i++ ) {</pre>
   x.forward[i] = update[i].forward[i];
   update[i].forward[i] = x; }
}} // of insert
```



# **Skip list - Delete**

Deleting in a skip list is like deleting the same value independently from each list in which forward pointers of the deleted element are involved.

The algorithm registers the element's predecessor in the list, makes the predecessor point to the element that the deleted element points to, and finally deletes the element. It is a regular list delete operation.

```
// update is an array of pointers to the
   // predecessors of the element to be deleted
void delete(List list, int searchKey) {
   Node x = list.header;
   for (int i = list.level; i >= 1; i--) {
      while (x.forward[i].key < searchKey)
      x = x.forward[i];
   update[i] = x;
   }
   x = x.forward[1];
   if (x.key == searchkey) { // go delete ...</pre>
```

continue...

(\*\*) If the element to be deleted is a level **k** node, break out of the loop when level (**k**+1) is reached. Since the code does not store the level of an element, we determine that we have exhausted the levels of an element when a predecessor element points past it, rather than to it.

#### .. continued

```
for (int i = 1; i <= list.level; i++) {</pre>
     if (update[i].forward[i] != x) break; //(**)
    update[i].forward[i] = x.forward[i];
  destroy remove(x);
  /* if deleting the element causes some of the
  highest level list to become empty, decrease the
  list level until a non-empty list is encountered.*/
  while ((list.level > 1) &&
     (list.header.forward[list.level] == list.header))
        list.level--;
}} // deleted
```

## **Choosing p**

One might think that p should be chosen to be 0.5.

If p is chosen to be 0.5, then roughly half our elements will be level 1 nodes,

0.25 will be level 2 nodes, 0.125 will be level 3 nodes, and so on.

This will give us

- -- on average log(N) search time and
- -- on average 2 pointers per node.

**Skip list - Properties** 

However, empirical tests show that choosing p to be 0.25 results in

- -- roughly the same search time
- -- but only an average of 1.33 pointers per node,
- -- somewhat more variability in the search times.

There is a greater chance of a search taking longer than expected, but the decrease in storage overhead seems to be worth it sometimes.

## Notes on size and compexity

The average number of links in a randomized skip list with parameter p is  $\mathbf{N} \cdot \mathbf{1}/(\mathbf{1} - \mathbf{p})$ 

The average number of key comparisons in **search** and **insert** in a randomized skip list with parameter p is on average

$$-\log_p(N) / 2p = \log(N) * (-1) * (2p * \log(p))^{-1} = \log(N) / (2p * \log(1/p))$$

## Experimental time comparisons:

	Search		Insert		Delete	
Skip list	0.051	(1.0)	0.065	(1.0)	0.059	(1.0)
AVL tree	0.046	(0.91)	0.100	(1.55)	0.085	(1.46)
2-3 tree	0.054	(1.05)	0.210	(3.2)	0. 21	(3.65)
Splay tree	0.490	(9.6)	0.510	(7.8)	0.53	(9.0)

Times in ms on some antiquated HW [Pugh, 1990]

## **Notes on compexity**

The probabilistic analysis of skip lists is rather advanced. However, it can be shown that the expected times of search, insert, delete are all

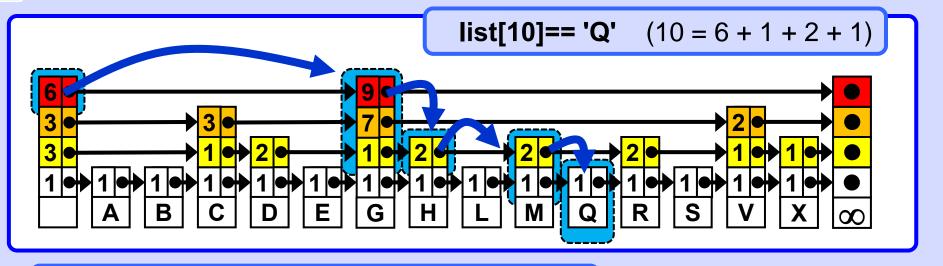
O(lg n).

The choice of p determines the variability of these search times.

Intuitively, decreasing p will increase the variability since it will decrease the number of higher-level elements (i.e., the number of "skip" nodes in the list).

The Pugh paper contains a number of graphs that show the probability of a search taking significantly longer than expected for given values of p. For example, if p is 0.5 and there are more than 256 elements in the list, the chances of a search taking 3 times longer than expected are less than 1 in a million. If p is decreased to 0.25, the chances rise to about 1 in a thousand.

# **Skip list - Index access**



# Array-like property -- random element access

Supplement each forward pointer with its "length" = 1 + number of the list elements it skips.

A k-th list element can be acessed in expected O(log n) time.

Search, Insert, Delete are analogous to the "plain" variant. The length of the affected pointers has to be updated after each Insert or Delete. Asymptotic complexity remains the same in all cases -- O(log n).

# **Skip list - References**





- Robert Sedgewick: Algorithms in C++, Parts 1–4: Fundamentals, Data Structure, Sorting, Searching, Third Edition, Addison Wesley Professional, 1998
- William Pugh: *Skip lists: A probabilistic alternative to balanced trees.* Communications of the ACM, 33(6):668–676, 1990.
- William Pugh: A Skip List Cookbook [http://cglab.ca/~morin/teaching/5408/refs/p90b.pdf]
- Bradley T. Vander Zanden: [http://web.eecs.utk.edu/~huangj/CS302S04/notes/skip-lists.html]

Also: java.util.concurrent.ConcurrentSkipListSet<E>